


ST HELENS PHARMACEUTICAL

NEEDS ASSESSMENT

2022-2025







Final version issued - March 2023

PNA Working Group Members

- Shaun Alexander: Advanced Public Health Practitioner, St Helens Borough Council
- Rachel Brown: Public Health Intelligence, Evidence and Performance Manager, St Helens Borough Council
- Melissa Halligan: Public Health Officer, St Helens Borough Council
- Joseph Oxley: Performance, Strategy and Data Analyst, St Helens Borough Council
- Barry Akehurst: Programmes and Commissioning Manager, St Helens Borough Council
- Diane Bolton-Maggs: Public Health Consultant, St Helens Borough Council
- Ruth du Plessis: Director of Public Health, St Helens Borough Council

Acknowledgements

We would like to thank those involved in advising and supporting the production of this report including:

- Jackie Jasper: Primary Care Manager, NHS England
- Nicola Cartwright: Head of Medicines Management, NHS Cheshire and Merseyside, St Helens Place
- Helen Murphy/Louise Gately: Chief Officers, Halton, St Helens and Knowsley LPC
- John Highton: JSNA Lead, Wirral MBC
- NHS England colleagues supporting the regional steering group
- Public Health colleagues from Cheshire for providing details of their templates and design
- Public Health colleagues from across Merseyside for support from the subregional Pharmaceutical Needs Assessment Working Group
- **Pharmacies** for completing the pharmacy survey
- The public of St Helens for taking the time to give their views in the patient survey

Table of Contents

1.	Foreword	12
2.	Executive Summary	13
	2.1.Background	13
	2.2. Surveys undertaken to date	14
	2.3. Demographic / Future needs	
	2.4. Conclusions	15
3.	Introduction and purpose	17
4.	Scope and methodology	23
	4.1.Scope of the PNA	23
	4.2. Approach and data analysis	23
	4.3. Assessment review process	
	4.4. Consolidation applications	25
	4.5. How to use the Pharmaceutical Needs Assessment	25
5.	General population and health profile of St Helens	26
	5.1. Location	26
	5.2. Population structure	27
	5.3. Deprivation	
	5.4. Life expectancy	
	5.5. Healthy life expectancy	
	5.6. All age all-cause mortality trends	
	5.7. Major causes of ill health and mortality in St Helens	
6.	5.8. Specific causes of death in St Helens Overview of pharmacy services – provision in St Helens	
0.	·	
7.	6.1. National Pharmaceutical Services Contract	
1.	Overview of current providers of Pharmaceutical Service	
	7.1. Continuity pharmacy contractors	
	7.3. Local Pharmaceutical Services (LPS)	
	7.4. Acute Hospital Pharmacy Services	
	7.5. Mental health pharmacy services	
	7.6. GP out of hours services and Urgent Care Centres	
	7.7. Bordering services / Neighbouring providers	55
8.	Pharmacy premises and workforce	55
	8.1. Pharmacy locations and level of provision	55
	8.2. Pharmacy opening hours, including out-of-hours and 100-hour pharmacies.	
	8.3. Accessibility of pharmacy	
	8.4. Access for people with a disability and/or mobility problem	
	8.5. Access for clients whose first language is not English	
	8.6. Pharmacy consulting rooms	
	8.7. Prescription records	
	8.9. Prescription collection and delivery services	
	8.10.Patient and public satisfaction with pharmacy services	
	1 1	_

		1.Access to and provision of community pharmacy services in local aut	
		rdering St Helens	
9.	Loca	al priorities	67
	9.1.	St Helens Borough Council	67
	9.2.	St Helens Cares – St Helens People's Plan 2021-2026	
	9.3.	St Helens Place Based Partnership priorities 2021-2025	
10.	Pha	rmacy services that support local priorities	68
	10.1.	Tobacco control	68
	10.2.	Sexual health	70
	10.3.	Substance misuse	
	10.4.	Alcohol	
	10.5.	Services that (positively) impact on long term conditions and hospital a	
	10.6.	On-demand availability Palliative care	
	10.7.	Antimicrobial resistance (AMR)	
	10.8.	Minor eye conditions	
11.		health areas not currently provided	
	11.1.	Early detection and effective management of long term conditions	104
	11.2.	Early detection of long term conditions (cancers)	
	11.3.	Mental health	107
	11.4.	Specific services for older people	
	11.5.	Dementia	
	11.6.	Obesity	
12.	Futu	ıre needs	117
13.	Con	clusions	119
14.	App	endix 1: Policy context	122
15.	App	endix 2: Community pharmacy addresses and opening hours	127
16.	App	endix 3: Community pharmacy public questionnaire	130
	16.1.	Findings from the public consultation	130
	16.2.	Pharmacy services	
17.	App	endix 4: Pharmacy premises and services questionnaire	136
18.	App	endix 5: Formal consultation	139
19.	App	endix 6: References	145

Table of	Figures	
Figure 1.	PNĀ development process	.24
Figure 2.	Location of St Helens	.26
Figure 3.	St Helens population pyramid: population projections (2020 – 2043)	.27
Figure 4.	Percentage of 0-15 year olds in St Helens by ward (mid-2020)	.28
Figure 5.	Percentage of 75+ year olds in St Helens by ward (mid-2020)	.28
Figure 6.	Map of IMD 2019	.30
Figure 7.	Percentage of St Helens population by IMD decile of residency	.31
Figure 8. residency	Percentage of St Helens population by IMD barriers to housing and services decile of	. 32
Figure 9.	Map of Income Deprivation Affecting Children Index (IDACI)	. 33
Figure 10.	Map of Income Deprivation Affecting Older People Index (IDAOPI)	
Figure 11.	Male life expectancy at birth trend in St Helens and England, 2009-11 to 2018-20	
Figure 12.	Female life expectancy at birth trend in St Helens and England, 2009-11 to 2018-20	
Figure 13. 2018-20	Life expectancy and healthy life expectancy for St Helens and Merseyside authorities,	
Figure 14.	All age all-cause long term mortality rate, males and females, 2013-2020	
Figure 15.	Trend of directly age-standardised rate of male mortality in St Helens by underlying	. 38
		. 30
Figure 16.	Trend of directly age-standardised rate of female mortality in St Helens by underlying	20
	ath (all ages), 2013 - 2020	
Figure 17.	Main causes of death in St Helens during 2019	
Figure 18.	Main causes of death under the age of 75 in St Helens during 2019	
Figure 19.	Trend of infant mortality (crude rate per 1,000 births)	.41
Figure 20.	Trend of directly age-standardised rate of premature mortality from cardiovascular	40
	St Helens (all persons under 75 years, 2001/03 – 2017/19)	
Figure 21.	Trend of directly age-standardised rate of premature mortality from cancer in St Helens	
-	under 75 years, 2001/03 – 2017/19)	
Figure 22.	Trend of directly age-standardised rate of premature mortality from respiratory disease	
,	all persons under 75 years, 2001/03 – 2017/19)	
Figure 23.	Location of GPs, pharmacies, hospitals and walk-in centre	
Figure 24.	Location of pharmacies against population density	
Figure 25.	Location of pharmacies against deprivation	
Figure 26.	Pharmacy opening times and population density	
Figure 27.	Areas within a 9-minute walk to nearest pharmacy in St Helens	.59
Figure 28.	Areas within a 30 minute journey to nearest pharmacy using public transport on a	
•	orning	.60
Figure 29.	Areas within a 30 minute journey to nearest pharmacy using public transport on a	
	orning	
Figure 30.	Prescribing rate per 1,000 population, 2020/21	
Figure 31.	Out of area pharmacy locations within a 5km boundary of St Helens	
Figure 32.	Smoking rates by local authority, 2019/20	
Figure 33.	Pharmacy and other smoking cessation provision against smoking prevalence levels	
Figure 34.	Under 18 conception rate 2020 (crude rate per 1,000 females aged 15-17)	
Figure 35.	Trend of under 18 conception rate 2010-2020 (crude rate per 1,000 females aged 15-1	,
Figure 36.	Trend of rate of under 16 conceptions; annual rate per 1,000 females aged 13-15	.72
Figure 37.	Trend of total abortion rates 2012-2020 (crude rate per 1,000)	.72
Figure 38.	Trend of under 25s abortion after birth, 2014-2020 (percentage %)	
Figure 39.	Trend of new STI diagnoses (excluding chlamydia aged <25), crude rate per 100,000	
•)	.74
Figure 40.	Trend of chlamydia detection rates for young people aged 15-24, 2012-2020 (crude rate	
per 100.000)	.74

Figure 41.	Trend of gonorrhoea diagnostic rate 2012-2020 (crude rate per 100,000)	75
Figure 42.	Rate of first episode genital herpes diagnosis per 100,000 population, 2015-2020	75
Figure 43.	Trend of syphilis diagnostic rate 2012-2020 (crude rate per 100,000)	76
Figure 44.	Rate of first episode genital warts diagnosis per 100,000 population, 2015-2020	76
Figure 45.	CASH clinics against teenage conception rates by ward, 2016-2018	79
Figure 46.	Locations with EHC provision against number of female residents aged 15-44	80
Figure 47.	Number of EHC consultations in 2021/22 by pharmacy against population density of	
females age	d 15-44	81
Figure 48.	Location of Needle and Syringe Programme (NSP) pharmacies in St Helens	84
Figure 49.	Location of supervised consumption pharmacies within St Helens	85
Figure 50.	Alcohol-specific hospital admissions by year – males	86
Figure 51.	Alcohol-specific hospital admissions by year – females	87
Figure 52.	Deaths from chronic liver disease (all age) – male	87
Figure 53.	Deaths from chronic liver disease (all ages) – female	88
Figure 54.	Elective hospital admissions by ward, 2020/21, crude rate per 100,000	89
Figure 55.	Emergency hospital admissions by ward, 2021/22, crude rate per 100,000	90
Figure 56.	Location of pharmacies providing New Medicines Service	91
Figure 57.	Number of consultations by condition (medication dispensed) 2020/21	92
Figure 58.	Trend of population vaccination coverage, aged 65+	94
Figure 59.	Location of flu vaccine commissioned pharmacies and GPs, 2021/22	95
Figure 60.	Place of death, amongst 75-84 and 85+ year olds, 2020	97
Figure 61.	Location of palliative care pharmacies and deprivation quintile	
Figure 62.	All C. difficile rates by CCG – 2020/21	
Figure 63.	All E. coli bacteremia rates by CCG – 2020/21	100
Figure 64.	All MRSA bacteraemia rates by CCG 2020/21	100
Figure 65.	Antibiotic prescribing (12-month rolling year, December 2021 indirectly standardised r	atio
per STAR-P	'U)	101
Figure 66.	Antibiotic guardians per 100,000 population per calendar year by CCGs, 2020/21	102
Figure 67.	Percentage of GP patients with coronary heart disease, QOF 2020/21, all ages	104
Figure 68.	Percentage of GP patients with established hypertension, QOF 2020/21	105
Figure 69.	Percentage of GP patients with schizophrenia, bipolar affective disorder and other	
psychoses,	QOF 2020/21, all ages	
Figure 70.	Percentage of GP patients 18+ with depression, QOF 2020/21	
Figure 71.	People aged 65 and over with a limiting long term illness	
Figure 72.	Disability-free life expectancy (DFLE) at age 65, 2018-2020	111
Figure 73.	Emergency admissions due to falls (directly standardised rate per 100,000 population	
aged 65+)		112
Figure 74.	Excess Winter Deaths Index by St Helens wards 2010/11 – 2015/16	113
Figure 75.	Population projections for St Helens by age group, for 2022, 2032 and 2042	117
Figure 76.	Pharmacy White Paper – Summary	
Figure 77.	Percentage of survey respondents by age band	131
Figure 78.	'Which services do you think should be available locally through pharmacies' 118	
respondents)	133

Glossary

AAACMR	All Age All-Cause Mortality Rate
AMR	Antimicrobial Resistance
APS	Annual Population Survey
AUR	Appliance Use Review
BI	Brief Intervention
BME Black and Minority Ethnicities	
CASH	Contraception and Sexual Health
CATC	Care at the Chemist
CCG	Clinical Commissioning Group
CEV	Clinically Extremely Vulnerable
CHD	Coronary Heart Disease
CI	Confidence Interval
COPD	Chronic Obstructive Pulmonary Disease
CPPQ	Community Pharmacy Patient Questionnaire
CVD	Cardiovascular Disease
DDA	Disability Discrimination Act
DFLE	Disability-Free Life Expectancy
DSR	Directly Standardised Rate
EHC	Emergency Hormonal Contraception
EoLC	End of Life Care
EPS Electronic Prescription Service ERD Electronic Repeat Dispensing	
EWMI	Excess Winter Mortality Index
Formulary	For the purposes of this report, a ' formulary ' is a list of medicines which have been approved for use
GP	General Practice / General Practitioner
GPhC	General Pharmaceutical Council
GUM	Genitourinary Medicine
HIV	Human Immunodeficiency Virus
HLE Healthy Life Expectancy	
HLP Healthy Living Pharmacy	
HWB	Health and Wellbeing Board
IDACI	Income Deprivation Affecting Children Index
IDAOPI Income Deprivation Affecting Older People Index	
IMD Index of Multiple Deprivation	
IPEDs	Image and Performance Enhancing Drugs
JSNA	Joint Strategic Needs Assessment

LAPHT	Local Authority Public Health Team
LARCs	Long Acting Reversible Contraceptives
LE	Life Expectancy
LES	Local Enhanced Service
LGBT	Lesbian Gay Bisexual Transgender
LLAMS	Later Life and Memory Services
LLTI	Limiting Long Term Illness
LMC	Local Medical Committee
LPC	Local Pharmaceutical Committee
LPS	Local Pharmaceutical Services
LSOA	Lower Super Output Area - is a geographic hierarchy designed to support collection, analysis and reporting of small area statistics in England, they have an average population of 1,500
LTC	Long Term Condition
MAR	Medicine Administration Record
MDS	Monitored Dose System
MEC	Minor Eye Conditions
MHCLG	Ministry of Housing Communities and Local Government
MSOA	Middle Super Output Area – is a geographic hierarchy designed to support collection, analysis and reporting of small area statistics, they have an average population of 7,200.
MTM	Medication Therapy Management
MUR	Medicines Use Review
NHS	National Health Service
NHS BSA	NHS Business Services Authority
NHSE/I	NHS England / Innovation
NICE	The National Institute for Health and Care Excellence
NMS	New Medicine Service
NPI	Non-Pharmaceutical Interventions
NPPF	National Planning Policy Framework
NRT	Nicotine Replacement Therapy
NSP	Needle and Syringe Programme
NUMSAS	NHS Urgent Medicines Supply Advanced Service
NW	North West
OCUs	Opiate and/or crack Cocaine Users
ONS	Office of National Statistics
OTC	Over the Counter
PCG	Pharmacy Contracts Group
PCT	Primary Care Trust
PDS	Pandemic Delivery Service
PGD	Patient Group Direction
	1

PIP	Personal Independence Payment	
PMR	Patient Medication Records	
PNA	Pharmaceutical Needs Assessment	
PSNC	Pharmaceutical Services Negotiating Committee	
PWID	People Who Inject Drugs	
QOF	Quality and Outcomes Framework	
RCT	Randomised Control Trial	
SAC	Stoma Appliance Customisation	
SCR	Summary Care Records	
SMR	Standardised Mortality Rate	
SUS	Secondary Uses Service	
STI	Sexually Transmitted Infection	
TAZ Teen Advice Zone		
UAM	Unlinked Anonymous Monitoring	
UKHSA	ISA UK Health Security Agency	
WEMWBS Warwick-Edinburgh Mental Wellbeing Scale		
WHO	World Health Organisation	
YPDAAT	Young People's Drug and Alcohol Team	

Version Control

- Version 1 of the PNA was issued for consultation on 1st July 2022.
- Version 2 of the revised PNA was issued for consultation on 14 November 2022.
- Version 3 of the final PNA document issued for approval March 2023.

Summary of changes

Page No.	Summary of changes
10	Version Control Page added.
10 – 13	Executive summary (paragraphs 1 & 2) has been reconciled to remove technical details and the focus of the duty and its statutory requirements as set out in 2008 and updated in 2009.
	Executive summary (paragraph 5 & 6) amended to include updated information on approach to be taken by Health & Wellbeing Boards (HWB). It also notes that the original Clinical Commissioning Group (CCG) organisation has now been replaced (as of 1st July 2022) by the Integrated Care System (ICS) as a place-based organisation.
	Executive summary has been updated to indicate what consultation has been undertaken, including timescales.
	Conclusions have been updated as follows:
	 Tobacco control has been renamed to 'Stop smoking services'. Sexual health has been renamed to 'Emergency Hormonal Contraception'. Drug use has been renamed to 'Needle Syringe Programme (NSP)
	and Supervised Consumption'.
	 Alcohol has been renamed to 'Alcohol consumption'. Vaccinations have been removed as these are commissioned by a national programme.
	 Blood pressure has been removed as this is commissioned by a national programme.
14-22	Introduction and purpose section edited and updated with additional regional/national and 2013 Regulations information, including: necessary services/current provision, gaps in provision, other relevant services, improvements, better access (gaps in provision), other NHS services, how the assessment was carried out and map of provision.
	Impact of COVD-19 pandemic included.
	Further information provided in Appendix 1 of the document to support updated text.
24 – 27	Scope and methodology updated to reflect updated regional approach, data analysis assessment review process, consolidation of applications and how to use the Pharmaceutical Needs Assessment.

Page No.	Summary of changes
44 - 54	Overview of pharmacy services provision in St Helens updated with new information.
34 – 36	Overview of pharmacy services provision in St Helens edited and updated with new, revised and additional local information.
54 - 55	Pharmacy opening times updated, revised addresses added, and details as to what services are offered across St Helens Borough. The workforce updated with new information.
55 – 66	Pharmacy premises and workforce updated with new information.
126 - 128	Conclusions – updated to align with new information received as part of the revision to each section (Sections 10 and 11).
128 – 155	Appendices.
151 – 155	New appendix added – 'Comments from the PNA consultation'. This also shows changes made in the document aligned to the comments received.

1. Foreword

Pharmacies play a vital part in people's lives, providing convenient access to medicines and high-quality advice. It is important that the provision of pharmacy services continues to match the needs of residents in St Helens.

This Pharmaceutical Needs Assessment (PNA) document provides an overview of pharmacy services, assesses if these services are adequate and is used in developing services into the future.

A public consultation was completed in two phases during 2022. I would like to express my thanks to everyone who took the time to take part offering your comments. The comments, where applicable, have been integrated into the final version of the PNA.

I am grateful for the support from the steering group and acknowledge the assistance from our partners in producing this final document.

If any significant changes occur in pharmacy services between now and when the next PNA consultation will be completed (2025), this document will be updated to reflect these changes if they are applicable.

We do note that the PNA is quite a lengthy and technical document, given this we are writing an "easier to read" version of this document which will be available Spring 2023.

We thank you again for your involvement in assisting us to present this final document to you.

Signed



Just 1

Cllr Anthony Burns, Cabinet Member – Wellbeing, Culture and Heritage

2. Executive Summary

2.1. Background

Community pharmacy is considered one of the most accessible healthcare settings. Nationally 99% of the population can get to a pharmacy within 20 minutes by car. 96% of people living in the most deprived areas have access to a pharmacy within walking distance or via public transport. In addition to ease of access and providing medicines, many pharmacies offer a range of additional services.

In April 2008 the White Paper, *Pharmacy in England: Building on Strengths – Delivering the Future*, was published. This sets out the Government's programme for a 21st century pharmaceutical service and identifying ways in which pharmacists and their teams could contribute to improving patient care, through delivering personalised pharmaceutical services in the coming years.

The Health and Social Care Act 2012 further describes the duty of "commissioners", in accordance with Regulations, to arrange for the adequate provision and commissioning of pharmaceutical services for their population.

The NHS (Pharmaceutical Services) Regulations 2005, as amended

In developing their PNA, Regulation [3G] outlines a series of matters that PCTs must have regard to, these are summarised as:

- The Joint Strategic Needs Assessment (JSNA)
- The needs of different patient groups
- The demography of the area
- The benefits from having a reasonable choice in obtaining services
- The different needs of the localities
- The effect of pharmaceutical services provided under arrangements with neighbouring areas
- The effect of dispensing services or other NHS services provided in or outside its area
- Likely future needs

Section 128A of NHS Act 2006, as amended by Health Act 2009 and Health and Social Care Act 2012

Since 1st April 2013, each Health and Wellbeing Board (HWB) in England is statutorily required to publish and keep up to date a Pharmaceutical Needs Assessment for its area. This will include a statement of the needs for pharmaceutical services of the population in its area, referred to as a Pharmaceutical Needs Assessment (PNA). Guidance outlines the steps required to produce relevant, helpful, and legally robust PNAs.

The Pharmaceutical Needs Assessment (PNA) presents a picture of community pharmacies and other providers of pharmaceutical services and how these could be utilised further. Community pharmacies support the health and wellbeing of the population of St Helens in partnership with other NHS and community provision. Services can be directed towards addressing health inequalities and supporting self-care in areas of greatest need. A mapping of service provision and identifying gaps in need are essential to provide both local commissioners and NHS England with the market intelligence they need to take forward appropriate and cost-effective commissioning of services. PNAs are also relevant when deciding if new pharmacies are needed, or if they should move location.

The PNA is a key document used by NHS England local area teams to make decisions on new applications for pharmacies and change of services or relocations by current pharmacies. It is also used by commissioners when reviewing their area. Pharmacy has much more to offer than the safe and effective dispensing of medicines. It is increasingly expanding its provision of additional clinical services, becoming a persuasive force in improving the health and wellbeing of individuals and communities, and reducing health inequalities. These developments are underpinned by the The Pharmacy Quality Scheme (PQS) which forms part of the Community Pharmacy Contractual Framework (CPCF). PQS is designed to support the delivery of the NHS Long Term Plan and reward community pharmacies that deliver quality criteria in three quality dimensions:

- Clinical effectiveness
- Patient safety
- Patient experience

2.2. Surveys undertaken to date

As part of this needs assessment, two surveys were undertaken, one asked St Helens residents about their views on local pharmacies, and the other sent to the pharmacies themselves.

The public survey ran throughout Autumn and Winter 2021 and received 134 responses. Collectively the general response from the public was positive; when asked to comment on their local pharmacies, 58% (n=80) stated that they were very satisfied with the services their local pharmacy provides. 87% of people stated they have previously had no difficulty finding a pharmacy to have medicine dispensed, to get advice or to buy medicines; this suggests the availability and accessibility of pharmacy services is generally satisfactory. In addition, 92% of people stated they were satisfied with the services they received from their pharmacy during the COVID-19 pandemic.

The pharmacy survey ran throughout Summer 2021. It was sent to all pharmacies in the borough and there was an 84% completion rate. The survey focused on the services that are provided to customers, accessibility for customers and facilities that are available. Of the pharmacies that responded, all are within 500m of a bus stop and 89% have customer parking within 50m. 92% have an entrance which is suitable for unaided wheelchair access. In terms of support for people whose first language is not English, 58% of St Helens pharmacies are able to provide support – it is noted that all pharmacies have access to a 'language line' and almost all pharmacies (97%) have a confidential closed consultation room available. See appendices 4 and 5 which provide the results of the public and pharmacy surveys in more detail.

2.3. Demographic / Future needs

According to ONS population statistics, the population of St Helens is predicted to both age and increase over the next 20 years; however, it is not expected to change significantly over the timeframe of this PNA. In terms of housing developments, the St Helens Borough Local Plan 2020 – 2035¹ outlines a trajectory of 1,828 new dwellings to be built in the borough between 2021-22 and 2024-25. These potential future developments in the borough will be mostly on previously developed land that is already well served by community pharmacies. Therefore, it is not anticipated that future developments in the short term will require additional pharmaceutical provision.

There are a range of general services offered from community pharmacists, these are broken down into:

- Essential services: these include dispensing, prescriptions, repeat dispensing;
- Advanced services: these include community pharmacist consultation services and appliance use review (AUR); and
- Enhanced services: these include anti-viral stock holding.

2.4. Conclusions

As part of the production of the PNA document, a review of community pharmacy services was undertaken in relation to population needs, services offered and local/national requirement(s).

This allowed a series of conclusions to be made with recommendations as required for each of the services. The below table indicates what these services are and what conclusions have been made from the completion of this review.

Criteria	Conclusion
Stop smoking services	Stop smoking services are adequate and can be accessed via community pharmacy and specialist smoking cessation services across the borough.
Emergency Hormonal Contraception (EHC)	EHC is accessible throughout the borough, however there is still a need to promote good sexual health advice and EHC as part of the management of unwanted teenage pregnancies. It is considered that this service provision is adequate.
Needle Syringe Programme (NSP) and Supervised Consumption	 NSP – Currently there is an adequate number and distribution of services providing NSP based on local need. Supervised Consumption – There is an adequate provision of this service in St Helens based on our knowledge of the local need, which can be accessed via community pharmacy and specialist services across the borough.
Alcohol consumption	We will continue to work with pharmacies and review the evidence and feasibility of establishing support in pharmacies to reduce alcohol consumption.
Services that (positively) impact on long term conditions and hospital admissions.	 Care at the Chemist – 95% of patient facing pharmacists provide a minor ailment scheme. Monitored Dosage System (MDS) – All of the pharmacies who responded to the survey stated that they provide MDS, 41 free of charge and four with a charge applied. NHS Discharge Medicines Service (DMS) is an essential service provided by all pharmacists. Access to flu vaccinations (nationally commissioned service) is adequate – it is noted that it is not the responsibility of the Local Authority (St Helens) to commission flu vaccinations, it is up to the individual pharmacists. As part of the development of pharmacy contracts, we will continue to encourage that all pharmacists offer flu vaccinations.

Criteria	Conclusion
	There is a good provision of service which positively impacts on long term conditions from pharmacists across the borough.
On-demand availability of palliative care	There is generally adequate provision of palliative care services throughout the borough at pharmacies or specialist services.
Antimicrobial Resistance (AMR)	Pharmacies have a role in increasing public awareness of AMR and providing information on how the public can help reduce antibiotic use.
Minor Eye Condition(s) Service	It is considered that this service is adequate.
Early long-term detection of cancers	Public health campaigns will support the early detection of cancers.
Mental health	Public health campaigns will support improved mental health for eligible groups.
Services for older people.	 Flu vaccinations for people who are 'at risk' will be dispensed aligned to the 'national flu letter'. There are opportunities to work with community pharmacies on assessing the risk of osteoporosis in women. This has/is part of the St Helens 'Falls Strategy', support of which should be continued as part of the development of pharmacy services into the future.
Obesity	Currently there are no plans to commission weight management services from pharmacies due to the lack of evidence for effectiveness.
Dementia	Further research needs to be undertaken to ascertain the effectiveness of dementia screening. Community pharmacists can take an active role in dementia by encouraging 'Dementia Friends' and by signing up to the Dementia Friendly Community Group.
Key health areas not currently provided	The efficacy of offering additional health checks (such as assessing for type 2 diabetes) should be investigated (as a commissioned service). The effectiveness and costs of these checks should be investigated as part of the development of pharmacy contracts into the future. We will continue to work with pharmacies and review the evidence and feasibility of establishing support in pharmacies to reduce alcohol consumption.

3. Introduction and purpose

The effective commissioning of accessible primary care services is central to improving quality and implementing the vision for health and healthcare. Community pharmacy is one of the most accessible healthcare settings. Nationally, 99% of the population can get to a pharmacy within 20 minutes by car. 96% of people living in the most deprived areas have access to a pharmacy either through walking or via public transport.

The Pharmaceutical Needs Assessment (PNA) presents a picture of community pharmacies and other providers of pharmaceutical services, reviewing services currently provided and how these could be utilised further. Community pharmacies support the health and wellbeing of the population of St Helens in partnership with other community services and GP practices. Services can be directed towards addressing health inequalities and supporting self-care in areas of greatest need. Mapping of service provision and identifying gaps in demand are essential to provide commissioners with the intelligence they need to take forward appropriate and cost-effective commissioning of services.

The Health Act 2009 outlined the process of market entry onto a "Pharmaceutical List" by means of Pharmaceutical Needs Assessments and provided information to Primary Care Trusts for their production. It amended the National Health Service Act 2006 to include provisions for regulations to set out the minimum standards for PNAs. The regulations came into force on 24th May 2010 and:

- required Primary Care Trusts (PCTs) to develop and publish PNAs; and
- required them to use PNAs as the basis for determining market entry to NHS pharmaceutical services provision.

Following the abolition of PCTs, this statutory responsibility passed to Health and Wellbeing Boards (HWB) by virtue of the National Health Service (Pharmaceutical and Local Pharmaceutical Services) Regulations 2013, which came into force on 1st April 2013. These regulations also outline the process that NHS England (NHSE) must comply with in dealing with applications for new pharmacies or changes to existing pharmacies.

The Health and Social Care Act 2012 further describes the duty of "commissioners", in accordance with regulations, to arrange for the adequate provision and commissioning of pharmaceutical services for their population.

The PNA is thus a key tool, for NHS England and local commissioners, to support the decision making process for pharmacy applications and to ensure that commissioning intentions for services that could be delivered via community pharmacies, in addition to other providers, are incorporated into local planning cycles. Local commissioning priorities need to be driven by the Joint Strategic Needs Assessment (JSNA) of which the PNA is a key component.

On 1st July 2022, NHS St Helens CCG ceased to exist and was replaced by an Integrated Care System (ICS) place-based organisation, known as NHS Cheshire and Merseyside. The commissioning of community pharmacy services currently undertaken by NHS England will transfer to the ICS.

3.1. Regulatory Statements

The National Health Service (NHS) Pharmaceutical and local Pharmaceutical Services Regulations (2013) set out the legislative basis for developing and updating PNAs and can be found at: http://www.dh.gov.uk/health/2013/02/pharmaceutical-services-regulations/

Schedule one of these regulations sets out the minimum information to be contained in the Pharmaceutical Needs Assessment. Detailed below are the six statements included in schedule one and the necessity for a local PNA map of service providers.

3.1.1. Statement one: Necessary services: current provision

Provide a statement of the pharmaceutical services that the Health and Wellbeing Board (HWB) has identified as services that are provided:

- a) in the area of the HWB and which are necessary to meet the need for pharmaceutical services in its area; and
- b) outside the area of the HWB but which nevertheless contribute towards meeting the need for pharmaceutical services in its area (if the HWB has identified such services).

Community pharmacy services for St Helens are provided across a range of geographical locations, with good accessibility and sufficient provision throughout the borough. St Helens has 45 community pharmacies, who provide a comprehensive service with a full range of essential services and some advanced services. This equates to approximately one pharmacy for every 4000 St Helens patients (England average is 5,172 patients per pharmacy). Thus, the population is well served by pharmacy services.

St Helens residents can also access pharmacy services in the neighbouring boroughs of Warrington, Wigan, Knowsley, Liverpool and West Lancs. Services are considered sufficient for the population's needs.

3.1.2. Statement two: Necessary services: gaps in provision

Provide a statement of the pharmaceutical services that the HWB has identified (if it has) as services that are not provided in the area of the HWB but which the HWB is satisfied:

- a) need to be provided (whether or not they are located in the area of the HWB) in order to meet a current need for pharmaceutical services, or pharmaceutical services of a specified type, in its area; and
- b) will, in specified future circumstances, need to be provided (whether or not they are located in the area of the HWB) in order to meet a future need for pharmaceutical services, or pharmaceutical services of a specified type, in its area.

No gaps in the provision of essential pharmaceutical services have been identified in this PNA. There are on-going housing developments planned over the lifetime of this PNA. It is anticipated that capacity within existing services should be able to support the pharmaceutical needs of future populations overall, however there will be a need for regular review to ensure provision remains adequate in light of development.

i Note this calculation includes the 4 distance selling pharmacies so comparison can be made with the England value. This is because it has not been possible to sift out the distance selling pharmacies from the overall England list.

-

Some geographical differences in provision have been highlighted through this PNA. Inkeeping with the national picture, services are predominantly situated in more densely populated areas of the borough. Thus, less densely populated areas of St Helens have fewer pharmacies per head of population.

Despite the overall geographical differences, and those for availability of extended hour pharmacy provision, the need for 'emergency prescriptions' will almost always be centred on patients using 'out of hours services.' St Helens is currently covered by GP Out of Hours (via NHS 111) and one Urgent Treatment Centre. Pharmacy provision is available on-site or close to these sites with a range of extended hours or 100-hour contract pharmacies available to access.

Added to this, there is the extension of GP opening hours and 7-day week services. Access to community pharmacy provision needs to be assessed in line with these developments. We will continue to work with our existing contractors to ensure that this provision continues to match the needs of our population and that inequalities in provision and activity which arise are addressed.

3.1.3. Statement three: Other relevant services: current provision

Provide a statement of the pharmaceutical services that the HWB has identified (if it has) as services that are provided:

- a) in the area of the HWB and which, although they are not necessary to meet the need for pharmaceutical services in its area, nevertheless have secured improvements, or better access to pharmaceutical services in its area;
- b) outside the area of the HWB and which, although they do not contribute towards meeting the need for pharmaceutical services in its area, nevertheless have secured improvements, or better access, to pharmaceutical services in its area; and
- c) in or outside the area of the HWB and, whilst not being services of the types described in sub-paragraph (A) or (B), or paragraph one, of the 2013 regulations, they nevertheless affect the assessment by the HWB of the need for pharmaceutical services in its area.

St Helens has geographical borders with a number of other local authorities in Cheshire and Merseyside, Greater Manchester and Lancashire. Members of the St Helens population will cross these borders for leisure and work purposes, and to access pharmacy services if it is more convenient for them and not due to there being a lack of services in St Helens.

The NHS England & NHS Improvement (NHSE&I) out of hours' bank holiday rota looks at services across boundaries to ensure geographical coverage.

In additional to essential services, there is adequate access to the full range of advanced services and locally commissioned public health and ICS services to meet local needs.

3.1.4. Statement four: Improvements and better access: gaps in provision

We are to provide a statement of the pharmaceutical services that the HWB has identified (if it has) as services that are not provided in the area of the HWB but which the HWB is satisfied:

a) would, if they were provided (whether or not they were located in the area of the HWB), secure improvements, or better access to pharmaceutical services, or pharmaceutical services of a specific type, in its area; and

b) would, if in specified future circumstances they were provided (whether or not they were located in the area of the HWB), secure future improvements, or better access, to pharmaceutical services, or pharmaceutical services or a specified type, in its area.

There is a need to be mindful that community pharmacy services should strive to support the changes that face the NHS, as commissioning intentions change or evolve, and they should aspire to reduce the pressures on other patient facing services such as GPs and Accident & Emergency. However, in the current financial climate there is limited capacity to deliver additional services within static or reducing budgets. There should also be recognition and understanding of the context related to a number of national, regional and local strategies and policies from which opportunities may arise in their delivery, such as next steps on the NHS Five Year Forward View and the Health and Wellbeing Strategy that seek to transform how health and wellbeing services are delivered and designed in St Helens, putting residents at the heart of services.

The skills and expertise of community pharmacists could be further utilised in the provision of locally commissioned services aimed at improving population health. Assessment of future plans for housing development within St Helens has highlighted potential growth across the borough. It is envisaged that capacity within existing services overall will be able to absorb the increased demand anticipated over the lifespan of this PNA, however regular review will be needed to ensure equitable distribution of provision in light of population growth.

Based on the information available at the time of developing this PNA, no gaps have been identified in essential, advanced, enhanced or locally commissioned services that if provided either now or in the future would secure improvements, or better access, to pharmaceutical services.

3.1.5. Statement five: Other NHS services

Provide a statement of any NHS services provided or arranged by the St Helens HWB, NHS England, Cheshire & Merseyside ICB, any NHS trusts or any NHS foundation trust to which the HWB has had regard in its assessment, which affect:

- a) the need for pharmaceutical services, or pharmaceutical services of a specified type, in its area; or
- b) whether further provision of pharmaceutical services in its area would secure improvements, or better access to pharmaceutical services, or pharmaceutical services of a specific type in its area.

Based on the information available at the time of developing this PNA, no gaps in respect of securing improvements, or better access, to other NHS services either now or in specified future circumstances have been identified.

3.1.6. Statement six: How the assessment was carried out

Provide an explanation of how the assessment has been carried out, in particular:

- a) how it has determined what the localities are in its area;
- b) how it has taken into account (where applicable):
 - the different needs of different localities in its area, and
 - the different needs of people in its area who share a protected characteristic; and
- c) a report on the consultation that it has undertaken.

St Helens has geographical borders with a number of other local authorities in Cheshire and Merseyside, Greater Manchester and Lancashire. As part of NHS Cheshire and Merseyside (ICS) there is also the NHS led St Helens Place Based Partnership. As the statutory responsibility of the PNA falls within the remit of St Helens Health and Wellbeing Board (HWB), known locally as the People's Board, then analysis and mapping were carried out at whole borough and ward level, taking into account the different needs of people across the borough. As such the PNA has taken into account the St Helens Joint Strategic Needs Assessment (JSNA) content and will inform commissioning decisions by St Helens HWB, NHS ICS, St Helens MBC and NHS England & NHS Improvement. Part 1, section 2 of the PNA goes into specific detail on how the public and pharmacy consultation processes were undertaken. Appendices provide details of the contractor survey, public consultation and 60-day consultation. Responses from the public consultation have been used throughout the report to supplement our understanding of needs and views.

3.2. Map of provision

The map of provision of pharmaceutical services (Figure 23 on page 57) shows the geographical distribution of both community pharmacies and dispensing pharmacies together with key health services.

There are nine other maps within the PNA which indicate good access to pharmaceutical services in areas with highest population density and highest deprivation, as well as most of the population being within 20 minutes walking and public transport distance from a pharmacy, and the whole population being covered by a 20 minute drive time even in rush-hour times. Finally, the map of pharmacies outside St Helens shows that there is choice of pharmaceutical services within a 2-mile radius in the surrounding areas.

Further information on the policy context is included in Appendix 1.

3.3. Impact of the COVID-19 pandemic

The global COVID-19 pandemic had a huge impact on the community across St Helens, and several services were rapidly adapted to enable delivery of essential healthcare to residents, particularly the most vulnerable.

In St Helens, since the onset of the pandemic, there have been 73,337 total cases reported^[1]. There were periods throughout the pandemic when St Helens experienced significantly higher rates of morbidity and mortality compared to the rest of England and regional local authorities. The highest weekly rate of COVID infections was in the week ending 31st December 2021; there were 5,213 infections reported making a rate of 480 per 100,000 persons infected in St Helens. This placed St Helens as the second highest local authority in the region, compared with 390 per 100,000 persons in the North West region and 293 per 100,000 persons in England.

The rates of COVID-19 infection across the community varied by age, ward and sex. People with underlying health conditions were disproportionately affected, with many receiving additional support based on the national guidance which identified them via their GPs as being clinically extremely vulnerable (CEV).

There were 6,717 COVID-19 admissions into St Helens and Knowsley Hospitals NHS Trust up to 30th January 2023. This is around 4.6% of the hospital admissions within the North West region.

Since the beginning of the pandemic, there have been a total of 755 deaths in St Helens where COVID-19 was mentioned on the death certificate as a cause of death registered up to 30th January 2023. COVID-19 related deaths in St Helens were amongst the highest in comparison to the rest of the country, in particular those deaths that occurred during the periods of highest infection amongst the elderly or those who had underlying respiratory illness. In the 28 day period ending 22nd April 2022, St Helens ranked the 2nd highest upper tier local authority in England for COVID-19 deaths within 28 days of a positive test, with 22 deaths occurring and a rate of 12.1 per 100,000 persons (England 6.4). In terms of all deaths up to 30th January 2023, St. Helens is ranked 19th highest with a rate of 416.9 per 100,000.

Pharmacies have played a significant role throughout the pandemic in maintaining the overall health and wellbeing of the most vulnerable residents, particularly those with underlying health conditions who were at greater risk from COVID-19 severe illness and death. These residents would have continued to receive medicines and vital healthcare to keep them alive throughout the pandemic, as well as being prioritised for the COVID-19 vaccination programme which began on 8th December 2020. Several pharmacies took a leading role in providing vaccinations during the pandemic.

11 https://coronavirus.data.gov.uk/details/cases?areaType=ltla&areaName=St.%20Helens

While many businesses and healthcare settings were forced to close, community pharmacies remained open throughout the COVID-19 pandemic. They had to observe the social distance guidance appropriate at the time which on occasions, led to queues outside the pharmacies as most are relatively small venues, so fewer customers were able to go into the pharmacy at the same time. Only on occasions during the pandemic, and for safety related reasons due to overwhelming workload pressures, the pharmacy worked behind closed doors for a few hours each day in order to concentrate on dispensing prescriptions and managing stock.

Before the pandemic, many services commissioned by St Helens Borough Council such as Emergency Hormonal Contraception (EHC), or pharmacy services provided by NHS St Helens Clinical Commissioning Group such as the Minor Ailments Service, were carried out face to face in the pharmacy consultation room. This was not appropriate during the pandemic. However, working with commissioners, arrangements were developed at speed to enable these consultations to take place over the phone or via video link to ensure patients could still access such services.

Historically, many community pharmacies provided a delivery service, which is the pharmacies' decision and not a contractual requirement. Demand for delivery of medicines increased hugely, especially at the beginning of the pandemic, as many patients were told to shield and due to some people having to self-isolate. Many pharmacies expanded their delivery service during this time. In April 2020, the Pandemic Delivery Service (PDS) became a contractual requirement of community pharmacies. The cohort of patients who can use the PDS has changed over the pandemic and up until 31st March 2022, it was used for patients who were self-isolating due to a positive COVID test. However, in the early stages of the pandemic, support for the delivery of medicines and other products on behalf of community pharmacies, was helped by the army of volunteers and the Fire Service who came forward at a difficult time of need for all St Helens residents. This was further supplemented by the local partnership of several partners across St Helens Borough, including St Helens and Knowsley Teaching Hospitals NHS Trust. In order to reduce public queuing and inadvertent contact

during the pandemic, they provided a coordinated system through a dedicated phone number, for pharmacies to have all items to patients and clients delivered on their behalf.

Community pharmacies also supported the provision of lateral flow tests until they were discontinued on 31st March 2022, distributing these to patients either via a code from the Government website or on a walk-in basis, and encouraging reporting of the results back to the NHS. The pandemic has shown that community pharmacy has been resilient and adaptable. Being located in the heart of communities, including deprived communities, the pharmacies have been essential and valuable to patients, supporting patients in their own communities.

4. Scope and methodology

4.1. Scope of the PNA

The scope of the PNA must address the following principles (as defined by NHSE):

- Pharmaceutical care that supports safe and effective use of medicines
- Pharmaceutical care that provides quality healthcare and public health information and advice to all members of the population
- High quality pharmacy premises that increase capacity and improve access to primary care services and medicines
- Locally commissioned pharmaceutical services that have the potential to reduce avoidable hospital admissions and to support discharge
- High quality pharmaceutical support to prescribers for clinical and cost-effective use of resources

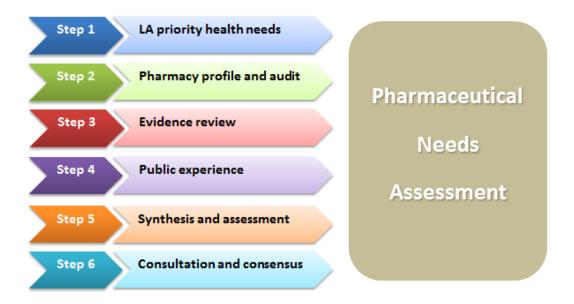
4.2. Approach and data analysis

The approach of the Pharmaceutical Needs Assessment is:

- It is an iterative process involving patients, the public and key stakeholders
- It is revised every three years; however it can be updated regularly through supplementary statements when required
- It continues to focus on identifying health needs which can be supported by pharmaceutical services and makes recommendations for the commissioning of those services
- It is done through a multidisciplinary PNA Task and Finish Group

This process is outlined in Figure 1. It is a step-by-step process which will be followed methodologically to provide a complete pharmaceutical needs assessment. This approach to using this methodology has been agreed with NHSE.

Figure 1. PNA development process



Development of the St Helens Local Authority People's Board's PNA has been initiated and overseen by the Director of Public Health at St Helens Borough Council, and a multi-professional steering group. The steering group consists of representatives from the following:

- Public Health
- Public Health Intelligence
- Community Pharmacy Professional Lead from NHS England Merseyside Area Team
- Clinical Commissioning Group (now ICS)
- Local Pharmaceutical Committee
- Healthwatch St Helens

The content of the document is closely linked to the local JSNA and has been produced by means of a structured analysis and distillation of complex and comprehensive data sources in order to identify the following:

- The health and pharmaceutical needs of the population
- Evidence of best practice in meeting need through community pharmacy services
- Current local provision of pharmaceutical services
- Gaps in provision of pharmaceutical services

Below is a list of the main data sources that have been used for the purposes of this PNA:

- St Helens Joint Strategic Needs Assessment
- Office for National Statistics
- Indices of Multiple Deprivation 2019
- Office for Health Improvement and Disparities Public Health Profiles
- NHS Digital
- Census data 2011
- Data provided from the NHS
- Patient and public pharmacy service questionnaires
- Patient and public involvement

The patient, public and health professional questionnaire responses informed the first draft which then went out to formal consultation. Two consultations were completed, one in summer and one in late autumn 2022.

All quotes in this document are from the first survey and the full results can be found in the appendices.

4.3. Assessment review process

The PNA will be refreshed as an integrated part of the annual commissioning cycle as well as when any changes to the pharmacy contractor list occurs. This action will be overseen by St Helens People's Board with input from the NHS England Pharmacy Services Regulations Committee (PSRC). As a minimum, the document will be checked and updated with a supplementary statement every time one of these changes occurs:

- New pharmacy contracts
- Pharmacy closures
- Changes to pharmacy locations
- Pharmacy opening hours
- Local intelligence and significant issues relating to pharmacy locally commissioned service provision
- Appliance provision changes
- Significant changes in Public Health intelligence or primary care service developments that may impact either complimentary or adversely on pharmacy based services

4.4. Consolidation applications

On 5th December 2016, amendments to the 2013 regulations came into effect. NHS pharmacy businesses may apply to consolidate the services provided on two or more sites onto a single site. Applications to consolidate will be dealt with as "excepted applications" under the 2013 regulations, which means they will not be assessed against the Pharmaceutical Needs Assessment. Instead, consolidation applications will follow a simpler procedure, the key to which is whether a gap in pharmaceutical service provision would be created by the consolidation. Some provision is also made in respect of continuity of services so, if NHS England commissions enhanced services from the contract of the closing premises, then the applicant is required to give an undertaking to continue to provide those services following consolidation.

If NHS England is satisfied that the consolidation would create a gap in pharmaceutical services provision, it must refuse the application. If NHS England grants the application, it must then refuse any further "unforeseen benefits applications" seeking inclusion in the pharmaceutical list, if the applicant is seeking to rely on the consolidation as a reason for saying there is now a gap in provision, at least until the next revision of the PNA.

4.5. How to use the Pharmaceutical Needs Assessment

The PNA should be utilised as a service development tool in conjunction with the JSNA and the strategic plans from local commissioners. Mapping out current services and gaining a sense of future service needs will pinpoint the areas where the development of local pharmaceutical services may be necessary.

The PNA can be used by patients, current service providers, future service providers and commissioners alike, for example:

- Maps and tables detailing specific services will mean patients can see clearly where they can access a particular service.
- The data and mapping should help current service providers to be able to understand the unmet needs of patients in their area and take steps to address this need.
- Future service providers will be able to tailor their applications to be added to the pharmaceutical list to make sure that they provide the services most needed by the local community.
- Commissioners will be able to move away from the 'one size fits all approach' to make sure that pharmaceutical services are delivered according to need.
- NHS England will be in a better position to judge new applications to join the pharmaceutical list to make sure that patients receive quality services and adequate access without plurality of supply.

5. General population and health profile of St Helens

5.1. Location

St Helens is a large town in Merseyside, England. The area grew during the 18th and 19th century as a significant centre for coal mining and glass making as well as other key industries such as sail making. It was the site of the first competition for steam locomotives, in the Rainhill Trials. Today, St Helens is part of the Liverpool City Region and is a place with a strong identity and cultural history.



Figure 2. Location of St Helens

Source: PHE; Crown copyright and database rights 2014, Ordnance Survey 100016969; ONS 2014

5.2. Population structure

5.2.1. Resident population

The resident population of St Helens is 181,095 (2020 mid-year estimate, ONS). The resident population has stayed consistent for the past decade; however, it is predicted to increase over the next 10-20 years. There were 1,822 live births to St Helens residents in 2020; and data reveals an overall declining trend in both the number and rate of live births. The 2020 birth rate in St Helens is 10.1 live births a year per 1,000 population, and this is slightly lower than the North West and England averages of 10.4 and 10.3 respectively.

5.2.2. Population by age

The population projections indicate that there will be a 7% increase of the total population between 2020 and 2043. It is projected that there will be a slight increase in children aged 15-19 years (+10) and the number of 70-89 year olds may increase by 31%, however the largest change is predicted to be in the 90+ year olds with a 99% increase.

In terms of male and female population projections, it is possible that the number of elderly males (aged 85+) could rise by 94%, whereas females in the same age group could increase by 62%. However, this is dependent on changes to life expectancy. An 'ageing population' is likely to increase pressures on NHS and social care as this age group makes up a large percentage of GP consultations and hospital admissions. This is then likely to have an impact on prescribing levels and therefore pharmacy workload, assuming current prescribing patterns persist.

90+ 80-84 70-74 60-64 50-54 Age Band 40-44 30-34 20-24 10-14 0-4 8 7 6 5 2 0 3 7 8 4 3 1 1 2 4 5 6 Percentage of Population ☐ Females 2043 ☐ Females 2020 ☐ Males 2043 ☐ Males 2020

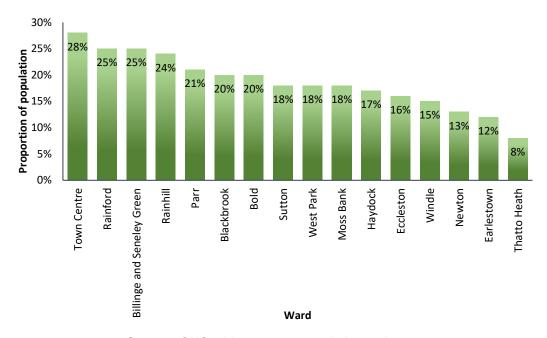
Figure 3. St Helens population pyramid: population projections (2020 – 2043)

Source: ONS Population Projections

Within the borough, there are significant differences in the age structure between different wards. Figure 4 and Figure 5 illustrate the differences in the proportion of young people up to

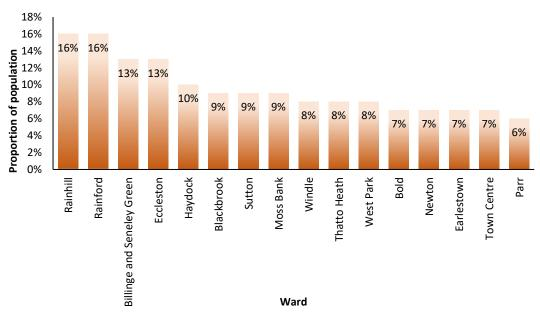
the age of 15 years and of the population aged 75+ at a ward level. The wide variations suggest differing levels of needs for early years and older people's services in different areas within the borough.

Figure 4. Percentage of 0-15 year olds in St Helens by ward (mid-2020)



Source: ONS mid-year 2020 population estimates

Figure 5. Percentage of 75+ year olds in St Helens by ward (mid-2020)



Source: ONS mid-year 2020 population estimates

5.2.3. GP registered population

The GP registered population for St Helens at 1st April 2022 is 200,349, thus highlighting that a number of residents from outside of the borough are registered with St Helens GP practices.

5.2.4. Ethnicity

Ninety-eight percent of residents in St Helens answered that their ethnic group was White on the 2011 Census, which is a larger proportion than that for the North West and England (90% and 85% respectively). Analysis by ward reveals that the Black and Ethnic Minority (BME) population in St Helens on the Census 2011 varied between 1.0% of residents in Windle and 3.8% in Thatto Health (NHS Digital). Data from the 2021 Census was not available at the time of writing.

As of 31st December 2021, there were 273 asylum seekers in receipt of support from St Helens local authority.² This number is likely to increase as St Helens is taking in more refugees and given the recent events in Afghanistan and Ukraine.

5.2.5. Sexuality

Sexual orientation and the associated stigma can have health impacts, for example lesbian, gay, bisexual and transgender (LGBT) people can be at a higher risk of having poor sexual health.³ There is also evidence that LGBT people may be more likely to use drugs and alcohol and be at a higher risk of anxiety or depression.⁴

There is currently no widely accepted national estimate of the size of the lesbian, gay and bisexual population within England. Government estimations place the lesbian, gay and bisexual population somewhere between 5% and 7%, while experimental official statistics on sexual identity in the UK in 2019 (based on data from the Annual Population Survey (APS)) showed that 2.7% of the UK population aged 16 and over identified themselves as lesbian, gay or bisexual, an increase from 2.2% in 2018. The younger population aged 16 to 24 were the age group most likely to identify as lesbian, gay and bisexual in 2018 (6.6%, an increase from 4.4% in 2018). More males (2.9%) than females (2.5%) identified themselves as lesbian, gay and bisexual in 2019.

Applying the rates from the Annual Population Survey to the St Helens adult population would suggest there may be 3,996 individuals who identify themselves as gay, lesbian, bisexual or other. At present, there is no official count of the transgender population. The England/Wales Census and Scottish Census have not asked if people identify as trans. Gender Identity Research and Education Society estimates that approximately 1% of the population experience some degree of gender nonconformity. If that rate was applied to St Helens, this would equate to 1,480 people (aged 16 or over).

5.3. Deprivation

The English Indices of Deprivation (2019) combine a range of economic, social, health and housing indicators to provide the most comprehensive picture of deprivation across England.

The deciles are calculated by ranking the 32,844 LSOAs in England from most deprived to least deprived and dividing them into 10 equal groups. LSOAs in decile 1 fall within the most deprived 10% of LSOAs nationally and LSOAs in decile 10 fall within the least deprived 10% of LSOAs nationally.

Overall, based on average rank, St Helens is the 32nd most deprived upper tier local authority in England out of 151. In St Helens, 25% of the population live in areas which are classified as being in the most deprived 10% in England, equating to 45,235 residents. There are 29 LSOAs (or neighbourhoods) within the borough that fall within the 10% most deprived LSOAs nationally, and a total of 50 LSOAs within the borough that fall within the 20% most deprived nationally.

Rainford

Billing and Sensity Green

Stubshaw Cri

ASHTON-IN

MAKERFIELD

Mayooca

BORNE

Windlo

Wood Gants

Borne

Burdestoom

Wows Gants

Santon

Burdestoom

Reainhill

Bodd

Cronton

Burdestoom

Reainhill

Condon

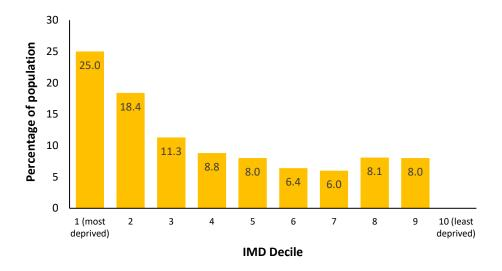
Reainhill

Re

Figure 6. Map of IMD 2019

Source: Indices of Multiple Deprivation, 2019

Figure 7. Percentage of St Helens population by IMD decile of residency



Source: ONS Population Estimates and Indices of Multiple Deprivation 2019

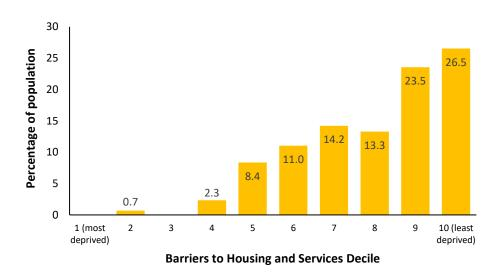
It is important to note that not all socially and economically disadvantaged people in St Helens will be living in the most deprived areas of the borough, there may be people in poverty living in other parts of the borough also, therefore consideration should be given to ensure that people are supported across the area.

5.3.1. Geographical barriers to services IMD sub domain

The barriers to housing and services deprivation domain measures the physical and financial accessibility of housing and local services. The indicators fall into two sub-domains: 'geographical barriers', which relate to the physical proximity of local services, and 'wider barriers' which includes issues relating to access to housing such as affordability. Indicators include homelessness, housing, overcrowding, and affordability, as well as road distance to key amenities and services.

St Helens ranks as the 301st most deprived authority nationally (out of 333) for the rank of average score. There are no areas in St Helens in the most deprived 5% or 10% of LSOAs nationally. There is one LSOA in Rainford that falls within the most deprived 20% nationally.

Figure 8. Percentage of St Helens population by IMD barriers to housing and services decile of residency



Source: ONS Population Estimates and Indices of Multiple Deprivation 2019

5.3.2. Income Deprivation Affecting Children Index (IDACI)

The Income Deprivation Affecting Children Index (IDACI) measures the proportion of all children aged 0 to 15 living in income deprived families. It is a subset of the income deprivation domain which measures the proportion of the population in an area experiencing deprivation relating to low income. The definition of low income used includes both those people that are out-of-work, and those that are in work but who have low earnings (and who satisfy the respective means tests).

The highest levels of income deprivation affecting children are found in Parr, Town Centre and Bold wards. There is a total of 7,588 children aged 0 to 15 living in income deprived families, 23.7% of the 0-15 population. In the Parr Stocks Road LSOA, the most deprived neighbourhood in St Helens, 63.1% of children aged 0 to 15 are living in income deprived families.

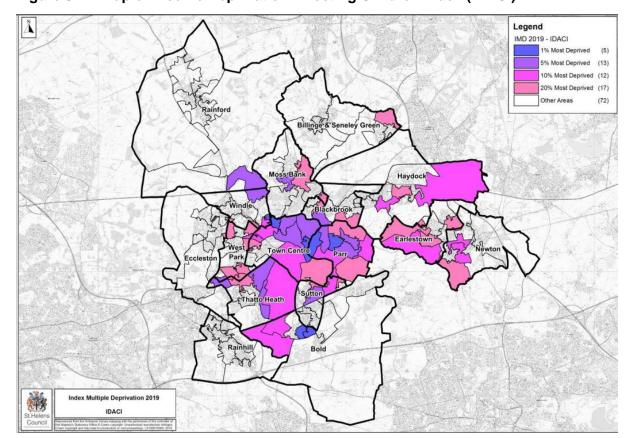


Figure 9. Map of Income Deprivation Affecting Children Index (IDACI)

Source: Index of Multiple Deprivation, 2019

5.3.3. Income Deprivation Affecting Older People Index (IDAOPI)

The Income Deprivation Affecting Older People Index (IDAOPI) measures the proportion of all those aged 60 or over who experience income deprivation. It is a subset of the income deprivation domain which measures the proportion of the population in an area experiencing deprivation relating to low income. The definition of low income used includes both those people that are out-of-work, and those that are in work but who have low earnings (and who satisfy the respective means tests).

The areas with the highest levels of income deprivation affecting older people are to be found in Parr, Bold, Town Centre and Earlestown. This is illustrated in Figure 10. There is a total of 7,753 older people aged 60 or over who experience income deprivation in St Helens, 16.8% of the 60 plus population. The LSOA with the highest level of income deprivation is Parr Stocks Road, where 48.6% of the 60 plus population is deemed to be income deprived.

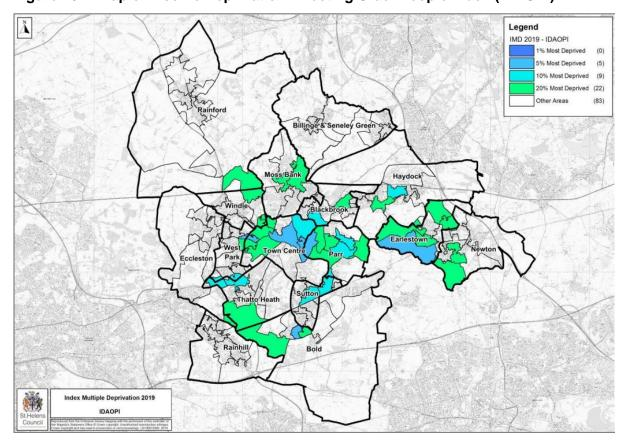


Figure 10. Map of Income Deprivation Affecting Older People Index (IDAOPI)

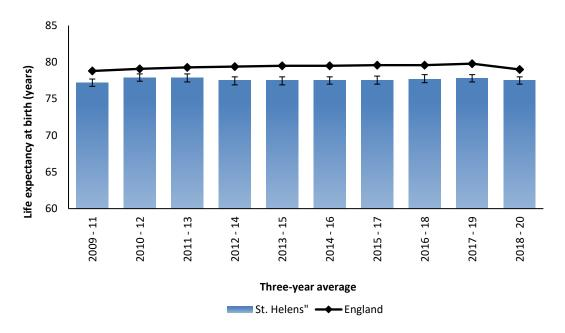
Source: Index of Multiple Deprivation, 2019

5.4. Life expectancy

Life expectancy at birth is an estimate of the average number of years a newborn baby would survive if he or she experienced the particular area's age specific mortality rates for that time period throughout his or her life. It is therefore not the number of years a baby born in the area could actually expect to live, both because the death rates of the area are likely to change in the future and because many of those born in the area will live elsewhere for at least some part of their lives (Office for Health Improvement and Disparities).

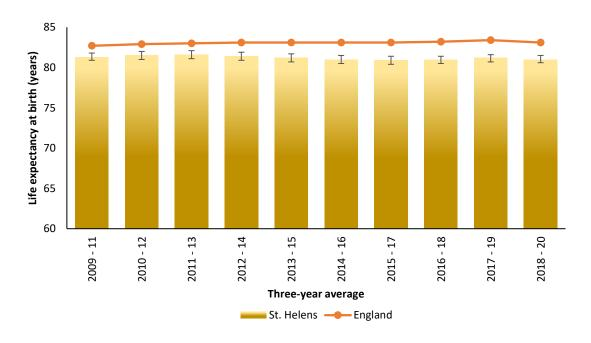
In St Helens, the life expectancy is 77.5 for men and 81.0 for women (2018-20). Life expectancy for both males and females had remained fairly stable in recent years, as shown in Figures 11 and 12. There has been a slight decrease in life expectancy compared to 2017-19, which is also mirrored in the average life expectancy in England. It is likely that the level of excess mortality caused by the coronavirus pandemic is linked to the decrease in life expectancy at birth in 2020.

Figure 11. Male life expectancy at birth trend in St Helens and England, 2009-11 to 2018-20



Source: Office for National Statistics

Figure 12. Female life expectancy at birth trend in St Helens and England, 2009-11 to 2018-20



Source: Office for National Statistics

5.5. Healthy life expectancy

Healthy Life Expectancy (HLE) adds a good quality of life aspect to life expectancy by estimating the time spent in self-rated "very good" or "good" health, as recorded in local surveys. For 2018-20, men in St Helens have an average of 59.3 years in good health, this is lower than the England average of 63.1. Women in St Helens have an average of 61.9 years in good health, and again this is lower than the England average of 63.9.

HLE has reduced slightly in St Helens for males since 2013-15 with a decrease of 0.1 years, whereas for women HLE has increased by 1.1 years.

Figure 13 compares life expectancy at birth and HLE for St Helens and neighbouring local authorities. It shows that life expectancy in St Helens is ranked 5th along with Wigan for males and 6th for females; for healthy life expectancy St Helens ranks 5th for males and 4th for females.

Figure 13. Life expectancy and healthy life expectancy for St Helens and Merseyside authorities, 2018-20

Local Females				
Authority	LE	HLE	•	P
Warrington	82.3	64.8		Wa
Sefton	82.4	63.8		Sef
Wirral	81.6	63.0		Halt
St Helens	81.0	61.9		Wir
Wigan	81.2	61.4		St F
Knowsley	79.8	60.0		Wig
Halton	81.4	58.0		Knc
Liverpool	79.9	57.9		Live

Local Males Authority LE HLE rrington 78.9 64.6 fton 78.0 63.7 61.4 lton 77.4 ral 77.8 60.8 Helens 77.5 59.3 77.5 59.2 gan owsley 76.3 58.7 76.1 58.3 Liverpool

Source: Office for National Statistics

5.6. All age all-cause mortality trends

All age all-cause mortality is a key indicator of the overall health of the borough. This gives an overall rate of mortality across all age groups and is standardised by age to allow fair comparisons between different areas. It is linked to life expectancy and as the mortality rate falls, life expectancy increases.

Over the last few years, all age all-cause mortality rates in St Helens have increased for both males and females. Between 2018 and 2020, the male all age all-cause mortality rate (AAACMR) increased from 1263.4 per 100,000 to 1404.7 per 100,000, and for females the rate increased from 997.6 per 100,000 to 1061.4 per 100,000.

The increase in mortality during 2020, is mainly due to excess deaths associated with the COVID-19 pandemic.

1,500 Directly age-standardised rate per 100,000 1,400 1,300 1,200 population 1,100 1,000 900 800 700 600 2013 2014 2015 2016 2017 2018 2019 2020

Figure 14. All age all-cause long term mortality rate, males and females, 2013-2020

Source: Office for Health Improvement and Disparities, based on Office for National Statistics source data

Year

-Females

Males =

5.7. Major causes of ill health and mortality in St Helens

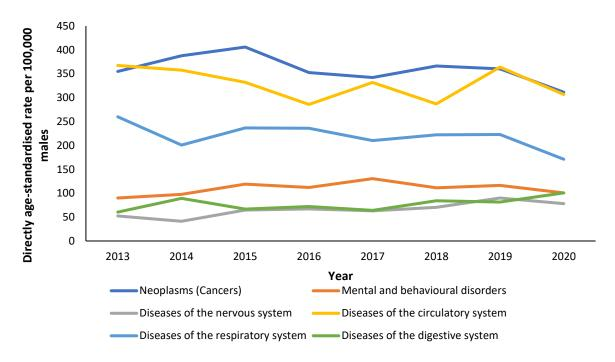
Cancers and neoplasms and circulatory disease are the two primary causes of mortality in the borough, with rates of 259.1 and 251.2 deaths per 100,000 respectively and contributing to 42.8% of all deaths in 2020 in St Helens. Table 1 shows the mortality rates by cause of death in St Helens for all persons in 2020. Data related to COVID-19 deaths can be found in section 3.1 and are not included within this table, as it refers to deaths by underlying cause registered in 2020 only and is therefore not comparable.

Table 1. Number and directly age-standardised rate of mortality by cause of death in 2020 (all ages, all persons)

Underlying cause of death	Number	DSR per 100,000
Neoplasms (Cancers)	486	259.1
Diseases of the circulatory		
system	450	251.2
Diseases of the respiratory		
system	272	152.5
Mental and behavioural		
disorders	163	99.0
Diseases of the digestive		
system	150	81.8
Diseases of the nervous		
system	137	77.8
All causes	2,187	1,220.9

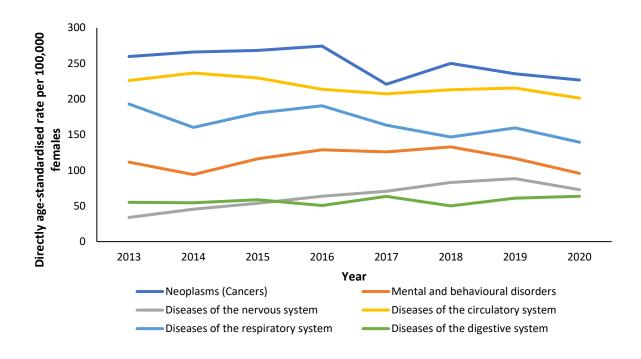
Source: Office for Health Improvement and Disparities, based on Office for National Statistics source data

Figure 15. Trend of directly age-standardised rate of male mortality in St Helens by underlying cause of death (all ages), 2013 - 2020



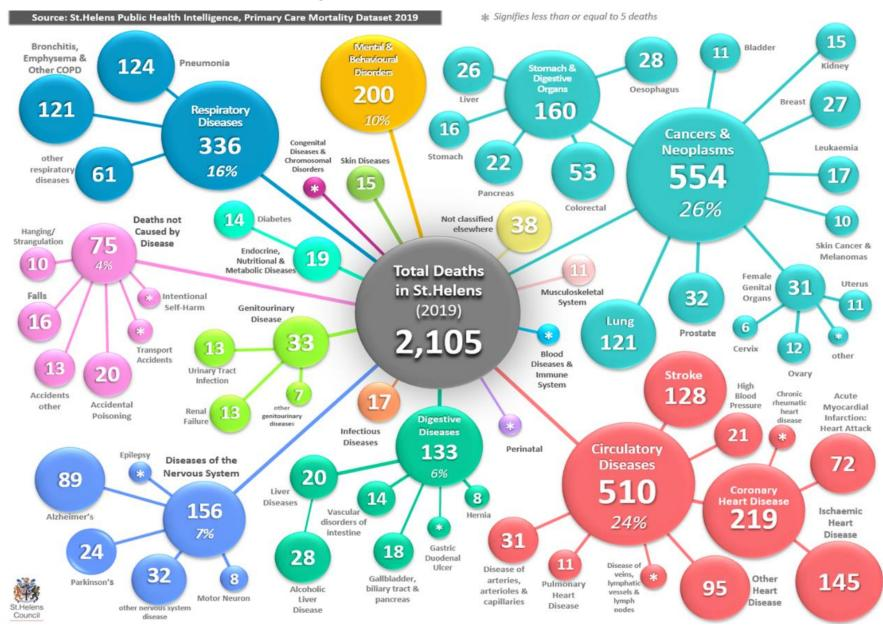
Source: Office for Health Improvement and Disparities, based on Office for National Statistics source data

Figure 16. Trend of directly age-standardised rate of female mortality in St Helens by underlying cause of death (all ages), 2013 - 2020



Source: Office for Health Improvement and Disparities, based on Office for National Statistics source data

Figure 17. Main causes of death in St Helens during 2019



Ischaemic

Heart Disease

Acute Myocardial

Infarction: Heart

Attack

Figure 18. Main causes of death under the age of 75 in St Helens during 2019 Source: St.Helens Public Health Intelligence, Primary Care Mortality Database 2019 * Signifies less than or equal to 5 deaths Breast Kidney 18 17 9 Lung Respiratory 22 58 Pneumonia 19 Diseases Oesophagus Respiratory Ovary Cancers & Diseases Endocrine, Colorectal 30 Nutritional & Neoplasms Bronchitis, 87 Metabolic Diseases 46 Emphysema & 260 Other COPD 9 Uterus 12% Leukaemia 35% Bladder * 8 Mental and Skin Behavioural Pancreas Dementias Disorders Infectious 12 **Total Deaths** diseases Under 75 Genitourinary 8 11 Stomach Cancer diseases in St.Helens 6 Prostate (2019)Deaths not Caused by Liver Disease 20 746 **59** Circulatory Accidents / Accidental 116 Poisoning 32 191 High Musculoskeletal Digestive Blood intestine system Diseases 26% pressure disorder 10 Diseases of the 72 Nervous System 8 Hanging/ 10% 15 Strangulation 67 Liver Disease 30 Transport Accidents 46 Intentional Alcoholic

Self-Harm

28

Liver

Disease

8

Gallbladder,

Pancreas

Stroke

5.8. Specific causes of death in St Helens

Figures 17 and 18 show the major causes of death in St Helens, both for all ages and specifically below the age of 75. The section below describes specific causes of death in more detail.

5.8.1. Infant mortality

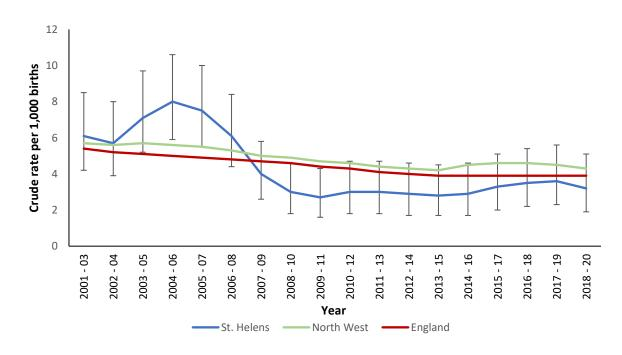
Infant mortality (deaths in the first year of life) in St Helens has remained under the national and regional average since 2007-09, and the most recent infant mortality rate for 2018-20 is 3.2 per 1,000 live births. The 2018-20 infant mortality rate in St Helens is also the fourth lowest rate across the North West.

Table 2. Infant mortality by three-year period (crude rate per 1,000 births)

V	04 11-1	North		For other of
Year	St Helens	West		England
2012 - 14	2.9		4.3	4.00
2013 - 15	2.8		4.2	3.9
2014 - 16	2.9		4.5	3.9
2015 - 17	3.3		4.6	3.9
2016 - 18	3.5		4.6	3.9
2017 - 19	3.6		4.5	3.9
2018 - 20	3.2		4.3	3.9

Source: Office for National Statistics

Figure 19. Trend of infant mortality (crude rate per 1,000 births)



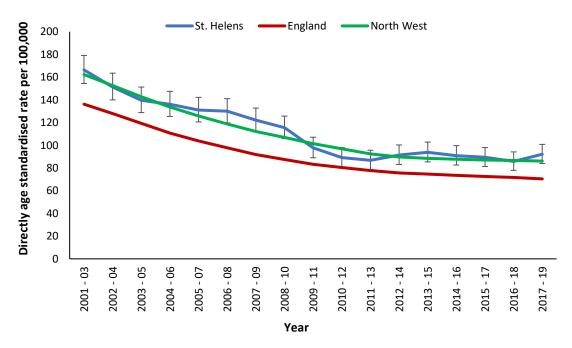
Source: Office for National Statistics

5.8.2. Premature mortality from cardiovascular disease

Premature mortality due to cardiovascular diseases (CVD), such as heart disease and stroke, (in those aged up to 75 years) has begun to level off in St Helens after a sustained period of decreasing rates. The most recent available data released in November 2021 relates to deaths registered in 2017-19.

Between 2017-19, there were 473 premature deaths from cardiovascular disease of St Helens residents, giving a rate of 92.1 deaths per 100,000 population. This is statistically significantly higher than the England rate of 70.0 deaths per 100,000.

Figure 20. Trend of directly age-standardised rate of premature mortality from cardiovascular disease in St Helens (all persons under 75 years, 2001/03 – 2017/19)



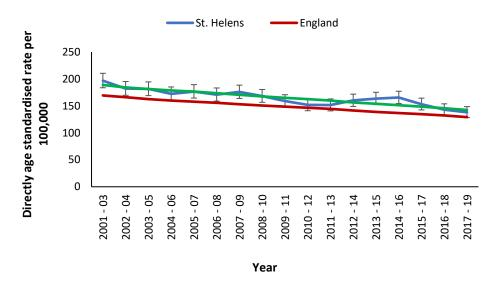
Source: Office for Health Improvement and Disparities, based on Office for National Statistics source data

5.8.3. Premature mortality from cancer

Premature mortality due to cancer in St Helens has also decreased in recent years, between 2014-16 and 2017-19. The most recent published data relates to deaths registered in 2017-19. The rate of premature mortality from cancer in 2017-19 was 138.2 deaths per 100,000 population under 75 years, this equates to 716 deaths. The rate in St Helens is higher than the England rate of 129.2 and lower than the North West rate of 142.4, however confidence intervals demonstrate that the differences are not statistically significant.

Amongst St Helens wards, there is a significant difference in the standardised mortality ratios of premature deaths due to cancer. The highest SMR in 2015-19 is found in Parr (161.4 per 100), which is over two times higher than the lowest ward rate in Rainford (76.2 per 100).

Figure 21. Trend of directly age-standardised rate of premature mortality from cancer in St Helens (all persons under 75 years, 2001/03 – 2017/19)

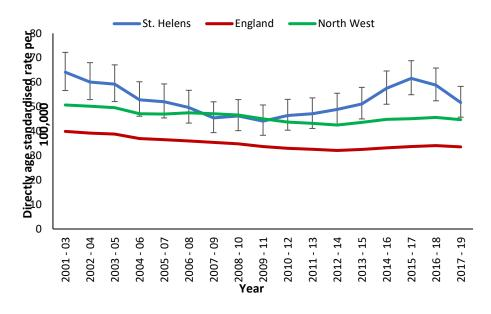


Source: Office for Health Improvement and Disparities, based on Office for National Statistics source

5.8.4. Premature mortality from respiratory disease

In St Helens, the most recent data for 2017-19 reveals that the premature mortality rate due to respiratory disease is 51.7 per 100,000 population under 75 years, which equates to 271 deaths. This is statistically significantly higher than the national rate of 33.6 per 100,000. The regional rate is 44.7 per 100,000 and the trend has been stable. The gap between St Helens and both England and the North West has decreased slightly since 2015-17. Premature mortality from respiratory disease in St Helens is 11th highest across the 23 local authority areas in the North West.

Figure 22. Trend of directly age-standardised rate of premature mortality from respiratory disease in St Helens (all persons under 75 years, 2001/03 – 2017/19)



Source: Office for Health Improvement and Disparities, based on Office for National Statistics source data

6. Overview of pharmacy services – provision in St Helens

6.1. National Pharmaceutical Services Contract

All national NHS pharmaceutical service providers must comply with the contractual framework which was introduced in April 2005. The national framework is set out below and can be found in greater detail on the Pharmaceutical Services Negotiating Committee (PSNC) website:

http://www.psnc.org.uk/pages/introduction.html

https://psnc.org.uk/contract-it/the-pharmacy-contract/

The pharmaceutical services contract consists of three different levels:

- Essential services
- Enhanced services
- Advanced services

https://psnc.org.uk/services-commissioning/

6.1.1. Essential services and prescription volume

Consist of the following and have to be offered by all pharmacy contractors.

6.1.1.1. Dispensing

Supply of medicines or appliances, advice given to the patient about the medicines being dispensed and advice about possible interactions with other medicines. Also, the recording of all medicines dispensed, significant advice provided, referrals and interventions made using a Patient Medication Record.

6.1.1.2. Prescriptions

During 2020/21 the GP practices in St Helens issued a total of 4,909,265 individual prescription items with a further 94,051 items prescribed by other healthcare providers (total 5,003,316 individual prescription items). 83.6% of total prescription items (4,182,466 items) were dispensed by St Helens pharmacies. 5.7% (283,368) were dispensed by pharmacies in bordering areas (boroughs in Cheshire and Merseyside). A further 10.7% (537,079) were dispensed nationwide [rest of England].

Table 3. Number and percentage of prescription items, per area dispensed, 2020/21

Summary	of Dispensing location 2020/2021	No Items	% of Total Items
St Helens Pl	harmacies	4,182,466	83.6%
Cheshire and Mersey (non-St Helens) Pharmacies		283,368	5.7%
Nationwide (rest of England)		537,079	10.7%
Scotland		89	0.002%
Wales		314	0.006%
Grand Tota	I	5,003,316	100.0%

6.1.1.3. Repeat dispensing

Management of repeat medication for up to one year, in partnership with the patient and prescriber. The patient returns to the pharmacy for repeat supplies, without first having to visit the GP surgery. Before each supply the pharmacy will ascertain the patient's need for a repeat

supply of a particular medicine. The pharmacist will communicate any issues to the prescriber with suggestions on medication changes as appropriate.

6.1.1.4. Disposal of unwanted medicines

Pharmacies act as collection points for patients returning unwanted medicines from households and individuals. Special arrangements apply to controlled drugs (post Shipman Inquiry) and private arrangements must be adopted for waste returned from nursing homes.

6.1.1.5. Promotion of healthy lifestyles (public health)

Opportunistic one to one advice is provided on healthy lifestyle topics such as smoking cessation, weight management etc. to certain patient groups who present prescriptions for dispensing. Also, the pharmacies participate in local public health campaigns throughout the year, organised by the HWB and NHS England.

The Healthy Living Pharmacy (HLP) framework is aimed at achieving consistent provision of a broad range of health promotion interventions through community pharmacies to meet local need, improving the health and wellbeing of the local population and helping to reduce health inequalities.

HLP became an essential service requirement in 2020/21. As such community pharmacy contractors were required to become an HLP in 2020/21ⁱⁱ as agreed in the five-year CPCF; this reflects the priority attached to public health and prevention work.

Pharmacy contractors had to ensure they were compliant with the HLP requirements from 1st January 2021, however the Distance Selling Pharmacy (DSP) website requirements did not have to be complied with until 1st April 2021.

6.1.1.6. Signposting patients to other healthcare providers

Pharmacists and their staff will refer patients to other healthcare professions or care providers when appropriate.

6.1.1.7. Support for self-care

The provision of advice and support by pharmacy staff to enable patients to derive maximum benefit from caring for themselves or their families. The service will initially focus on self-limiting illness, but support for people with long term conditions is also a feature of the service.

6.1.1.8. Clinical governance

Pharmacists must ensure the following processes are in place:

- Use of standard operating procedures
- Patient safety incident reporting
- Demonstrating evidence of pharmacist Continuing Professional Development
- Operating a complaints procedure
- Compliance with Health and Safety legislation
- Compliance with the Disability Discrimination Act
- Significant event analysis
- Commitment to staff training, management and appraisals
- Undertaking patient satisfaction surveys

ii https://www.england.nhs.uk/wp-content/uploads/2020/12/B0274-guidance-on-the-nhs-charges-pharmaceutical-and-local-pharmaceutical-services-regulations-2020.pdf

6.1.1.9. Discharge Medicines Service (DMS)

The Discharge Medicines Service (DMS) became a new essential service within the Community Pharmacy Contractual Framework (CPCF) on 15th February 2021.^{iv}

This service, which all pharmacy contractors have to provide, was originally trialled in the 5-year CPCF agreement, with a formal announcement regarding the service made by the Secretary of State for Health and Social Care in February 2020.

From 15th February 2021, NHS trusts were able to refer patients who would benefit from extra guidance around new prescribed medicines for provision of the DMS at their community pharmacy. The service has been identified by NHS England and NHS Improvement's (NHSE&I) Medicines Safety Improvement Programme to be a significant contributor to the safety of patients at transitions of care, by reducing readmissions to hospital.

6.1.2. Advanced services

There are a variety of advanced services offered by pharmacists across the borough. Appendix 4 details what advanced services are offered across the borough. It also indicates what advanced services could be made available if commissioned by the Local Authority.

6.1.2.1. Community Pharmacist Consultation Service (CPCS)

The NHS Community Pharmacist Consultation Service launched on 29th October 2019 as an advanced service. Since 1st November 2020, general practices have been able to refer patients for a minor illness consultation via CPCS.

The service, which replaced the NUMSAS and DMIRS pilots, connects patients who have a minor illness or need an urgent supply of a medicine with a community pharmacy.

Referrals from general practices are for minor illness, with the service also taking referrals to community pharmacy from NHS 111 (and NHS 111 online for requests for urgent supply of medicine or appliances).

The CPCS aims to relieve pressure on the wider NHS by connecting patients with community pharmacy, as they can deliver a swift, convenient and effective service to meet their needs. Since the CPCS was launched, an average of 10,500 patients per week (in England) being referred for a consultation with a pharmacist following a call to NHS 111; these are patients who might otherwise have gone to see a GP.

The CPCS provides the opportunity for community pharmacy to play a bigger role than ever within the urgent care system.

6.1.2.2. Appliance Use Review (AUR)

An Appliance Use Review was the second advanced service, introduced into the NHS community pharmacy contract in April 2010. This service is similar to that above where it relates to patients prescribed appliances such as leg bags, catheters and stoma products. This service can be provided by either a community pharmacy or appliance contractors and can be carried out by a pharmacist or a specialist nurse either at the contractor's premises or at the patient's home.

AURs should improve the patient's knowledge and use of any specified appliance by:

- Establishing the way the patient uses the appliance and the patient's experience of such use
- Identifying, discussing and assisting in the resolution of poor or ineffective use of the appliance by the patient
- Advising the patient on the safe and appropriate storage of the appliance
- Advising the patient on the safe and proper disposal of the appliances that are used or unwanted

It should be noted that our assessment is this service is adequate to meet current needs.

6.1.2.3. Stoma Appliance Customisation (SAC) Service

Stoma appliance customisation was the third advanced service introduced in April 2010. This service involves the customisation of a quantity of more than one stoma appliance, based on the patient's measurements or a template. The aim of the service is to ensure proper use and comfortable fitting of the stoma appliance and to improve how long they are used for, thereby reducing waste and unnecessary patient discomfort. This service can be provided by either pharmacy or appliance contractors.

It should be noted that this service is adequate to meet current needs.

6.1.2.4. New Medicines Service (NMS)

This service was introduced in October 2011. It can be provided by pharmacies only. The NMS was expanded from the original 4 conditions - asthma / chronic obstructive pulmonary disease (COPD), type 2 diabetes, hypertension and antiplatelet / anticoagulation therapy - the changes agreed as part of the Year 3 5-year CPCF deal, with these implemented from 1st September 2021.

Additional eligible conditions were added to the service. The rationale for selection of the conditions mirrors that used in identifying the original four therapy areas/conditions: firstly, that there is evidence from research that adherence to medication in this condition could be improved and secondly that reviews of available research suggest these are areas where community pharmacists are best able to support improvements in patient understanding and adherence to treatments. Conditions included are:

- Asthma and COPD:
- Diabetes (Type 2);
- Hypertension;
- Hypercholesterolaemia;
- Osteoporosis;
- Gout;
- Glaucoma;
- Epilepsy;
- Parkinson's disease:
- Urinary incontinence/retention;
- Heart failure;
- Acute coronary syndromes;
- Atrial fibrillation;
- Long term risks of venous thromboembolism/embolism;
- Stroke / transient ischemic attack; and
- Coronary heart disease

The antiplatelet/anticoagulant therapy eligibility continues, but it is now included in the above list by reference to the underlying condition/reason for prescribing.

Contractors who have received an exemption from the requirement to have a consultation room (due to their premises size) from their regional NHSE&I team, can provide the service remotely or at the patient's home. All other contractors providing the service can similarly continue to provide the service remotely, where appropriate, and in the patient's home.

- The cap on the number of NMS which can be provided by contractors increased from 0.5 percent to one percent of monthly prescription volume and additional bandings were included;
- The service can be offered to support parents/guardians/carers of children and adults newly prescribed eligible medicines who could benefit from the service, but where the patient is not able to provide informed consent; and
- A catch-up NMS was introduced for 2021/22 to provide support to patients who were
 prescribed a new medicine during the COVID-19 pandemic but who did not receive the
 NMS at that time. This catch-up NMS also supports patients identified through the
 Pharmacy Quality Scheme who have missed inhaler technique checks to optimise use
 of their inhaler.

The pharmacist provides advice about the medicine at the point when the patient is prescribed a new medicine. If the patient wishes to accept the NMS arrangements regarding the intervention method, this is typically 7-14 days after patient engagement. This may be face-to-face in the pharmacy's consultation room or alternatively via telephone or video consultation. The pharmacist will provide advice and further support and will agree a time for the follow up stage, typically between 14 and 21 days after the intervention stage. All stages of the service provide an opportunity for healthy living advice to be provided, as appropriate to the individual.

6.1.2.5. NHS Flu Vaccination Programme

Research has shown that immunisation services can be safely provided in community pharmacy settings,^[5] that the review of medication records is a useful tool in flagging up those 'at risk' and inviting them to take part in the programme.^[6] Such programmes are also well received by both patients and doctors.^[7]

As part of the community pharmacy funding settlement community pharmacies in England are now able to offer a seasonal flu vaccination service for adults in at-risk groups, as outlined in the annual flu letter.

The pharmacy vaccination service is not available for children who are eligible under the overarching NHS Flu Vaccination Programme. They will continue to receive the vaccination through their usual primary care provision.

This service is the fifth advanced service in the English CPCF. Immunisation is one of the most successful and cost-effective health protection interventions and is a cornerstone of public health. High immunisation rates are key to preventing the spread of infectious disease, complications and possible early death among individuals and protecting the population's health. For most healthy people, flu is an unpleasant but usually self-limiting disease. However, those with underlying disease are at particular risk of severe illness if they catch it. The aim of the seasonal flu vaccination programme is to protect adults who are most at risk of

serious illness or death should they develop flu, by offering protection against the most prevalent strains of flu virus

The service can be provided by any community pharmacy in England that fully meets the requirements for provision of the service, and has notified NHS England of their intention to begin providing the service by completing a notification form on the NHS Business Services Authority (NHSBSA) website

6.1.2.6. Hypertension support and case finding service

In supporting people who already have high blood pressure, community pharmacy-based initiatives are particularly effective in reducing systolic blood pressure. [8][9][10] High blood pressure is a major risk factor for cardiovascular disease and stroke. Yet data has shown a high percentage of undiagnosed high blood pressure in the population.

Currently there are 39 out of 45 pharmacies who offer blood pressure checks. Community pharmacies can play an effective and cost-effective role in both opportunistic screening^{[11][12]} and management of high blood pressure.^{[13][14][15][16][17][18][19]} This is especially effective when done as part of a wider multidisciplinary team collaborative.^{[20][21]} Such collaborative models have been recognised as of value by both the Royal College of General Practitioners and Royal Pharmaceutical Society. ^{[22}This is the case for both uncontrolled high blood pressure^[23] and when it is already well controlled.^[24] Initiatives are most cost effective when managing high risk patients.^[25]

There is also a high degree of patient satisfaction with community pharmacist-led high blood pressure management programmes. [26][27][28] This is especially so amongst those with long term conditions, where a long term relationship underpins high levels of engagement. [29] There are opportunities to expand this role beyond medicines advice and adherence to the inclusion of dietary advice. This should focus on preventing or treating high blood pressure through reducing sodium (salt) intake, as part of a comprehensive approach to improving outcomes. Support and training is needed to do this. [30]

In regards of 'case finding', in February 2019, as part of the Cardiovascular Disease (CVD) Prevention System Leadership Forum, NHS England (NHSE) published new national ambitions for the detection and management of high-risk conditions.

The ambition for hypertension is that 80% of the expected number of people with high blood pressure (BP) are detected by 2029, and that 80% of the population diagnosed with hypertension are treated to target levels of BP.

At the time of publication of the NHS Long Term Plan, NHSE and Public Health England (PHE) estimated that fewer than 60% of people with hypertension had been diagnosed, with an estimated 5.5 million people having undiagnosed hypertension across the country.

The Community Pharmacy Hypertension Case-Finding Advanced Service has been added to the NHS Community Pharmacy Contractual Framework (CPCF) as part of year three of the five-year CPCF deal. The service will support the NHS Long Term Plan ambitions for prevention of cardiovascular disease.

There are two stages to the service - the first is identifying people at risk of hypertension and offering them blood pressure measurement (a 'clinic check'). The second stage, where

clinically indicated, is offering ambulatory blood pressure monitoring (ABPM). Patients identified with high or very high blood pressure will be referred to their general practice.

The service aims to:

- Identify people with high blood pressure aged 40 years or older (who have previously not had a confirmed diagnosis of hypertension), and to refer them to general practice to confirm diagnosis and for appropriate management;
- At the request of a general practice, undertake ad hoc clinic measurements and ABPM;
 and
- Provide another opportunity to promote healthy behaviours to patients.

The service will support the work that both general practices and wider Primary Care Network (PCN) teams will be undertaking on CVD prevention and management, under changes to the PCN Directed Enhanced Service which **commenced on 1**st **October 2021.**

Contractors opting to provide the service must undertake both stages of it, where clinically required, i.e., it is not possible to just undertake clinic BP readings and not ABPM. 37 pharmacies are currently signed up to the national hypertension case finding service.

6.1.2.7. Stop smoking

The 5-year Community Pharmacy Contractual Framework (CPCF) agreement reached in July 2019 included the proposal that stop smoking support for those beginning a programme of smoking cessation in secondary care and referred for completion in community pharmacy should be piloted.

NHSE have piloted the service in several hospitals and following the initial findings of the pilot, the Department of Health and Social Care (DHSC) and NHSE proposed the commissioning of a new stop smoking service, as an advanced service, in the year three negotiations. This pilot ran from 14th September 2020 to 31st January 2022.

Patients admitted to hospital will be offered smoking cessation support during their admission and, upon discharge, will receive a referral to a community pharmacy of choice for continuing treatment, advice and support with their attempt to quit smoking.

Current smoking cessation services exist in secondary care, primary care and community services. This service aims to address the gap in the handover between secondary care and primary care, testing a model for transferring the care and creating capacity in primary care with a service commissioned through community pharmacy.

This service enables NHS trusts to refer patients discharged from hospital to a community pharmacy of their choice to continue their smoking cessation care pathway, including providing medication and behavioural support as required; in line with the NHS Long Term Plan care model for tobacco addiction.

Only patients who have been referred during their discharge from secondary care are eligible to receive advice and treatment under this service.

An electronic transfer of data to support the referral will be sent from secondary care to a participating local community pharmacy.

Patients who wish to consult another healthcare provider for smoking cessation support are still free to do so. Patients being referred through this pathway have already agreed to be

referred to community pharmacy. 20 pharmacies are currently signed up to deliver the smoking cessation service.

Information on these services downloaded 12/11/21 from:

https://psnc.org.uk/services-commissioning/advanced-services/stop-smoking-advanced-service/

and

https://www.nhsbsa.nhs.uk/pharmacies-gp-practices-and-appliance-contractors/dispensing-contractors-information/smoking-cessation-referral-secondary-care-community-pharmacy-service-pilot

6.1.3. Enhanced services

Enhanced services are those commissioned, developed and negotiated locally based on the needs of the local population. Enhanced services are commissioned by NHSE either directly or on behalf of other organisations such as local authority public health teams or clinical commissioning groups. The PNA will inform the future commissioning need for these services. The term local enhanced services can only be used to describe services commissioned by NHSE.

6.1.4. Antiviral stock holding service

This is specifically (although not exclusively) to support the patient pathway for access to antiviral medication to protect patients exposed to flu or flu-like illness in an institution / care setting - providing accommodation and care for people who are unable to look after themselves (e.g. care home).

Following declaration of an outbreak of flu or ILI in a care setting, Oseltamivir (Tamiflu) medication in specified amounts and dosages are expected to be in stock for dealing with public health emergencies. The stock is accessed via the (newly created) ICS prescribing arrangements to provide prescriptions for affected patients or residents in the case of a flu outbreak.

The pharmacy dispenses against these prescriptions and will arrange (where required) to have the stock delivered or couriered to the care home. Medication should be administered within 48 hours of a confirmed outbreak and as such this courier arrangement is to facilitate supply should the care home have difficulty in accessing the pharmacy. The pharmacies are available 365 days a year and their opening hours are published as part of the NHS England rota arrangements.

Outside of bank holidays or weekends the care homes normal dispensing pharmacy may easily be able to furnish such prescriptions within the defined timescales. As such this arrangement is designed to support the periods where access to the care homes pharmacy may be more difficult e.g. bank holidays or weekends.

6.2. Locally commissioned services

Under the current regulations, 'locally commissioned services' may still be developed and negotiated based on the needs of the local population. These services can be commissioned from a pharmacy by the Local Authority Public Health Team (LAPHT), ICS and NHS trusts. Both community NHS trusts and secondary care NHS trusts (hospital trusts) may commission

services from community pharmacists. These services (under the older regulations) also used to be called "enhanced".

It is possible for neighbouring organisations to commission similar services from pharmacies at differing remuneration rates or using different service specifications / patient group directions. This is because financial / commissioning arrangements for services are based on local negotiation and are dependent on available resources as well as local need. This does, however, lead to duplication of effort for commissioning staff and difficulties for locum pharmacists working across local authority or ICS boundaries. Wherever possible, commissioners are advised to work together to eliminate such anomalies and provide continuity of patient care across local boundaries.

The continuity of local service provision is often difficult for contractors to achieve as individual pharmacists/locums who are accredited to provide these services may move around, thus gaps in service can appear, especially if training isn't available for new staff. This should be addressed by both the contractors and commissioners but may result in some of the information in this document relating to local service provision being subject to change. This has improved with self-declaration of competency.

Pharmacy based locally commissioned services will vary from area to area depending on needs. In St Helens, the following are commissioned by either the ICS or LAPHT. A full list of which pharmacy is commissioned to provide which service is included in Appendix 4. Service specifications for each can be found on the LPC websiteⁱⁱⁱ:

- Minor ailment service Care at the Chemist (ICS)
- On demand availability of palliative care services (ICS)
- Minor Eye Conditions Pharmacy Service (ICS)
- Emergency Hormonal Contraception provision (LAPHT)
- Substance misuse medication services: Supervised Consumption (LAPHT)
- Substance misuse services: Needle and Syringe Programme (LAPHT)
- Smoking cessation services (CHCP): Nicotine Replacement Therapy vouchers

6.3. Funding the pharmacy contract

The essential and advanced services of the community pharmacy contract are funded from a national 'Pharmacy Global Sum' agreed between the PSNC and the Treasury. This is divided up and devolved to NHSE as a cash-limited budget which is then used to reimburse pharmaceutical service activity as per the Drug Tariff (www.drugtariff.com). Funding for locally commissioned services is identified and negotiated from commissioners' own budgets.

6.4. Community pharmacy contract monitoring

6.4.1. National contract

NHSE requires all pharmaceutical service providers to meet the high standards expected by patients and the public. All pharmacies are included within a programme of contract monitoring visits as independent providers of services provided under the national pharmacy contract. The delivery of any locally commissioned enhanced services is also scrutinised.

As stated within the NHS review 2008,^[31] high quality care should be as safe and effective as possible, with patients treated with compassion, dignity and respect. As well as clinical quality

https://psnc.org.uk/halton-st-helens-and-knowsley-lpc/services/services-commissioned-within-halton/public-health-services-in-halton/

and safety, quality means care that is personal to each individual. This statement is as meaningful to pharmacies as to other NHS service providers and is the principle that NHSE adopts when carrying out the community pharmacy contract monitoring visits for essential, advanced services and locally commissioned enhanced services.

The community pharmacy contract assurance process follows a structured sequence of events including:

- A rolling programme of pre-arranged visits to pharmacies for observation of processes and procedures, and a detailed interview with the pharmacist in charge and support staff
- Self-assessment declarations
- Scrutiny of payment submission processes
- Scrutiny of internal processes for confidential data management
- Recommendations for service development or improvement
- Structured action plan with set timescales for completion

In addition to the structured process outlined above, NHSE will also take account of the voluntary submission of the findings from the annual community pharmacy patient questionnaire that is undertaken by the pharmacy contractor, as well as any patient complaints relevant to pharmacy services. In cases where the professional standards of an individual pharmacist are found to fall below the expected level, NHSE will work with the relevant professional regulatory body such as the General Pharmaceutical Council to ensure appropriate steps are taken to protect the public.

6.4.2. Locally commissioned public health services

St Helens Borough Council has developed a provider assessment process to support the commissioning of locally commissioned public health pharmacy services. The council supports the local provision of:

- Emergency Hormonal Contraception (EHC)
- Smoking Cessation Services
- Nicotine Replacement Therapy (NRT)
- Supervised Consumption
- Needle and Syringe Programme
- Supply of vitamin D support

Pharmacies seeking to provide any of the above services need to contact Public Health to express their interest. They must also complete all of the relevant qualifications / training to deliver these services and submit a self-declaration of competency. They then sign an agreement.

Services are monitored on a monthly basis using an electronic reporting tool and quality visits are conducted to premises on at least an annual basis.

6.4.3. Locally commissioned ICS services

NHS St Helens ICS commissions three local services:

- Minor Ailments Service Care at the Chemist
- On-demand availability of Palliative Care Medicines
- Minor Eye Conditions Pharmacy Service

As with the public health commissioned services, pharmacists must complete all the relevant qualifications and/or training to deliver these services.

Pharmacies seeking to provide any of the above services need to contact the Medicines Management Team at the ICS. They must also complete all of the relevant qualifications and/or training to deliver these services. Services are monitored on a regular basis using an electronic reporting tool or via monthly stock checks, communication with providers and feedback from patients and healthcare professionals. It is hoped that through the integrated 'place' working that is now being progressed that the NHS can work with the Local Authority Public Health Team to review the monitoring and procurement process to ensure it is robust.

7. Overview of current providers of pharmaceutical services

7.1. Community pharmacy contractors

Community pharmacy contractors can range from individuals who independently own one or two pharmacies to large multinational companies. St Helens has 46 "pharmacy contractors" who between them operate out of a total of 46 community pharmacy premises. The population of the area is 181,095^{iv} which equates to approximately one pharmacy for every 3,937 residents (the England average is 5,893 people per pharmacy). However, the number of patients per pharmacy does not necessarily relate to adequacy of service provision as multiple factors are involved such as location, access etc.

Every pharmacy premises must have a qualified pharmacist available throughout all its contractual opening hours, to ensure services are available to patients. In general, pharmacy services are provided free of charge, without an appointment, on a "walk-in" basis. Pharmacists dispense medicines and appliances as requested by "prescribers" via both NHS and private prescriptions, including vets' prescriptions. In terms of the type of community pharmacies in St Helens there are:

- 40 delivering a minimum of 40 hours service per week
- 6 delivering a minimum of 100 hours service per week

Further details of community pharmacies operating in St Helens can be found in section 8.1 of this Pharmaceutical Needs Assessment.

7.2. Appliance contractors

These cannot supply medicines but are able to supply products such as dressings, stoma bags, catheters etc. Currently St Helens does not have an appliance contractor physically located within its area, but patients can access services from appliance contractors registered in other areas, for example there is an appliance contractor based in Liverpool with three premises.

7.3. Local Pharmaceutical Services (LPS)

This is an option that allows commissioners to contract locally for the provision of pharmaceutical and other services, including services not traditionally associated with pharmacy, within a single contract. Given the different local priorities, LPS provides commissioners with the flexibility to commission services that address specific local needs which may include services not covered by the community pharmacy contractual framework. There are currently no LPS contracts in St Helens.

_

iv 2020 Mid-year estimates, Office of National Statistics

7.4. Acute hospital pharmacy services

The main hospital trust within the St Helens catchment area is St Helens and Knowsley Teaching Hospitals NHS Trust (the Whiston site being located in Knowsley). This hospital trust has pharmacy departments whose main responsibility is to dispense medications for use on the hospital wards for in-patients and during out-patient clinics.

There is also a pharmacy in Newton Hospital however this is a community pharmacy and does not supply medicines to the hospital.

7.5. Mental health pharmacy services

Mersey Care is the main provider of community mental health services in the borough. They employ pharmacists to provide clinical advice within their specialist areas.

7.6. GP out of hours services and urgent care centres

There are currently two providers of out of hours (OOH) services; these are St Helens Rota (Based in St Helens) covering 22 practices from their base at Albion Street and PC24 (based in Wavertree and Lowe House HCRC) covering the remaining 9 practices.

There is currently one out of hours GP service operating from two sites, Albion Street Clinic and Taylors Haydock. During normal pharmacy opening hours, patients attending these sites, who subsequently require a medicine to be dispensed, are provided with a prescription to take to a local community pharmacy. During evenings and weekends, where pharmacy services may be more limited, patients are provided with pre-packaged short courses of medication directly. By default, this service operates a limited formulary (a list of approved medications) and tends to provide medications needed for immediate, acute use e.g. courses of antibiotics or short-term pain relief.

The St Helens Urgent Treatment Centre (UTC) is located at Millennium Centre, Corporation Street, St Helens, WA10 1HJ. It is open 365 days a year from 07:00 – 22:00 (Mon-Sat) and 09:00 – 22:00 (Sundays and Bank Holidays). Patients can attend this centre and can be seen for urgent injuries or illnesses. There is also provision for medication deemed necessary as a result of treatment. Access to mediation is via a Patient Group Directive, Patient Specific Direction or via a prescription to take to their local pharmacy. This will depend on the nature of the problem and the medication required.

7.7. Bordering services / Neighbouring providers

The population of St Helens can access services from pharmaceutical providers not located within the local authority's own boundary. When hearing pharmacy contract applications, or making locally commissioned service decisions, the accessibility of services close to the borders will need to be considered. Figure 31 within this document illustrates pharmacy locations outside of the borough within a 5 kilometre radius. For further information on such services, please refer to the relevant neighbouring Health and Wellbeing Boards' PNAs.

8. Pharmacy premises and workforce

8.1. Pharmacy locations and level of provision

As of 2022, there are 45 community pharmacies in St Helens of which six are contracted to open 100 hours a week. See Figure 23 and Appendix 3 for further location detail.

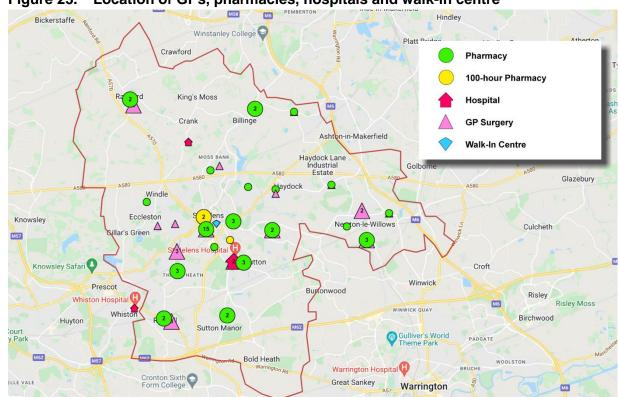


Figure 23. Location of GPs, pharmacies, hospitals and walk-in centre

Source: Pharmacy consultation questionnaire

Pharmacies in St Helens are generally located in areas of high population or in areas where there is a high footfall of people i.e. the Town Centre or the retail park.

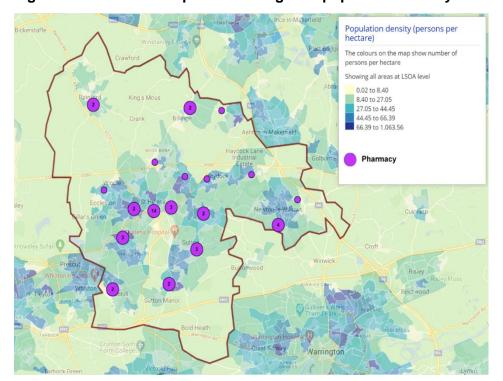


Figure 24. Location of pharmacies against population density

Source: Office for National Statistics (ONS), 2020

According to the National Pharmacy Association (2014), there is a greater density of pharmacies in more deprived areas. Figure 26 illustrates that there are areas in the borough with less pharmacies (i.e. Bold and Haydock); however, this is due to the low population density in those areas.

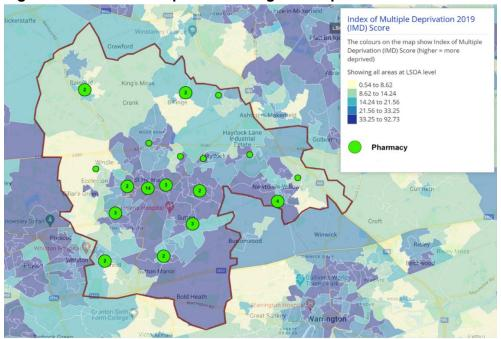


Figure 25. Location of pharmacies against deprivation

Source: Ministry of Housing Communities and Local Government (MHCLG) (https://www.gov.uk/government/statistics/english-indices-of-deprivation-2019)

8.1. Pharmacy opening hours, including out-of-hours and 100-hour pharmacies

Whilst most people will visit a pharmacy during the 9am to 6pm period, Monday to Friday, following a visit to their GP or another healthcare professional, there will be times when people will need or choose to access a pharmacy outside of those times. This may be to have a prescription dispensed after being seen by the out of hours GP service, or to collect dispensed items on their way to or from work or it may be to access one of the other services provided by a pharmacy outside of a person's normal working day.

In general, there is an adequate level of extended opening hours from pharmacies in St Helens; during the week, 37% (n=17) of pharmacies open before 9am and/or after 6pm (a slight increase from the previous PNA where it was 33%). At the weekend, 37% (n=17) of pharmacies are open on a Saturday and 13% (n=6) open on a Sunday (this is a smaller proportion compared to the previous PNA where 65% were open on Saturdays and 20% were open on Sundays).

In terms of out of hours access for St Helens residents, as outlined in Table 4, four pharmacies are open before 8am, 14 after 6pm and seven after 8pm. There are five which are open after 10pm. A total of 26 pharmacies are open on a Saturday, and of these, 12 are open in the afternoon (after 1pm) and six are open on a Sunday. Figure 26 illustrates pharmacy locations according to opening times against St Helens population density.

Table 4. Number and percentage of pharmacies in St Helens according to opening times

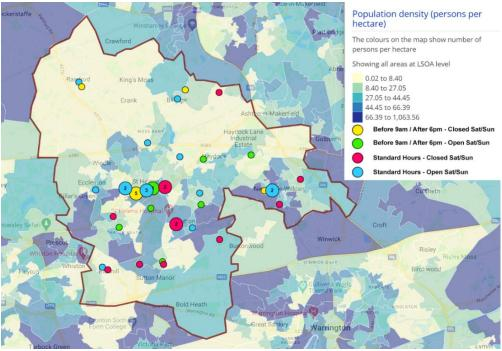
Opening times	No. of pharmacies	Percentage (%) of pharmacies		
Before 8am	4	9		
After 6pm	14	31		
After 8pm	7	16		
After 10pm	5	11		
Saturday	26	58		
Saturday afternoon (after 1pm)	12	27		
Sunday	6	13		

The patient and public engagement survey for St Helens showed that of those who recently used a pharmacy, Saturday was the most frequent day (39%, *n*=13 out of 33 respondents), and that during the morning was the most popular time (36%, n=12 out of 33 respondents).

The survey also revealed that in St Helens, 84% of people were satisfied with the opening hours of their pharmacy (110 respondents out of 131 who answered). Of the 16% (n=21) who were unsatisfied, eight individuals noted that a lack of weekend service was the reason for their dissatisfaction.

People were asked if they could remember a time when they had any problems finding a pharmacy to get medicines dispensed, to get advice or to buy medicines; 87% of people (n=117 out of 134) said they had not had any problems. Of those who said yes (13%, n=17), 67% stated they were trying to get medication on a prescription. When asked what the problem was with finding a pharmacy, the medicine being out of stock was a common response (n=10), and opening hours was an issue for three people.

Figure 26. Pharmacy opening times and population density



Source: 2020, Office for National Statistics (ONS)

(https://www.ons.gov.uk/people population and community/population and migration/population estimates/bulletins/annual midyear population estimates/latest)

8.3. Accessibility of pharmacy

The majority of pharmacies in the borough are close to a bus stop or train station, suggesting that the locations are accessible. Data from the pharmacy consultation reveals that 82% (n=31) are within 100m of a train station or bus stop, and 18% between 100m and 500m. Almost three quarters (71%) of people responding to the public consultation stated they use a car to travel to a pharmacy and 26% walk.

Data from the SHAPE Place Atlas shows that in St Helens, 110,496 people reside within a 9 minute walk to their nearest pharmacy, this is 61% of the St Helens population (Figure 27).

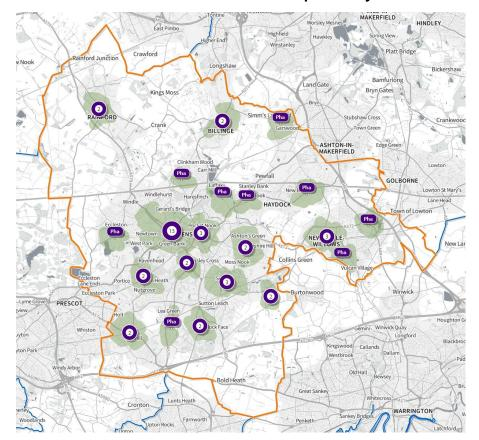
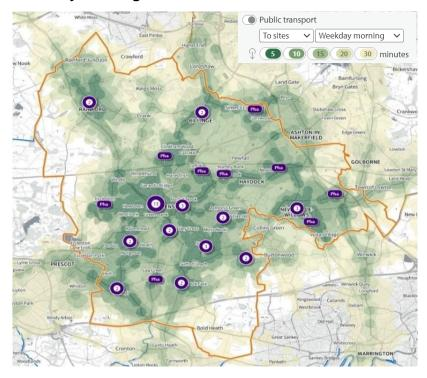


Figure 27. Areas within a 9-minute walk to nearest pharmacy in St Helens

Source: SHAPE Atlas

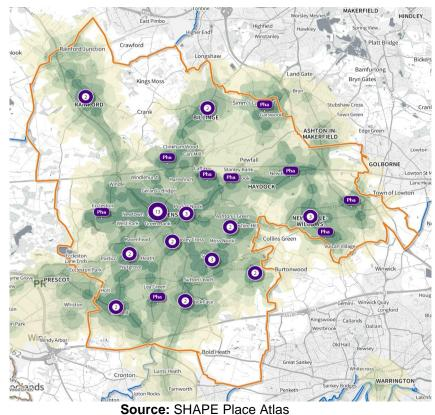
The SHAPE Place Atlas data also shows how most areas within the borough can access a pharmacy within 30 minutes using public transport on a weekday morning and weekend morning (Figure 28 and Figure 29).

Figure 28. Areas within a 30 minute journey to nearest pharmacy using public transport on a weekday morning



Source: SHAPE Place Atlas

Figure 29. Areas within a 30 minute journey to nearest pharmacy using public transport on a weekend morning



8.4. Access for people with a disability and/or mobility problem

As of January 2022, there were 12,860 people receiving a personal independence payment (PIP; previously disability living allowance) in St Helens; this equates to 7% of the population. In St Helens, there is a greater proportion of people claiming PIP than the Great Britain and North West averages (4% and 6% respectively) indicating the requirement for adequate facilities for disabled people using pharmacy services across the borough³². In addition, results from the public survey showed that 21% (n=24) considered themselves 'disabled', and of those 41% (n=12) reported that they had a physical disability.

Of the 38 pharmacies responding to the survey, the majority of pharmacies (92%) have an entrance to their pharmacy which is suitable for unaided wheelchair access, 66% have premises which have designated disabled parking and 89% of pharmacies stated that all areas of their pharmacy floor is accessible by wheelchair.

Furthermore, pharmacies have made adjustments to their premises and services to accommodate for a large scope of impairments; 71% (n=27) of pharmacies offer large print labels and leaflets, 45% (n=17) of pharmacies have a hearing loop and 26% (n=10) of pharmacies have automatic door assistance; other facilities offered by St Helens community pharmacies include a sign language service, front door bell and disabled toilet facilities.

8.5. Access for clients whose first language is not English

In the 2011 census, 414 people in St Helens stated that they cannot speak English well or at all suggesting that for some communities, assistance with language translation may be required. As of 31st December 2021, there were 273 asylum seekers in receipt of support from St Helens local authority. The level of spoken English that this population has is unknown.

All pharmacies have access to 'Language Line' to support those whose first language is not English (58%, n=22). There are 11 (29%) pharmacies that have staff who can speak foreign languages, including Polish, French, Spanish, Punjabi and Urdu. Furthermore, 45% (n=17) of pharmacies stated they offer services such as interpreters and language lines (NHS direct translation service).

8.6. Pharmacy consulting rooms

All but one pharmacy (a distance selling pharmacy) in St Helens (97%, n=37) provide an onsite consultation area, with 84% (n=32) having an area that is also accessible for wheelchair users. All those with a consultation area state that they are in private areas. There are 10 pharmacies (26%) that are willing to provide consultations off site such as in a patient's home.

Half (50%, n=19) of all pharmacies have handwashing facilities in the consultation area, and 21% (n=8) have access to toilet facilities.

The public consultation revealed that 46% of people who had a recent consultation with a pharmacist (n=28) had the consultation in a separate room.

Consideration must also be given to individuals who may require a consultation with a pharmacist of the same sex; in St Helens, 66% (n=25) of pharmacies are able to provide advice and support if a customer wishes to speak to a person of the same sex at all times and 26% (n=10) can provide by arrangement.

8.7. Prescription records

To help patients collect their prescriptions, the Electronic Prescription Service (EPS) is available in all St Helens community pharmacies. This service enables prescriptions to be sent electronically from the GP surgery to the pharmacy and then on to NHS Prescription Services for payment.

Pharmacies also use electronic systems to maintain patient records. All prescriptions dispensed are recorded on the Patient Medication Records (PMR), so that the pharmacy maintains a complete dispensing record to enable safety checks to be made for interactions with other medicines, allergies etc.

In addition to the PMR, pharmacies have access to the Summary Care Record (SCR) system. The SCR is an electronic summary of key health information. A patient's SCR will contain essential information about any medicines, allergies and adverse reactions derived from their GP record. Where a patient and their doctor wish to add additional information to the patient's Summary Care Record, this may be added with the explicit consent of the patient. The SCR is also used in several care settings including GP surgeries, out of hours, emergency departments, acute admissions wards, ambulance trusts and walk-in centres.

8.8. Prescribing rates

In St Helens, the prescribing rate of all medicines and appliances (excludes dental prescriptions and items prescribed in hospitals) in 2020/21 was 24,616 items per 1,000 population; the highest when compared with neighbouring CCGs (now part of NHS Cheshire and Merseyside) and higher than the England average of 16,680 per 1,000 (see Figure 30).

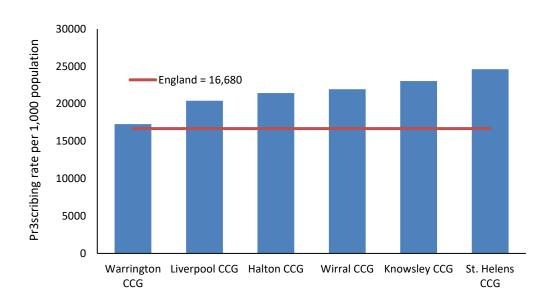


Figure 30. Prescribing rate per 1,000 population, 2020/21

Source: Practice Prescribing Dispensing Data, NHSBA

The average number of items prescribed per patient has been increasing slightly in recent years, and data for 2021-22 reveals that in St Helens, it is 25.556 items per patient by year (Table 5). Between 2018/20 and 2020/21, a 4.2% increase in the number of prescriptions was seen in St Helens (Table 5).

Table 5. Average number of prescription items per patient

NHS CCG	2018-19	2019-20	2020-21	2021/22
HALTON CCG	21.872	22.499	21.994	22.605
KNOWSLEY CCG	25.251	25.425	24.891	24.915
LIVERPOOL CCG	21.568	21.674	21.336	21.358
ST HELENS CCG	25.086	25.900	25.162	25.556
WARRINGTON CCG	17.567	17.915	17.705	18.033
WIRRAL CCG	22.295	22.962	22.635	23.450

Source: Commissioning Support Unit (Midlands and Lancashire)

Table 6. Growth in items per patient

NHS CCG	Increase in items year on year			
NIIS CCG	2019/20 cf 2018/19	2020/21 cf 2019/20	2021/22 cf 2020/21	
WARRINGTON CCG	1.98%	-1.17%	1.85%	
LIVERPOOL CCG	0.49%	-1.56%	0.11%	
HALTON CCG	2.86%	-2.24%	2.78%	
WIRRAL CCG	2.99%	-1.43%	3.60%	
KNOWSLEY CCG	0.69%	-1.75%	-0.26%	
ST HELENS CCG	3.24%	-2.85%	1.56%	

Source: Commissioning Support Unit (Midlands and Lancashire)

When looking at the type of prescriptions in 2020/21, those for the cardiovascular system were the most common in St Helens (31.1%) with the central nervous system being the next biggest reason for a prescription (25.9%). These combined account for half of all prescriptions (56%). See Table 7 which also outlines a comparison to Cheshire and Merseyside and England.

Table 7. Number and percentage of prescription items by chapter name, in St Helens, Cheshire and Merseyside and England (2020/21)

Chapter Name	St He	St Helens		Cheshire & Merseyside		England	
	Items	%	Items	%	Items	%	
Cardiovascular System	1,406,120	31.1%	16,210,945	28.2%	329,504,120	29.7%	
Central Nervous System	1,169,656	25.9%	12,432,478	21.6%	218,985,397	19.7%	
Gastro-Intestinal System	487,951	10.8%	5,758,461	10.0%	103,955,542	9.4%	
Endocrine System	427,747	9.5%	5,192,824	9.0%	114,563,896	10.3%	
Respiratory System	373,762	8.3%	4,073,436	7.1%	72,327,794	6.5%	
Nutrition and Blood	287,481	6.4%	3,482,551	6.1%	59,693,881	5.4%	
Musculoskeletal and Joint Diseases	130,965	2.9%	1,482,319	2.6%	29,107,687	2.6%	
Infections	128,778	2.9%	1,752,334	3.0%	34,144,770	3.1%	
Obstetrics, Gynaecology and Urinary-Tract Disorders	123,141	2.7%	1,472,643	2.6%	30,870,368	2.8%	
Skin	109,432	2.4%	1,478,213	2.6%	25,639,413	2.3%	
Appliances	107,991	2.4%	1,349,698	2.3%	30,682,898	2.8%	
Eye	63,128	1.4%	748,205	1.3%	16,240,071	1.5%	
Immunological Products and Vaccines	42,913	1.0%	622,712	1.1%	12,997,227	1.2%	
Ear, Nose and Oropharynx	42,757	0.9%	534,593	0.9%	10,117,894	0.9%	
Dressings	37,375	0.8%	177,380	0.3%	5,830,691	0.5%	
Stoma Appliances	28,849	0.6%	279,651	0.5%	6,604,644	0.6%	
Malignant Disease and Immunosuppression	14,855	0.3%	198,160	0.3%	4,639,111	0.4%	
Anaesthesia	8,893	0.2%	99,494	0.2%	1,325,690	0.1%	
Incontinence Appliances	8,031	0.2%	89,793	0.2%	2,342,126	0.2%	
Other Drugs and Preparations	3,491	0.1%	59,787	0.1%	1,013,900	0.1%	
Preparations Used in Diagnosis	-	0.0%	2	0.0%	114	0.0%	
Total Items	4,515,365	100.0%	57,495,679	100.0%	1,110,587,234	100.0%	

Source: Medicines Management Team, NHS Cheshire and Merseyside and NHS Digital

8.9. Prescription collection and delivery services

Individuals who are unable to visit their pharmacy depend on the pharmacies' home delivery services, which help to provide medicines and appliances to vulnerable individuals or those who do not have access to a car or are unable to use public transport.

Although community pharmacies are not contracted to do so, there are 35 (92%) pharmacies who stated they have a free home delivery service, with 13 (34%) having a charge for the service. The public survey revealed that 39% (n=52) of people knew that their pharmacy had a home delivery service, whilst 54% (n=72) said that they either didn't know or hadn't used a home delivery service. There were two individuals who noted 'delivery of medications' as an additional service which they felt their pharmacy could provide.

8.10. Patient and public satisfaction with pharmacy services

Collectively the general response from the public was positive; when asked to comment on their local pharmacies, 68% (*n*=80) of respondents stated that they were satisfied with the services provided by their pharmacy, and 92% said they were satisfied with services received during the COVID-19 pandemic.

8.11. Access to and provision of community pharmacy services in local authorities bordering St Helens

St Helens borders Wigan, Warrington, Knowsley, Halton and West Lancashire. Figure 31 shows the location of pharmacies in these neighbouring local authorities and Figure 32 shows the location of pharmacies that are within a 5km boundary of St Helens. Pharmacy provision for St Helens residents living near the border of the borough is considered adequate.

Characteristics
Sending Hill
Burns bridge
Hocker Light Sends Send Sends Sends

Figure 31: Location of pharmacies in St Helens and neighbouring local authorities

Source: SHAPE Atlas

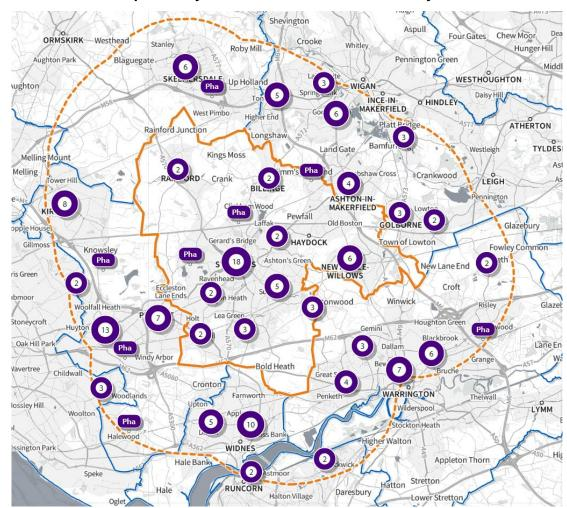


Figure 31. Out of area pharmacy locations within a 5km boundary of St Helens

Source: SHAPE Atlas

Conclusion

From the location of the pharmacy premises and the number of staff supporting this provision, the current pharmacy services across the borough are adequate to meet the needs of the residents.

9. Local priorities

The services described in this section cover those that are provided over and above the core pharmaceutical contract and therefore are either:

- Advanced services (commissioned by NHSE)
- Enhanced services (commissioned by NHSE)
- Locally commissioned services (commissioned by either the ICS or LAPHT)

This section describes how these services support the following priorities:

9.1. St Helens Borough Council

- Ensuring children and young people have a positive start in life;
- Promote good health, independence and care across our communities;
- Create safe and strong communities and neighborhoods for all;
- Support a strong, thriving, inclusive and well-connected local economy;
- Create green and vibrant places that reflect our heritage and culture; and
- Be a responsible council.

Our Borough Strategy.pdf (sthelens.gov.uk)

9.2. St Helens Cares – St Helens People's Plan 2021-2026

By 2026 we will:

Mental wellbeing

- Support people who are at risk of self-harm
- Reduce alcohol dependency in the borough
- Improve personal wellbeing in the borough

Tackling obesity

- Support healthy eating choices in the borough
- Encourage residents to lead a more active lifestyle
- Improve borough healthy life expectancy

Resilient communities

- Support people to live independently
- Reduce social isolation and loneliness
- Embed multi-sector/disciplinary team working in the four localities/networks

St Helens People's Plan 2021-2026

9.3. St Helens Place Based Partnership priorities 2021-2025

- Improve population health and healthcare;
- Tackling health inequality, improving outcomes and access to services;
- Enhancing quality, productivity and value for money; and
- Helping the NHS to support broader social and economic development.

Strategy-Document-Final-June-2021.pdf (cheshireandmerseysidepartnership.co.uk)

10. Pharmacy services that support local priorities

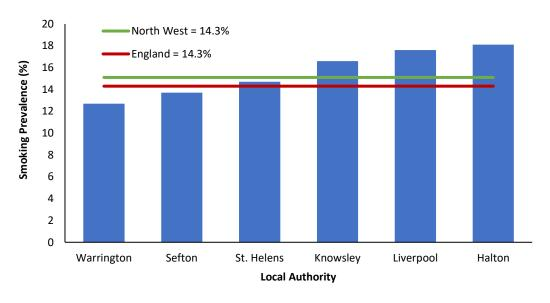
10.1. Tobacco control

Tobacco is a major risk factor for many diseases. Smoking is still the biggest preventable cause of death as half of those who smoke will die from a smoking related illness³³. Reducing maternal smoking or reducing second-hand smoking will help give every child the best start in life, providing services targeted at young people will reduce the risks for young people and supporting people with long term conditions to stop smoking will support effective management of their condition.

10.1.1. Level of need

The most recent GP patient survey for 2019-20 revealed that 14.7% of adults aged 18+ were active smokers. This was slightly higher than the national average of 14.3% but lower than the North West average of 15.1%. When compared to neighbouring boroughs, St Helens has a higher percentage of smokers than Warrington, Sefton and Wirral, however there are no statistically significant differences between the areas.

Figure 32. Smoking rates by local authority, 2019/20



Source: Fingertips, GP patient survey

Inequalities are apparent when looking at smoking rates in St Helens, with those in more deprived areas being more likely to be smokers. The NHS Merseyside Lifestyle Survey found that 50% of those who rent accommodation from the council or a housing association currently smoke compared to 17% who own their property. Half of unemployed residents in St Helens smoke and the survey showed that smokers are less likely to participate in physical activity than non-smokers. Moreover, fruit and vegetable consumption is lower in those who smoke.

As such, tobacco control has a major role to play in reducing health and social inequalities. The local authority's strategic plan is to prevent people from starting smoking, to help smokers quit smoking and to reduce exposure to second-hand smoke.

With regards to helping smokers to quit, the LAPHT commissions a range of smoking cessation services and efforts to support smokers to quit needs to be offered as part of a comprehensive tobacco control and smoking cessation plan. GP practices have been actively involved in providing this level of service.

10.1.2. Evidence of effective interventions in the community pharmacy setting

Evidence suggests that community pharmacies have a key role to play in providing brief interventions for smoking cessation. The patient history and smoking status can enable pharmacy Health Link. Training on how to match patient history and smoking status can enable pharmacy staff to tailor advice more accurately. This is based on evidence that community pharmacist smoking cessation support can have similar success rates as that of nurses but lower than that of specialist advisors. There is also some evidence that involving community pharmacy support staff in brief interventions around smoking can increase the provision and the recording of smoking status in patients' medication records. Pharmacy staff have been trained to support residents who wish to quit or reduce their smoking.

Whilst other studies show community pharmacy smoking cessation services may produce lower quit rates than group-based support, the latter are more intensive and cost more. Nevertheless, pharmacy-led smoking cessation support can have significant impact on quit rates. [43] It is important to note that assessment of pharmacy success rates need to take client demographics in to account as these may be different to those accessing the same services via other settings. [44] Both types of support are cost effective. [45][46] Quit rates will vary also depending on the number of sessions offered by the pharmacy. [47] Despite these differences, the key message remains that the evidence strongly points to community pharmacies having a key role to play in local efforts to support people to stop smoking. [48][49] Both patients and pharmacy staff view smoking cessation counselling by community pharmacy staff positively. [50]

10.1.3. Local provision

According to the pharmacy survey, in 2022 St Helens has 29 (76%) pharmacies providing smoking cessation services (out of 38 pharmacies that responded to the survey). Pharmacies offer two levels of support to those wanting to stop smoking. Furthermore, St Helens Wellbeing Service provide the Quit Buddy digital smokefree service, an alternative option for smokers which is supported by text and email instead of face-to-face support and includes access to nicotine therapies.

10.1.3.1. Stop smoking voucher dispensing service

The stop smoking dispensing service dispenses Nicotine Replacement Therapy (NRT) for vouchers issued by the specialist support service. As of April 2014, the LAPHT have opened up the NRT contracts to all pharmacies in St Helens. 40 (87%) pharmacies provide NRT by voucher (as of June 2022).

Most areas in St Helens have either availability of a stop smoking service or pharmacy provision within the area (Figure 33). The NHS drop in services have undergone a public consultation and the locations of the services have been tailored to the needs of the population in the borough. 20 pharmacies are currently signed up to deliver the nationally commissioned smoking cessation service.

M6 Smoking Prevalence Rate Rickerstaffe The colours on the map show Rate of Smoking Platt Bri Showing all areas at MSOA level 5.2 to 5.3 5.3 to 5.8 5.8 to 6.3 7.3 to 8.3 in-Makerfield Smoking cessation provision wsley Culcheth Whisto Birchwood Cronton Sixth Form College

Great Sankey

Warrington

Figure 33. Pharmacy and other smoking cessation provision against smoking prevalence levels

Conclusion

Stop smoking services are adequate via pharmacy and specialist smoking cessation services across the borough.

Sexual health

Good sexual health is important to individuals and society. It is essential that accessible, high quality services and interventions are in place to support and promote good sexual health. Improving the sexual health of the population requires measures to prevent and reduce incidences of sexually transmitted infections (STIs) and physical ill health as a result of those infections. In addition, there is the need to ensure that people, whatever their age, have the right information and support to assist them in making informed choices about relationships and sex, that they have choices about creating a family at a time that is right for them and that they stay emotionally healthy and free of discrimination.

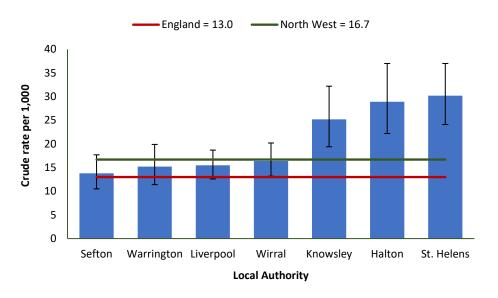
Ensuring good quality sexual health services, good access to help and advice and access to contraception will help to reduce the unintended pregnancy rate and abortion rates.

10.2.1. Level of need

10.2.1.1. Under 18 conceptions

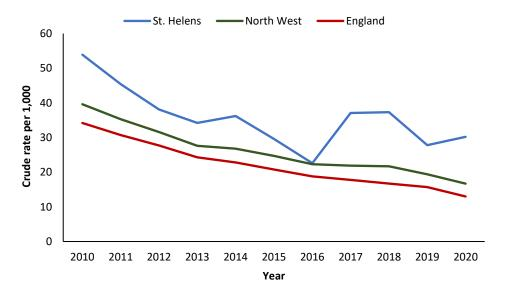
The 2020 rate of under 18 conceptions in St Helens is 30.2 per 1,000 which is statistically significantly higher than the England average of 13.0 per 1,000 and the North West average of 16.7 per 1,000. Furthermore, when compared to other local authority areas, the under 18 conception rate in St Helens is the highest in the North West region, and 2nd highest in England.

Figure 34. Under 18 conception rate 2020 (crude rate per 1,000 females aged 15-17)



Source: Office for National Statistics

Figure 35. Trend of under 18 conception rate 2010-2020 (crude rate per 1,000 females aged 15-17)

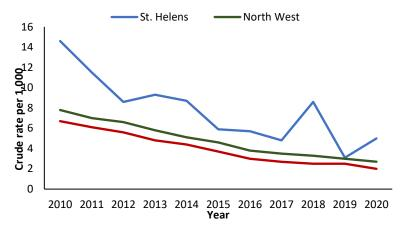


Source: Office for National Statistics

10.2.1.2. Under 16 conceptions

The 2020 St Helens rate of 5.0 conceptions per 1,000 females aged 13-15 is statistically significantly higher than the national and regional averages. The England under 16 conceptions rate for 2020 is 2.0 per 1,000 females aged 13-15 which is a slight reduction from 2.5 in 2019; The North West rate of 2.7 in 2019 compares with 3.0 in 2019.

Figure 36. Trend of rate of under 16 conceptions; annual rate per 1,000 females aged 13-15



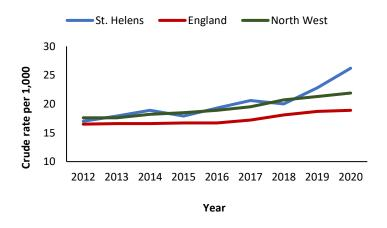
Source: Office for National Statistics

On the whole, there has been a downward trend in rates locally (an increase was observed in 2018) and it is important to bear in mind that, given the small numbers involved, local authority rates can be subject to large year on year fluctuations. The St Helens rate of 5.0 per 1,000 corresponds to 15 conceptions, a fall from a high of 47 conceptions in 2010.

10.2.1.3. Abortions

The total abortion rate in St Helens (2020) is 26.2 per 1,000, which is statistically significantly higher than the England and North West rates of 18.9 and 21.9 per 1,000 respectively. The rate in St Helens has been statistically significantly higher than the England rate for the last 5 years, and St Helens has an increasing trend.

Figure 37. Trend of total abortion rates 2012-2020 (crude rate per 1,000)

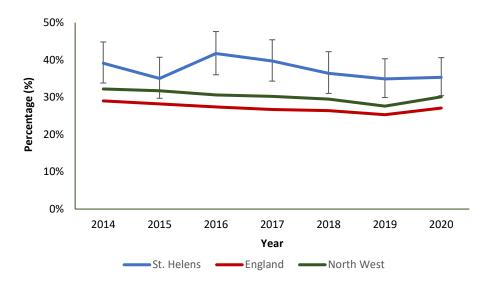


Source: Department of Health

In addition to overall abortions being higher than the national average, abortions under 10 weeks are also higher than the national and regional averages. In 2020, the proportion of abortions under 10 weeks in St Helens was 90.1%, and this compares to 88.1% and 89.8% in England and the North West respectively. The proportion in St Helens is an increase from the 2018 PNA where the most recent percentage was 73.8%. This is of note as the earlier the abortion, the lower the risk of complications.

Abortions in under 25s after a birth (35.3%) remains at a significantly higher rate than the national average (27.1%) suggesting there is still a need for post-partum contraceptives.

Figure 38. Trend of under 25s abortion after birth, 2014-2020 (percentage %)



Source: Department of Health

10.2.1.4. Sexually transmitted infections

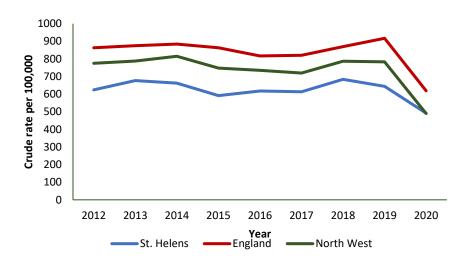
Sexually transmitted infections (STIs) are diseases that can be transmitted by unprotected sex. If left undetected and untreated, they may result in serious complications in later years ranging from infertility to cancer. Examples of STIs include gonorrhoea, chlamydia, herpes, syphilis and genital warts.

In March 2020, in response to the COVID-19 pandemic, the UK government implemented strict non-pharmaceutical interventions (NPI) in the form of national and regional lockdowns, as well as social and physical distancing measures including an emphasis on staying at home. Sexual health services in England substantially reduced capacity to deliver face to face consultations but underwent rapid reconfiguration to increase access to STI testing via telephone and internet consultations (PHE, 2021).

New STI diagnoses (excluding chlamydia)

The number of new STIs (excluding chlamydia aged <25) diagnosed has overall been decreasing over the last 9 years (2012 – 2020). In total, 554 new sexually transmitted infections (STIs) were diagnosed in residents of St Helens in 2020, giving a crude rate of 492 per 100,000 residents (compared to 619 per 100,000 in England). The decrease recorded in 2020 is a reflection of the reduction in testing across England as a result of the COVID-19 restrictions.

Figure 39. Trend of new STI diagnoses (excluding chlamydia aged <25), crude rate per 100,000 (2012-2020)

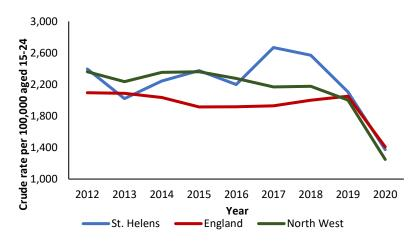


Source: Office for Health Improvement and Disparities

Chlamydia

The chlamydia detection rate for young people aged 15-24 years in St Helens, 1,373 per 100,000 in 2020, is below the national target (2,300 per 100,000 persons) and the national rate (1,408 per 100,000) for the same year. However, the decrease in the detection rate is a reflection of the reduction in chlamydia testing as a result of the COVID-19 restrictions. The 2019 chlamydia detection rate for young people in St Helens was 2,106 per 100,000, as this was a reduction from the previous two years as illustrated in Figure 40.

Figure 40. Trend of chlamydia detection rates for young people aged 15-24, 2012-2020 (crude rate per 100,000)

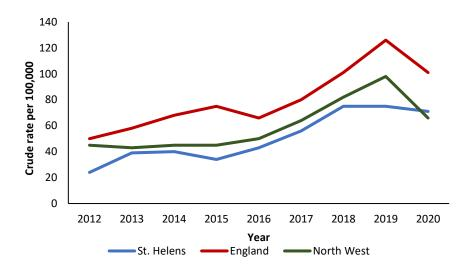


Source: Office for Health Improvement and Disparities

Gonorrhoea

The trend of the rate of gonorrhea detection has been an increasing one since 2015 in St Helens and nationally and regionally. The 2020 detection rate in St Helens is 71 per 100,000 compared to 101 and 66 per 100,000 in England and the North West respectively. The decrease in 2020 is likely to be a reflection on the reduction in testing as a result of the COVID-19 restrictions.

Figure 41. Trend of gonorrhoea diagnostic rate 2012-2020 (crude rate per 100,000)

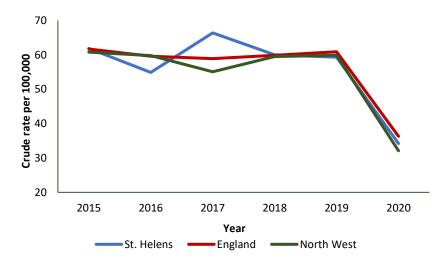


Source: Office for Health Improvement and Disparities

Genital herpes

The rate of first episode of genital herpes diagnosis in St Helens has remained fairly consistent between 2015 and 2019 (61.9 and 59.3 per 100,000 respectively) and also similar to the national and regional trend. As illustrated in Figure 42, the rates decrease in 2020, reflecting the impact of the COVID-19 restrictions. The 2020 rate for St Helens is 34.2 per 100,000 and this is lower than the England rate of 36.3 per 100,000.

Figure 42. Rate of first episode genital herpes diagnosis per 100,000 population, 2015-2020

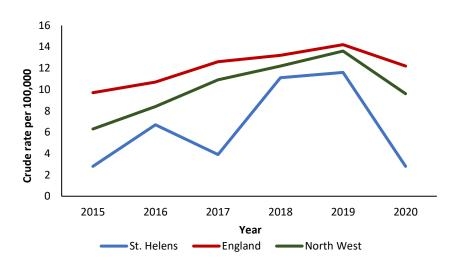


Source: Office for Health Improvement and Disparities

Syphilis 5 2 1

The rate of syphilis infections in St Helens increased from 3.9 per 100,000 in 2017 to 11.6 per 100,000 in 2019. The rate for 2020 at 2.8 per 100,000 was statistically significantly lower than the England rate of 12.2 per 100,000.

Figure 43. Trend of syphilis diagnostic rate 2012-2020 (crude rate per 100,000)



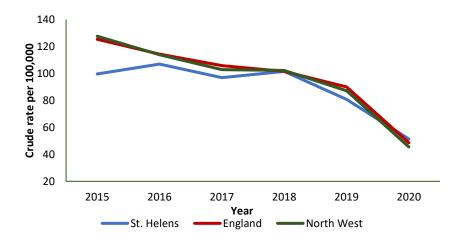
Source: Office for Health Improvement and Disparities

Genital warts

The rate of first episode of genital warts diagnosis in St Helens has followed a decreasing trend overall since 2015, in line with the trend of the national and regional rates.

The rate in St Helens reduced from 80.8 per 100,000 in 2019 to 51.4 per 100,000; however, it is likely that the COVID-19 restrictions have contributed to the decrease in diagnoses. The rate in England reduced from 90.1 to 48.6 per 100,000 between 2019 and 2020, and the North West rate reduced from 87.2 to 45.5 per 100,000 over the same period.

Figure 44. Rate of first episode genital warts diagnosis per 100,000 population, 2015-2020



Source: Office for Health Improvement and Disparities

10.2.2. Evidence of effective interventions in the community pharmacy setting

NICE (The National Institute for Health and Care Excellence) guidance on contraceptive services for young people (up to the age of 25)^[51]; key recommendations include:

- Establish collaborative, evidence-based commissioning arrangements between different localities to ensure comprehensive, open-access services are sited in convenient locations, such as city centres, or near to colleges and schools. Ensure no young person is denied contraceptive services because of where they live.
- Ensure pharmacies, walk-in centres and all organisations commissioned to provide contraceptive services (including those providing oral emergency contraception) maintain a consistent service. If this is not possible, staff should inform young people, without having to be asked, about appropriate alternative, timely and convenient services providing oral emergency contraception.
- Doctors, nurses and pharmacists should where possible, provide the full range of contraceptive methods, especially long-acting reversible contraception (LARC), condoms to prevent transmission of STIs and emergency contraception (both hormonal and timely insertion of an intrauterine device). Adequate consultation time should be set aside.
- Provide additional support for socially disadvantaged young people to help them gain immediate access to contraceptive services and to support them, as necessary, to use the services. This could include providing access to trained interpreters or offering oneto-one sessions. It could also include introducing special facilities for those with physical and sensory disabilities and assistance for those with learning disabilities.
- Ensure all young women can obtain free emergency hormonal contraception, including advance provision.
- Offer support and referral to specialist services (including counselling) to those who
 may need it. For example, young people who misuse drugs or alcohol and those who
 may have been (or who may be at risk of being) sexually exploited or trafficked may
 need such support. The same is true of those who have been the victim of sexual
 violence.
- Ensure young men and young women know where to obtain free advance provision of emergency hormonal contraception.
- In addition to providing emergency hormonal contraception, professionals should ensure that all young women who obtain emergency hormonal contraception are offered clear information about, and referral to, contraception and sexual health services.
- Encourage all young people to use condoms and lubricant in every encounter, irrespective of their other contraceptive.
- Ensure staff are familiar with best practice guidance on how to give young people aged under 16 years contraceptive advice and support. [v] Ensure they are also familiar with local and national guidance on working with vulnerable young people.

v. Department of Health (2004) <u>Best practice guidance for doctors and other health professionals on the provision of advice and treatment to young people under 16 on contraception, sexual and reproductive health</u>. London: Department of Health.

A review of the contribution of community pharmacists to the public health agenda [52] found:

- Emergency hormonal contraception (EHC) can be effectively and appropriately supplied by pharmacists
- Pharmacy supply of EHC enables most women to receive it within 24 hours of unprotected intercourse
- Community pharmacies are highly rated by women as a source of supply and associated advice for EHC on prescription, by Patient Group Directions (PGDs), or over the counter (OTC) sales
- 10% of women choose pharmacy supply of EHC in order to maintain anonymity
- Pharmacists were positive about their experience of providing emergency hormonal contraception through PGDs and over-the-counter sales
- The role of pharmacy support staff in provision of EHC services is reported by pharmacists to be important

There is support from both customers and pharmacists for the provision of a wider range of sexual health services beyond EHC, including short supply progesterone-only pill^{[53][54]} and progestogen only injections^[55] to ensure ease of access to effective contraception as well as chlamydia screening.^[56] In particular, pharmacy-based EHC consumers are at high risk of chlamydia and would be willing to accept a chlamydia test from the pharmacy.^[57]

10.2.3. Local provision

10.2.3.1. Teen Advice Zone (TAZ)

The TAZ Outreach Team, part of the NHS Sexual Health Service, provide a confidential sexual health and wellbeing service to young people across the borough in a range of venues including schools, colleges, training providers and supported housing projects.

The team supports young people on an individual, group and drop-in basis to:

- Improve sexual health and wellbeing
- Choose healthy relationships
- Prevent early parenting
- Gain confidence to access services (the team will support young people to access medical or other health services in order to ensure that their health and wellbeing needs are being met)
- Increase young people's resilience
- Provide free training, advice and guidance to professionals, parents and carers on sexual health and the law, consent, top tips to talk to teens, pornography and online safety, sex, drugs and risk control. Bespoke training can also be delivered on request.

In addition to school and community-based drop-ins, the TAZ Outreach Team operate five non-clinical drop-in sessions per week at the TAZ Clinic (based in The Millennium Centre). This includes providing condoms, pregnancy testing, screening, advice and information, signposting to key services and pregnancy choices support.

The TAZ Outreach Team is based at Fingerpost Health Centre and are currently part of the Health Improvement Team for Sexual Health.

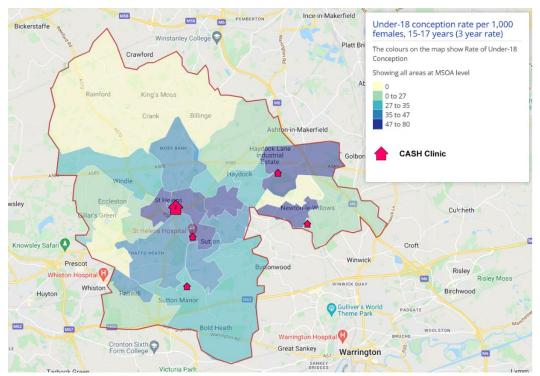


Figure 45. CASH clinics against teenage conception rates by ward, 2016-2018

Source: Office for National Statistics, 3-year rate (2016-2018)

10.2.3.2. Contraceptive and Sexual Healthcare services (CASH)

Contraceptive and Sexual Healthcare services (CASH) deliver clinics within the community to provide contraception advice, support and interventions alongside STI advice, testing and treatment of symptomatic but uncomplicated infections in men (excluding MSM) and women (exclusions apply). In addition, the service is also responsible for sexual health improvement and primary prevention. This is delivered by the Health Improvement Team and includes delivery of training, events and promotional materials and the development and updating of the St Helens branded website 'www.getiton.org.uk'. The service also supports the pharmacy Emergency Hormonal Contraceptive scheme with condoms and leaflets.

In 2020/21, there were 10,449 consultations carried out at sexual health clinics in St Helens.⁵⁸ The percentage of new patients presenting for contraception that accept Long Acting Reversible Contraception (LARC) is 43.5%.

10.2.3.3. Emergency Hormonal Contraception (EHC)

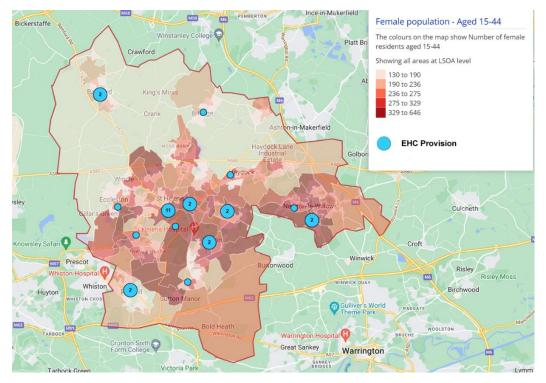
Across St Helens, EHC is provided by a host of providers at different times:

- Pharmacy under patient group direction (locally enhanced service)
- GPs
- Walk-In Centre
- A&E
- Community sexual health services
- School nursing (within five high schools and two pupil referral units)

Just over half (n=25) of pharmacies provide EHC as a locally commissioned service; this includes two 100 hour pharmacies (as of June 2017). Pharmacists must be accredited to provide the service; the pharmacist also provides advice and signposting in respect of contraception and sexual health and those in the 15-24 year old age group can be offered a

chlamydia screening test. Pharmacies providing EHC can signpost people to other sexual health services where there are specialists who can provide a full range of sexual health services. These pharmacies are mapped in Figure 46.

Figure 46. Locations with EHC provision against number of female residents aged 15-44



Source: Office for National Statistics, 2020

The number of EHC consultations by commissioned pharmacies is greatest in areas in which there is a high population of women aged 15-44 years. It appears that the Town Centre is the most common location for people to seek help.

Ince-in-Makerfield M6 Female population - Aged 15-44 The colours on the map show Number of female residents aged 15-44 Showing all areas at LSOA level 130 to 190 190 to 236 236 to 275 275 to 329 in-Makerfield EDGE GREEN 1 - 9 Consultations 10 - 50 Consultations Up to 400 Consultations Culcheth Safari 🚺 Winwick Whisto Birchwood Huyton Warrington Hosp Cronton Sixth Form College Great Sankey Warrington

Figure 47. Number of EHC consultations in 2021/22 by pharmacy against population density of females aged 15-44.

Source: Office for National Statistics, 2020

A recent pilot study (NHS Community Pharmacy Contraception Pilot) was undertaken in 2022. The aim of the pilot was to create more capacity in primary care and sexual health clinics by allowing oral contraception access to be available through a community pharmacy. This is to relieve the burden on wider primary care and sexual health clinics and provide improved access for patients. It showed that community pharmacists supported people by undertaking a clinical conversation about the contraceptive pill.

In Tier 1 of the pilot, the pharmacy will conduct a clinical check for people who need a repeat prescription of their regular oral contraceptive pill and, if clinically appropriate, provide a repeat supply. In Tier 2 of the pilot, the pharmacy will conduct a clinical check for people who request the initiation of an oral contraceptive pill and, if clinically appropriate, make a supply.

In both tiers, community pharmacists will offer to discuss alternative contraceptive methods and share information about how a person could change to a new method. People who wish to consult another healthcare provider for contraception support still can. People being referred to this service will have already agreed to be referred to a community pharmacy. The outcomes from this trial should be appraised and its applicability should be reviewed.

Conclusion

Emergency Hormonal Contraception (EHC) is accessible throughout the borough, however there is still a need to promote good sexual health advice and EHC as part of working within a multi-agency teenage pregnancy task group. It is considered that this service is adequate.

10.3. Substance misuse

Drugs can have a profound and negative effect on communities, families and individuals, from the crime in local neighbourhoods, through families forced apart by drug dependency, to the corrupting effect of organised crime. Information about the number of people who use drugs, specifically illicit drugs, is key to formulating effective policies and helping to inform service provision at a local level for tackling drug related harm. Drugs such as heroin, opiates or crack cocaine are associated with the highest levels of harm and people who use these drugs are described as opiate and/or crack cocaine users (OCUs). It also helps inform commissioning of service provision at a local level and provides a context in which to understand the population impact of interventions to reduce drug-related harm.

There are two aspects to currently commissioned pharmaceutical services relating to substance misuse. These are 'Needle and Syringe Programme' (NSP) and 'Supervised Consumption'. Both NSP and Supervised Consumption are harm reduction services and contribute to improving the health of local communities by preventing the spread of blood-borne infections and reducing drug-related deaths.

10.3.1. Level of need

10.3.1.1. National prevalence

The true extent of injecting drug use is difficult to determine. UK prevalence estimates of opiate and/or crack cocaine users (OCUs) are published by Office for Health Improvement and Disparities (2021). The latest estimate indicates that in 2016-2017, there were 313,971 opiate and/or crack users in England; this corresponds to approximately 8.85 per 1,000 population aged between 15-64 years (*Public Health Institute*, 2019).

The most recent data from the Unlinked Anonymous (UAM) survey of people who inject drugs (PWID) in England, Wales and Northern Ireland revealed that Hepatitis B prevalence decreased from 19% in 2008 to 9% in 2018, and that Hepatitis C prevalence increased from 52% in 2017, to 55% in 2018. HIV prevalence in England increased slightly from 0.9% to 1.2%, and almost all (97%) HIV positive people were aware of their status.⁵⁹

10.3.1.2. Local prevalence

The latest prevalence estimates available from the Public Health Institute (2019), (based on 2016-17 data), indicates that St Helens had a 15-64 population of 112,079 and has an estimated total number of 1,332 OCUs (with a 95% confidence interval of between 1,009 and 1,643) with an estimated number of 280 injecting drug users (with a 95% confidence interval of between 187–375).

Table 8. Estimated numbers and rates by substance in St Helens, 2016-17

	Estimated number of users	Rate per thousand of the population
Opiate and/or Crack Users (OCUS)	1,332	11.88
Opiate only	1,168	10.42
Crack only	741	6.61

^{* &#}x27;OCU' refers to use of opiates and/or crack cocaine, including those who inject either of these drugs. It does not include the use of cocaine in a powder form, amphetamine, ecstasy or cannabis, or injecting by people who do not use opiates or crack cocaine. Although many opiate and/or crack users also use these drugs, it is very difficult to identify exclusive users of these drugs from the available data sources.

Source: National Drug Treatment Monitoring System

The most recent data from the National Drug Treatment Monitoring System (NDTMS) for September 2020 – August 2021 shows that there were 759 opiate users in St Helens aged over 18 in treatment. There were 44 completions without re-presentation (5.8%). The NDTMS data set reports that there were 564 non-opiate users in St Helens aged over 18 in treatment, with 171 completions without re-presentation (30.32%).^{vi}

10.3.1.3. Injecting drug users

Nationally, 21% of opiate users and 2.2% of non-opiate users were currently injecting when presenting to treatment in 2020-21. At the time of writing, data was not available at a local authority level. However, if we were to apply the national percentage to the St Helens data outlined above, there would be an estimate of 159 opiate users currently injecting and 12 non-opiate users currently injecting at the time presenting to treatment.

Further work with the community provider, locally commissioned pharmacies and clients accessing treatment needs to be done to fully understand the true extent of injecting behaviour. There needs to be increased reporting and recording of a client's primary substance when registering/accessing the needle exchanges.

In an effort to further understand the changing trends and needs, the community treatment provider and pharmacy NSP providers will be expected to ask if new psychoactive substances (NPS) are being used and if they are being injected and record the type of substance if known. By capturing this data, this will enable public health and harm reduction experts to examine any changing needs and respond accordingly in future service planning.

10.3.2. Evidence of effective interventions in the community pharmacy setting

NICE guidance PH52 on the optimum provision of Needle & Syringe Programmes [60] places community pharmacies at the heart of the provision of these programmes.

10.3.3. Local provision

10.3.3.1. Needle and Syringe Programmes (NSPs)

NSPs are currently commissioned for people over the age of 18 years who inject illicit substances and non-prescribed anabolic steroids (including other performance and image-enhancing drugs which may be injected). It is a confidential service that provides the necessary level of privacy to clients, provides people who inject drugs with (free) needles and syringes, and other equipment used to prepare and take illicit drugs, and also provides a safe route of disposal for used equipment.

In 2021/22, there were a total of 11,092 transactions taking place at St Helens NSPs (pharmacy and specialist data combined). 83.7% of those attending an NSP in 2021/22 were male. Those aged between 35-44 years make up the largest proportion that accessed NSP services in 2021/22 (44.2%).

Change Grow Live (CGL) is the main treatment provider in St Helens for substance misuse and they are commissioned to deliver an NSP service. This is a targeted 'flexible' confidential service which provides people with (free) needles, syringes and other equipment and also

-

vi NDTMS - National Drug Treatment Monitoring System (accessed 06/04/2022)

provides a safe route of disposal for used equipment. The service involves the distribution of bespoke/loose injecting equipment plus health promotion advice.

Currently 25 pharmacies are commissioned to deliver NSP. All public health commissioned pharmacy NSPs in St Helens operate at a Level 1 (pack) service. The contents of the packs are determined by St Helens Public Health and the Specialist Substance Misuse Service following consultation with local pharmacists.

Rainford King's Moss

Crank Bill Ge

Ashron-in-Makerfield Windle

Sutton Mass Bank

Haydock Lare Industrial Estate

Windle

Eccleston St Helens Sutton

Windle

Sutton Manor

Frescot

Whiston Hospital Prescot

Windle

Sutton Manor

Sutton Manor

Windle

Buydonwood

Winwick Curv

Winwick Washerfield

Winwick Country Park

Winwick Curv

Winwick Washerfield

Winwick Country Park

Winwick Curv

Winwick Curv

Winwick Curv

Winwick Washerfield

Winwick Curv

Risley Moss

Birchwood

Winwick Curv

Washerfield

Winwick Curv

Winwick Curv

Winwick Curv

Winwick Curv

Risley Moss

Birchwood

Warrington Hospital Curv

Warrington Hospital

Figure 48. Location of Needle and Syringe Programme (NSP) pharmacies in St Helens

Source: St Helens Public Health

10.3.3.2. Supervised Consumption

Supervised Consumption is a service that can only be provided by a pharmacy following dispensing of the opiates substitute(s) such as methadone or buprenorphine. It is not part of the essential tier of the pharmacy contract, it is supervision at the point that medicine is dispensed and ensures that medicine is being taken safely, as directed, and not inappropriately directed onto the illegal market. A period in supervised consumption can also be utilised when a patient restarts methadone or buprenorphine after a break or receives a significant increase in their methadone dose.

Supervised Consumption is provided in conjunction with specialist prescribing services as an integral part of stabilisation and maintenance regimes.

The most recent National Drugs Strategy (2010) 'Reducing Demand, Restricting Supply, Building Recovery: Supporting People to Live a Drug Free Life' highlighted that substitute prescribing should be the first step on the journey to recovery. Supervised consumption is recommended for most new clients receiving a substitute prescription, subject to an assessment of patients' compliance and individual circumstances. In most cases, new clients being prescribed methadone or buprenorphine (Subutex) should be required to take their daily doses under the direct provision of a professional for a period of time, usually around three months.

Research demonstrates that community pharmacy-based supervised administration services can achieve high attendance rates and are acceptable to clients. [61] NICE guidelines recommend that each new treatment of opiate dependence be subject to supervised administration for the first three months or a period considered appropriate by the prescriber. The rationale for this recommendation is to provide routine and structure for the client, helping to promote a move away from chaotic and risky behaviour. This service requires the pharmacist to supervise the consumption of prescribed medicines at the point of dispensing in the pharmacy – ideally within a private consultation room, and ensuring that the dose has been administered to the patient. [62]

Currently there are 34 pharmacies commissioned to deliver this service.

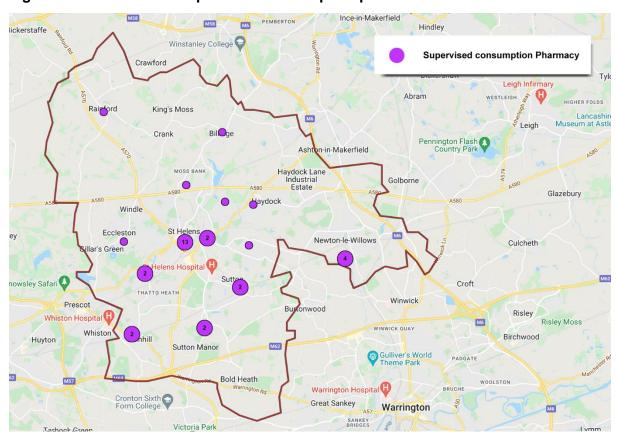


Figure 49. Location of Supervised Consumption pharmacies within St Helens

Source: St Helens Public Health

10.3.4. Overall

Looking ahead, with an ageing drug using and injecting cohort and the emergence of new substances, this could pose a challenge to the system from both a health and treatment need.

NSP and Supervised Consumption are key treatment tools and particularly effective in stabilising heroin users and weaning people off dangerous injecting practices. Harm reduction interventions, in particular those delivered by community pharmacies and recovery, are essential parts of any drug treatment system. However, a more integrated approach to the involvement of pharmacies with general practice and specialist service is advocated. The need for NSPs and for Supervised Consumption services is transient but is needed across the borough. Therefore, a rational number and distribution of pharmacies providing these services is required based on need.

Conclusions

- Needle and Syringe Programmes (NSP) Currently there are an adequate number and distribution of services providing NSP based on local need.
- Supervised Consumption There is adequate provision of this service in St Helens based on our knowledge of the local need.

10.4. Alcohol

The following section examines the level of need in St Helens and the evidence relating to the use of community pharmacy in delivering services to support people with alcohol problems.

10.4.1. Level of need

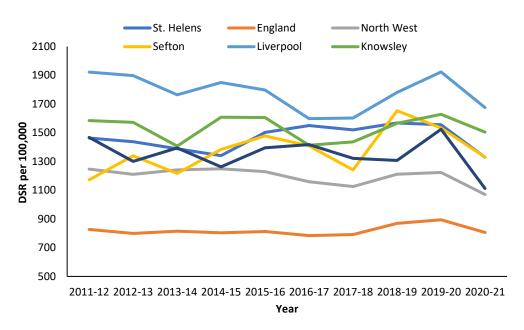
In England, 40% of adults drink over 14 units per week (NHS Digital, 2019). Alcohol misuse can have an effect on social and environmental factors as well as the physical and mental health of those consuming the substance.

For St Helens, despite positive progress in recent years, alcohol misuse continues to be a major source of harm in our local communities, impacting significantly on individuals, families and health and social care services.

Alcohol specific hospital admissions in St Helens are significantly higher than the national average. The 2020/21 all persons rate in St Helens is 1,013 per 100,000 population, and this compares to a national rate of 587 per 100,000 and a regional rate of 795 per 100,000. St Helens ranks sixth highest when compared to local authorities in the North West region.

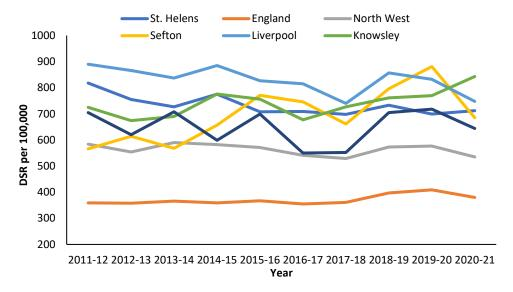
In terms of alcohol specific hospital admissions for men and women, St Helens is ranked the eighth highest (worst) for males and sixth highest for females. For males, the rate had decreased over the last two years (Figure 50). For females, the rate has been decreasing, with a very small increase between 2019/20 and 2020/21 (Figure 51).

Figure 50. Alcohol-specific hospital admissions by year – males



Source: Local Alcohol Profiles for England (LAPE) 2021

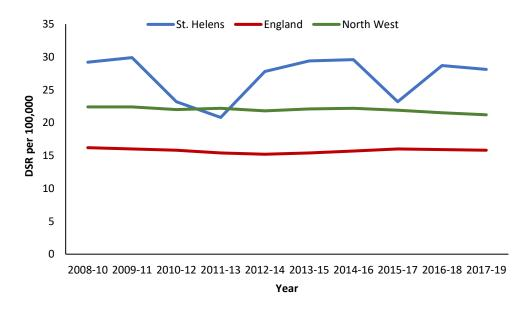
Figure 51. Alcohol-specific hospital admissions by year – females



Source: Local Alcohol Profiles for England (LAPE) 2021

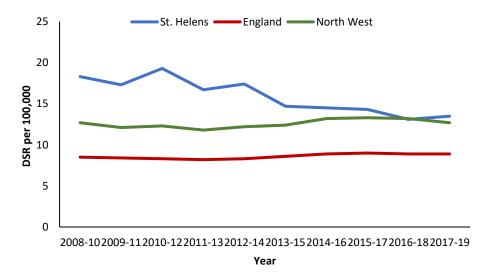
Alcohol misuse is directly linked to deaths from certain types of diseases, such as liver cirrhosis. St Helens has a statistically significantly higher rate of mortality from chronic liver disease than England and is ranked fourth highest in the North West region. The 2017-19 rate in St Helens is 20.8 deaths per 100,000 population, which compares to 12.2 and 16.8 per 100,000 in England and the North West respectively. Figures 52 and 53 illustrate the trend of mortality from chronic liver disease in St Helens for males and females. In men, the rate has increased slightly in recent years, whilst female deaths have been decreasing. However, the male and female rates are statistically significantly higher than England.

Figure 52. Deaths from chronic liver disease (all age) – male



Source: Local Alcohol Profiles for England (LAPE) 2021

Figure 53. Deaths from chronic liver disease (all ages) – female



Source: Local Alcohol Profiles for England (LAPE) 2021

10.4.2. Evidence of effective interventions in the community pharmacy setting

There is little in the published research on this area. However, community pharmacies have been effective in supporting people to stop smoking using brief interventions (BI) across a number of services such as alcohol reduction and smoking cessation.

10.4.3. Local provision

There is no local commissioned service.

Conclusion

We will continue to work with pharmacies and review the evidence and feasibility of establishing support in pharmacies to reduce alcohol consumption.

10.5. Services that (positively) impact on long term conditions and hospital admissions

Ensuring the population use their medicines properly is an important element of healthcare in reducing unnecessary visits to the doctor.

10.5.1. Level of need

Based on changing population numbers and age structures, it is estimated that the number of people being admitted to hospital for an elective procedure will increase.

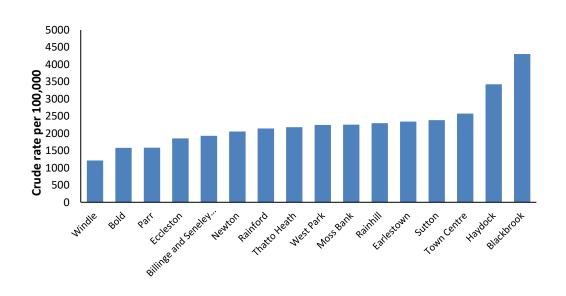
Table 9 shows the top ten most common reasons for elective hospital admissions according to primary diagnosis.

Table 9. Top 10 elective hospital admissions by primary diagnosis, St Helens, all ages, 2020/21

Primary diagnosis	No. of admissions
Gonarthrosis, unspecified	263
Coxarthrosis, unspecified	196
Chronic kidney disease, stage 5	103
Calculus of gallbladder with other cholecystitis	74
Hyperplasia of prostate	61
Lumbar and other intervertebral disc disorders with radiculopathy	53
Unilateral or unspecified inguinal hernia, without obstruction or gangrene	48
Disorders of magnesium metabolism	47
Malignant neoplasm: bladder, unspecified	46
Spinal stenosis	40
Total number of elective admissions	4,005

Source: SUS

Figure 54. Elective hospital admissions by ward, 2020/21, crude rate per 100,000



Source: SUS

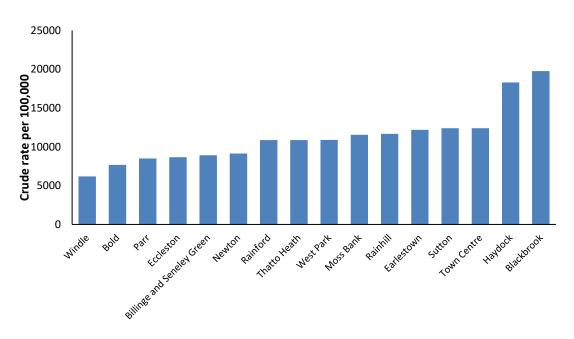
As with elective admissions, unless current trends can be stemmed, the number of emergency (non-elective) admissions is set to rise. Table 10 shows the top 10 elective admission types by primary diagnosis.

Table 10. Top 10 emergency hospital admissions by primary diagnosis, St Helens, all ages, 2020/21

Primary diagnosis	No. of admissions
Sepsis, unspecified	480
Pain localised to other parts of lower abdomen	462
Emergency use of U07.1	456
Lobar pneumonia, unspecified	429
Urinary tract infection, site not specified	371
Chest pain, unspecified	340
Other and unspecified abdominal pain	312
Pain localised to upper abdomen	300
Congestive heart failure	289
Headache	288
Total number of admissions	20,027

Source: SUS

Figure 55. Emergency hospital admissions by ward, 2021/22, crude rate per 100,000



Source: SUS

When looking by ward, Blackbrook has the highest crude rate of emergency hospital admissions, followed by Haydock. The inequality gradient is quite steep and the crude rate in Blackbrook is over double that for the Windle, Bold, Parr, Eccleston, Billinge and Seneley Green and Newton wards.

St Helens GP patients have high levels of reported prevalence for coronary heart disease (4.3%), hypertension (17.3%), diabetes (8.0%) and asthma (8.2%) when compared to the rest of Merseyside and England, ensuring effective management will help to save the NHS money in relation to repeat admissions to hospital, unnecessary visits to the doctor and will improve quality of life and life expectancy.

10.5.2. New Medicines Service

10.5.2.1. Evidence of effective interventions in the community pharmacy setting

New Medicines Service is an advanced service to be added to the NHS community pharmacy contract; it commenced on 1st October 2011. The service provides support for people with asthma, chronic obstructive pulmonary disease (COPD), type 2 diabetes, hypertension and antiplatelet/anticoagulant treatment, who are newly prescribed a medicine. The aim is to support the person to try and improve compliance with medicines and reduce any issues relating to new medicines. It is estimated that about 25% of medicines prescribed for long term conditions are not taken as directed and 15% of people receiving new medicines take few, if any, doses.⁶³ Since the introduction of the scheme in October 2011, more than 90% of community pharmacies across England have provided the service to their patients.

A recent review of the scheme by the University of Nottingham found⁶³ that the service increased compliance by 10% and also increased the number of medicine problems identified and dealt with, compared with not having the service. The service was well received by patients and economic evaluation suggests the service will produce better patient outcomes at an overall reduced cost to the NHS.

10.5.2.2. Local provision

As stated above, the New Medicines Service is an advanced service and as such, any community pharmacy with a standard contract can provide this service. 37 pharmacies stated in the pharmacy survey 2021 that they provided this service.

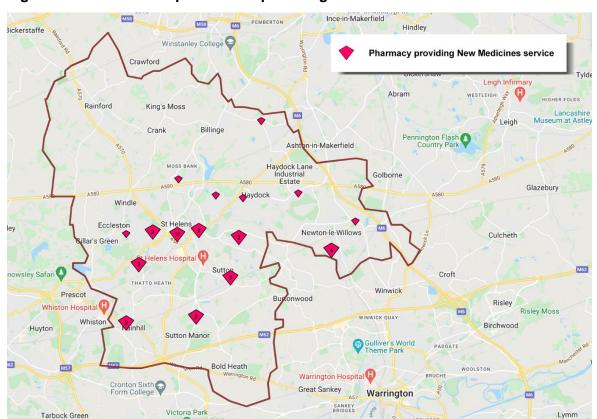


Figure 56. Location of pharmacies providing the New Medicines Service

Source: St Helens Public Health

10.5.3. Care at the Chemist

Care at the Chemist (CATC) is a minor ailment service that enables patients to receive treatment for minor ailments via the pharmacy without the need for them to purchase over the counter. This reduces the demand on GP appointments for those patients exempt from prescription charges seeking a prescription for a minor ailment, in order to prevent them having to pay the over the counter costs.

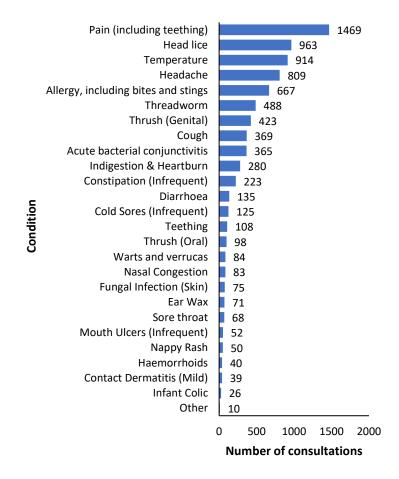
10.5.3.1. Evidence of effective interventions in the community pharmacy setting

Unlike GPs, community pharmacies are a 'walk up and get seen' service. As such they are a key resource for advice on treating minor, self-limiting ailments and the purchase of appropriate over-the-counter medicines. The service can be commissioned in any pharmacy but restrictions on providing pharmaceutical services on the premises in distance selling pharmacies make doing so in such sites inadvisable. The aim of the service is to improve access and choice for people with minor ailments by promoting self-care through the pharmacy, including provision of advice and where appropriate, for medicines without the need to visit their GP practice. The service provides additional benefit by seeing patients in the pharmacy rather than general practice, thus released capacity in primary care to provide services to patients requiring more complex management such as the management of long-term conditions.

10.5.3.2. Local provision

NHS St Helens ICS commissions all but two patient facing pharmacies to provide CATC across the borough. The most common ailments patients access the service for are pain, head lice, temperature, headache and allergies (see Figure 57).

Figure 57. Number of consultations by condition (medication dispensed) 2020/21



Source: Medicines Management Team, NHS St Helens ICS

Most patient facing pharmacies in St Helens provides Care at the Chemist. Currently, there is a mutual agreement with Liverpool, Knowsley and Halton for pharmacies to provide CATC to residents of St Helens. Currently there is no agreement with Warrington, Wigan or West Lancashire to provide this service. However, there is not a gap in provision as there are sufficient pharmacies within the borough that provide CATC to those near the affected borders. In addition, Wigan Borough's minor ailment scheme is available to anyone regardless of whether they are registered with a Wigan Borough GP or not.

10.5.4. Flu vaccinations

Community pharmacy has been providing flu vaccinations under a nationally commissioned service since September 2015. Each year from September through to March, the NHS runs the seasonal flu vaccination campaign, aiming to vaccinate all patients who are at risk of developing more serious complications from the virus.

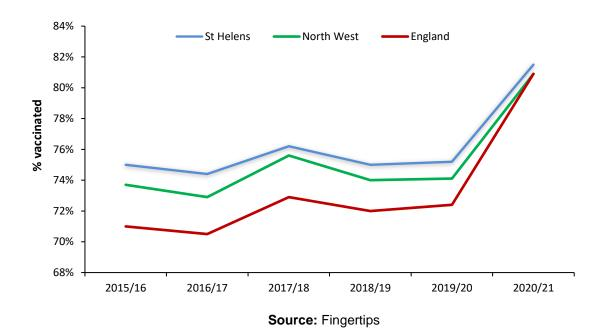
More than 22 million jabs were delivered by community pharmacy led COVID vaccination sites across the country during 2021. Pharmacies were central to the Government's COVID response.

10.5.4.1. Local need

Flu immunisation is important to reduce harm from flu and reduce pressures on health and social care services during the winter. It is particularly vital for the flu vaccine to reach people in clinical risk groups because of increased risk of death and serious illness if people in these groups catch flu. For a number of years only around half of patients aged six months to less than 65 years in clinical risk groups have been vaccinated. Flu during pregnancy may be associated with perinatal mortality, prematurity, smaller neonatal size, lower birth weight and increased risk of complications for the mother. Improving vaccination uptake in the elderly and those in risk groups will help to reduce unnecessary hospital admissions related to long term conditions such as respiratory conditions that are high for emergency admissions.

Locally the annual, seasonal flu vaccination programme is primarily managed through GP practices. For those over the age of 65, St Helens has been above the 75% uptake target in over 65s since 2015-16 and in 2020-21 the uptake was 81.5%, similar to the England and North West averages of 80.9%.

Figure 58. Trend of population vaccination coverage, aged 65+



10.5.4.2. Evidence of effective interventions in the community pharmacy setting

For most people, flu is an unpleasant illness making people feel unwell for several weeks, but it's not serious in healthy people. However, certain people are more likely to develop potentially serious complications of flu, such as bronchitis and pneumonia. This can result in emergency hospital admissions or even death. The flu vaccine is given free on the NHS to people who:

- are 50 and over (as part of the approach to the COVID pandemic; including those who were aged 50 by 31st March 2022)
- have certain health conditions
- are pregnant
- are in long-stay residential care
- receive a carer's allowance, or are the main carer for an older or disabled person who may be at risk if you get sick
- live with someone who is more likely to get infections (such as someone who has HIV, has had a transplant or is having certain treatments for cancer, lupus or rheumatoid arthritis)
- frontline health and social care workers

Research has shown that immunisation services can be safely provided in community pharmacy settings, [64] that the review of medication records is a useful tool in flagging up those 'at risk' and inviting them to take part in the programme. [65] Such programmes are also well received by both patients and doctors. [66] Nevertheless it should be noted that community pharmacy will vaccinate in line with the national flu letter which is subject to change every year.

10.5.4.3. Local provision

Pharmacies provide an annual flu vaccination programme each year under a nationally commissioned service by NHS England.

During the seasonal flu vaccine period in 2020/21, the percentage uptake amongst at risk groups recommended to receive the flu vaccine was lower in St Helens (51.5%) than the England average (53.0%) and the North West average (53.1%).

In 2021, there are 33 pharmacies providing the NHS seasonal flu vaccination service and four that plan to provide the service in due course. According to the pharmacy survey, there are 27 pharmacies which state they provide the flu vaccination for those not eligible for the NHS vaccination and seven that are commissioned by a private organisation. Two pharmacies are not willing to provide this service, with two stating they are willing and able.

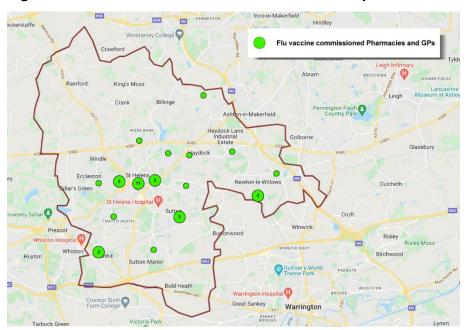


Figure 59. Location of flu vaccine commissioned pharmacies and GPs, 2021/22

Source: Pharmacy Consultation Questionnaire, 2021

10.5.5. Other services

10.5.5.1. Appliance Use Review (AUR)

There are no pharmacies in St Helens who undertake Appliance Use Reviews.

10.5.5.2. Stoma Appliance Customisation (SAC) service

There are no pharmacies in St Helens who offer Stoma Appliance Customisation service(s).

10.5.5.3. Monitored Dosage System (MDS) Service

Monitored Dosage Systems (MDS) are storage devices for medication which reduce administration difficulties for individuals who require additional support. The MDS is often referred to as a 'blister pack', and has the potential to address complications with medication regimes and increase medicine adherence in patients who require assistance due to, but not exclusive to, confusion, forgetfulness, sight impairment etc.

While there is no conclusive evidence to support the benefits of MDS in enhancing patients' consistency with medicine dosage and consequent outcomes, the system is in place to support patients who are covered by the 2010 Equality Act (formerly the Disability Discrimination Act (DDA).

Although initially proposed as an essential service in the new pharmacy contract, MDS was not allocated onto the new contract regulations, yet pharmacy contractors still have a responsibility under the Equality Act guidelines to deliver the service appropriately.

Under the Equality Act, community pharmacies must make "reasonable adjustments" to ensure persons with disabilities can access pharmacy services. A person with a disability must not be put at a substantial disadvantage when compared to persons with no disabilities in accessing services that are provided by the pharmacy. The Equality Act requires that a reasonable adjustment is made to help a disabled person overcome the obstacles to using the service. Pharmacies assess patients with a disability to determine what, if any, adjustment needs to be made to help them manage their own medication. This may or may not include provision of MDS.

Apart from the requirements of the Equality Act to support disabled patients to manage their own medication, there is no requirement in the community pharmacy contract to provide MDS. Requests are often made by:

- Patients who don't qualify under the Equality Act
- Care homes
- Care agencies where staff administer medicines

Pharmacies may or may not provide this service and may charge for doing so - across St Helens, 29 pharmacies stated that they provide MDS free of charge whilst 12 provide the service with a charge.

10.5.5.4. NHS Discharge Medicine(s) Service

The NHS Discharge Medicine(s) Service (NHS DMS) has been a mandatory essential service for community contractors. The service has been established to ensure better communication of changes to a patient's medication when they leave hospital and to reduce incidences of avoidable harm caused by medicines.

Conclusions

- Care at the Chemist Most patient facing pharmacies in St Helens provide the minor aliment scheme.
- Monitored Dosage System All of the pharmacies who responded to the survey stated that they provide MDS, 41 free of charge and four with a charge applied.
- NHS DMS An essential service provided by all community pharmacists.
- Flu vaccinations access is adequate; it is noted that it is not the responsibility of the Local Authority (St Helens) to commission flu vaccinations, it is up to the individual pharmacies (contractors).
- There is a good provision of care from pharmacies across the borough.

10.6. On-demand availability of palliative care 10.6.1. Level of need

The Department of Health's *End of Life Care Strategy*⁶⁷ states that patients should have access to:

- Rapid specialist advice and clinical assessment through 24/7 telephone helplines and rapid access to home care
- 9-5 access to specialist nurses 7 days a week including bank holidays
- High quality care in the last days of life
- Coordinated care and support, ensuring that patients' needs are met in hospices and care homes with palliative care beds

Coordinated care will be delivered through multi-agency training and the 'gold standards framework'. Pharmacists play a vital role for patients who have stipulated their preferred priorities of care and wish to die at home.

Most research into people's preference for place of death has been undertaken with cancer patients. This has found that 50-70% would like to die at home⁶⁸ yet the percentage of those doing so has been decreasing⁶⁹. Deprivation, availability of appropriate home care and whether the individual is living with relatives or alone are all factors in determining the likelihood of a home death⁷⁰ ⁷¹.

■ St Helens ■ England 60 50 40 Percentage (%) 30 20 10 0 75-84 85 years + 75-84 85 years + 75-84 85 years + 75-84 85 years + 75-84 85 years years years years years years Care home deaths Hospice deaths hospital deaths Deaths at home Deaths in other

Figure 60. Place of death, amongst 75-84 and 85+ year olds, 2020

Source: End of Life Care Profile, PHE 2020

NHS St Helens registered patients aged 75-84 and 85+ are most likely to die in hospital, with a similar proportion to the England average. The impact of the COVID-19 pandemic on people in care homes has been substantial, and nationally 24% of all deaths involving COVID-19 between 21st March 2020 and 26th February 2021 occurred in care homes (Public Health England, 2021).

10.6.2. Evidence of effective interventions in the community pharmacy setting

Palliative care is designed to provide pain relief and improve the quality of life of patients with life-threatening illness. The number of patients with chronic, slowly debilitating conditions has risen. This means that even where patients die in a hospital or other care institution, many will live in their own homes with the need to manage the condition for some time before this happens.

NICE guidance on palliative care shows that, amongst other things, there was inadequate access to pharmacy services outside normal working hours, [72] so local schemes should seek to address this issue. Pharmacists are a vital part of the multidisciplinary team supporting an individual and their family during this time, ensuring that medications are assessed, and the effectiveness of medications is reviewed and needs change. [73]

As timely access to medicines is vital, especially as the preferred place of care is the home environment, stock control can hinder effective provision. Knowing the level of need locally is an important part of this. ^[74] Details about key patient groups such as those with end-stage cancer can be poor with opportunities to embed community pharmacists into palliative care teams missed. ^[75] Community pharmacists are generally positive about providing services and support for palliative care patients. They may not have a full understanding of it however, as they need training and support to facilitate their involvement. ^[76]

10.6.3. Local provision

There are currently eight pharmacies (two of which are 100 hour) maintaining an agreed stock of palliative care drugs as part of a locally commissioned service. The aim of the service is to improve access to palliative care medicines for people when they are required. The pharmacies were historically selected based on opening hours and geographical spread. Some 100 hour pharmacies would be expected to deliver this service to provide considerable enhanced access, as requests for palliative care medicines may be both urgent and unpredictable.

Pharmacies which provide the service maintain a stock of a locally agreed range of palliative care medicines. They commit to ensuring continuity of supply so that users of this service have prompt access to these medicines during the opening hours of the pharmacy. Pharmacists are able to support users, carers and clinicians by providing information and advice.

To help ensure patients' care is joined-up and to improve accessibility, a list of participating pharmacies and the pharmacy palliative care drug formulary is shared with providers of out of hours care, walk-in-centres, specialist palliative care nurses and district nursing teams.

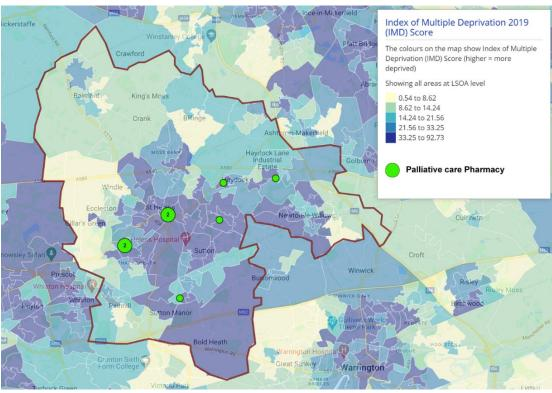


Figure 61. Location of palliative care pharmacies and deprivation quintile

Source: Ministry of Housing Communities and Local Government (MHCLG) (https://www.gov.uk/government/statistics/english-indices-of-deprivation-2019)

Conclusion

There is generally adequate provision of on-demand availability of palliative care services throughout the borough.

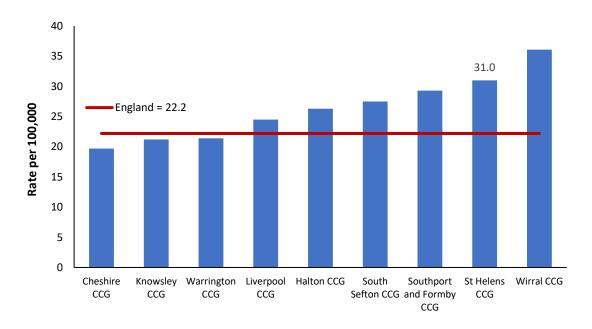
10.7. Antimicrobial resistance (AMR)

10.7.1. Level of need

Across the world, levels of antimicrobial resistance are increasing and are of great concern to health professionals. Naturally, viruses, bacteria and fungi are developing a resistance to medicine. Of particular concern is the multi-drug resistance bacteria which are spreading rapidly, and if hard to treat infections continue to grow, then it will be increasingly difficult to control infections in healthcare settings and everyday infections may become untreatable.⁷⁷ Additionally, antibiotic development is at an all-time low. Inappropriate use of antibiotics has fueled AMR hence conservation of existing antibiotics and AMR awareness raising are at the forefront of the national strategy.

Locally, St Helens and Merseyside have some of the highest prescribing rates of antibiotics in the country, as well as a high rate of healthcare acquired infections.

Figure 62. All C. difficile rates by CCG – 2020/21



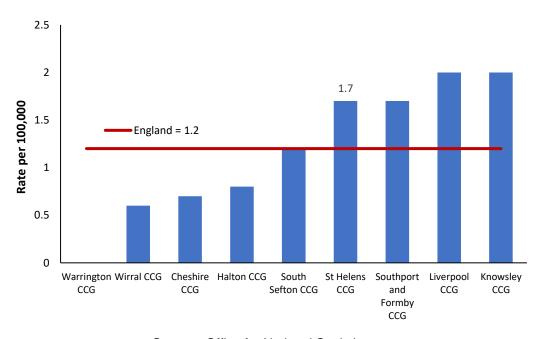
Source: Office for National Statistics

Figure 63. All E. coli bacteremia rates by CCG – 2020/21



Source: Office for National Statistics

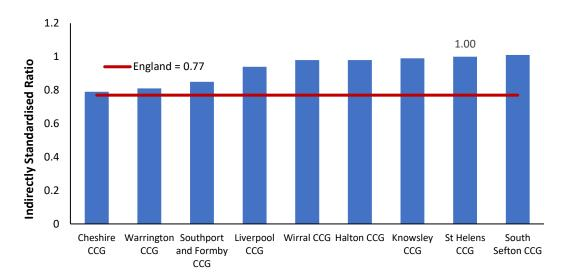
Figure 64. All MRSA bacteraemia rates by CCG 2020/21



Source: Office for National Statistics

St Helens has the second highest rate of C. Difficile (Figure 62), the third highest rate of E.coli (Figure 63) and fourth highest rate of MRSA (Figure 64) infections in Cheshire and Merseyside. All three infection rates are above the national averages. The total number of prescribed antibiotic items per 1,000 residents in St Helens in Q4 2021 was 197.6 per 1,000, and this is higher than the national and regional rates of 148.7 and 172.1 per 1,000 respectively. St Helens has the third highest rate nationally (Source: NHS Digital, Fingertips).

Figure 65. Antibiotic prescribing (12-month rolling year, December 2021 indirectly standardised ratio per STAR-PU)



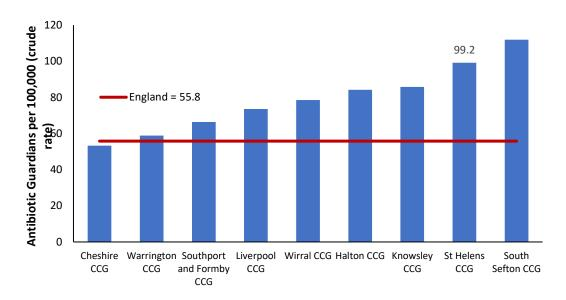
Source: NHS Digital, Fingertips

UKHSA (UK Health Security Agency) has asked the public, health professionals and students to become antibiotic guardians as a means to tackle the growing problem. Some pledges that members of the public can choose in becoming antibiotic guardians include:

- If the NHS offers me a flu vaccination, I pledge to accept
- If I'm prescribed antibiotics, I will take them as prescribed and never share them with others
- When I think my child has a likely respiratory infection, I pledge to talk to my pharmacist about how to treat my child's symptoms first rather than going to the GP
- I will wash my hands after sneezing or coughing to reduce the transmission of infection⁷⁸

In St Helens, there is a higher rate of antibiotic guardians than in the majority of boroughs within Cheshire and Merseyside, and more than the England average (Figure 66).

Figure 66. Antibiotic guardians per 100,000 population per calendar year by CCGs, 2020/21



Source: www.antibioticguardian.com, Fingertips

10.7.2. Evidence of effective interventions in the community pharmacy setting

Cheshire and Merseyside has one of the highest rates of healthcare acquired infection and combined general practice and hospital antibiotic consumption in England. National^[79] and local^[80] strategies to reduce antimicrobial resistance take two main approaches:

- 1. The need to reduce antibiotic use
- 2. The need to increase antimicrobial stewardship[vii]

The national strategy also seeks to stimulate the development of new antibiotics, diagnostics and novel therapies.

The first point requires action to change prescribing habits and public education. This will reduce public expectations about receiving antibiotics when it is not appropriate. Antibiotic stewardship needs concerted effort and support at a national level and from infection specialist staff. This will enable local areas to utilise healthcare staff including community pharmacists. [81] Such joint efforts, including active involvement of the public, have been shown to work. [82] Public knowledge and attitudes are key. [83][84] There is a relationship between income and education levels and awareness of inappropriate antibiotic use, [85] including their use for viral infections, hoarding and sharing. Regular campaigns are the cornerstone in efforts to educate the public including the use of social media. An understanding of health literacy needs to play an increasing role. [86] Consistent messages in all key healthcare settings are needed, especially during peak prescribing periods. [87]

Studies have shown that community pharmacists can have an educational role^[88] providing information on correct usage and addressing barriers to adherence.^[89] However, barriers to

promoting and monitoring judicious use of antimicrobials to preserve their future effectiveness'.

https://www.nice.org.uk/guidance/ng15

-

vii. NICE guidance NG15 (2015) defines this as 'an organisational or healthcare -systemwide- approach to

them doing this need to be better understood and addressed^{[90][91]}, including barriers to interprofessional collaboration.

10.7.3. Local provision

Community pharmacies have an important role in reducing AMR by providing self-care advice, appropriate referrals, guidance on appropriate use of antibiotics and awareness raising of AMR. St Helens is part of a pilot campaign in the North West, 'Keep Antibiotics Working', which aims to raise public awareness of AMR, reduce inappropriate use of antibiotics and support healthcare professionals to provide alternatives to antibiotics. This campaign was successful and is set to continue in 2017/2018.

Conclusion

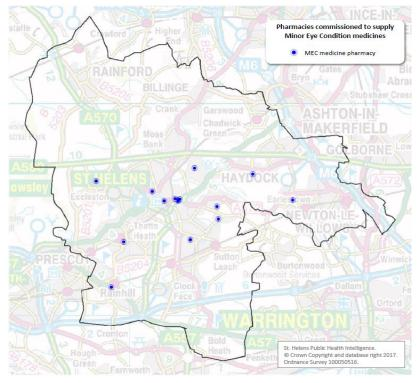
Pharmacies have a role to play in increasing public awareness of AMR and providing information on how the public can help reduce antibiotic use.

10.8. Minor eye conditions

The minor eye conditions (MEC) medicines supply service is an ICS commissioned service designed to improve access and choice for patients. The service allows optometrists to refer patients to obtain supply of eye medications directly from a community pharmacy who provide this service. This allows the supply of appropriate medicines at NHS expense. The pharmacy will dispense medication directly to a patient who presents with a signed order on the agreed form written by a registered optometrist. This service is designed to improve access and choice for people with minor eye conditions who are seeking advice and treatment. The MEC service is designed to improve health inequalities for low-income families by providing equal access to medicines for self-care of minor eye conditions.

10.8.1. Local provision

Locally, 15 pharmacies provide the MEC service.



Conclusion

It is considered that the provision of this service is adequate.

11. Key health areas not currently provided

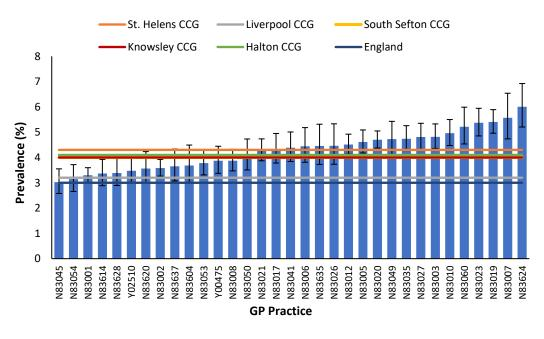
11.1. Early detection and effective management of long term conditions

Long term conditions are classified as conditions that cannot at present be cured but can be controlled by medication and therapies. These conditions require some self-management and pharmacies already support this management through the New Medicines Service and flu vaccinations for those 'at risk' aged 18-64. However, due to the burden of long term conditions locally, it is useful to examine the need and whether there is more that can be commissioned locally to support this area.

11.1.1. Level of need

Section 10.5 describes conditions that are more likely to be reported to hospital either via an emergency or a planned admission. Many of these conditions are major long term conditions such as asthma, heart disease and cancers. In relation to early detection and effective management of long term conditions, there are still areas where we can improve within St Helens. Generally, identification of heart disease in St Helens (4.3%) is higher than our neighbours (Figure 67) but there is wide variation in prevalence by general practice (ranges from 6.0% to 3.0%). In 2020/21, there were 8,525 people diagnosed with coronary heart disease (CHD) in the borough, although the total number of those affected by CHD is likely to be higher.

Figure 67. Percentage of GP patients with coronary heart disease, QOF 2020/21, all ages



Source: QOF data, Fingertips

Hypertension (high blood pressure (BP)) is a significant risk factor for cardiovascular disease. There is a national BP service in place to support residents who have high BP. In 2020/21, the percentage of the St Helens GP population with recognised hypertension was 17.3% (n=34,589), this is statistically significantly higher compared to England (13.9%). The

prevalence in St Helens ranges from 13.1% in Newton Medical Centre to 24.3% in Rainford Health Centre.

South Sefton CCG St. Helens CCG - Liverpool CCG 30 **Knowsley CCG** - Halton CCG England 25 **Prevalence (%)**15
10 5 N83053 N83050 N83637 N83001 N83035 N83054 Y00475 183620 N83006 N83008 N83023 N83010 N83019 N83060 N83005 N83003 N83020 N83635 N83017 N83012 N83027

Figure 68. Percentage of GP patients with established hypertension, QOF 2020/21

Source: QOF data, Fingertips

11.1.2. Evidence of effective interventions

Research studies on the community pharmacy role in reducing the risk and improving outcomes for patients with cardiovascular disease (CVD) are one of the areas where evidence of effectiveness is strongest.

11.1.2.1. Managing long term conditions

In addition to screening and management of high blood pressure, community pharmacy is an effective setting for risk assessment and management of cholesterol and management of people at risk of cardiovascular disease. They are less effective for more complex, multicomponent interventions aimed at addressing medicines management and lifestyles as part of one programme. NICE produced public health guidance on proactive case finding to reduce health inequalities in deaths from cardiovascular disease and smoking-related deaths. Highlight included a recommendation to provide services in places that are easily accessible to people who are disadvantaged (such as community pharmacies and shopping centres) and at times to suit them. However, an evaluation of the North Tees health checks programme, pharmacy element, was carried out in 2010/11. Conducted by interviewing staff from community pharmacy, staff members from the commissioning primary care trusts and with local pharmaceutical committee members, it found a number of challenges presented covering four categories:

- (1) Establishing and maintaining pharmacy healthy heart checks
- (2) Overcoming IT barriers
- (3) Developing confident, competent staff
- (4) Ensuring volume and through flow in pharmacy

It is thus concluded that delivering NHS Health Checks through community pharmacies can be a complex process, requiring meticulous planning, and may incur higher than expected costs. Given these barriers, the local implementation of the NHS Health Checks programme should continue to be run through GP practices until such barriers can be overcome. However, it is clear from the evidence that community pharmacies can play a role in supporting people with long term conditions.

Community pharmacy-based interventions can be effective in the management of those with type 2 diabetes, and the pharmacist can be an important member of the multidisciplinary team managing patients with diabetes. [98][99] Research has shown interventions can reduce HbA1c levels (average blood glucose (sugar) levels for the last two to three months), [100][101][102][103][104] improve glycaemic control, [105][106][107] bring about improvements in CVD risk in patients with diabetes and general adherence to clinical guidelines through patient education and medicines assessments. [109] They can be effective in targeting those at high risk, providing them with point-of-care blood glucose testing and referral being more effective and cost effective than targeting and referral alone. This can reduce emergency hospital admissions. Type 2 diabetes and other CVD screening is effective in diagnosing new cases and bringing about positive therapy changes, [110][111] and simple tools can be developed to do this. [112]

Long term condition management initiatives run in the community pharmacy setting do not have to be pharmacist-led to be effective. A peer health educator programme in which GPs referred older patients with hypertension to a community-pharmacy based volunteer health programme was well received by patients and GPs.^[113]

11.1.3. Local provision

The NHS Health Checks programme is not currently commissioned through local pharmacies. The cost of developing this service would need to be reviewed separately against the current uptake within the service. Many pharmacies however do provide testing for blood pressure, cholesterol, diabetes testing and asthma management but these are services that the public pay for and are not free at the point of delivery.

Conclusion

The efficacy of offering additional health checks (such as type 2 diabetes) should be investigated (as a commissioned service), as should the use of peer led support – the effectiveness and costs of these checks should be investigated as part of the development of pharmacy contracts into the future.

11.2. Early detection of long term conditions (cancers) 11.2.1. Level of need

Whilst the evidence indicates that substantial reduction in deaths from cancers can be achieved by healthy lifestyles, interventions to bring about this change are long term. In the short term, the most likely way to improve survival times and reduce deaths from cancer is to get people who have symptoms to come forward for treatment faster. Table 11 shows that in St Helens, the 3 year rate of under 75 cancer mortality has decreased year on year since 2014-16. The 2017-19 rate in St Helens (138.2 per 100,000) is below the North West average (142.4 per 100,000) but is higher (not at a statistically significant level) than the England average (129.2 per 100,000).

Table 11. Under 75 mortality rate from cancer per 100,000 (persons)

Period	St Helens	North West	England
2008-10	168.3	167.8	150.6
2009-11	159.0	165.0	148.5
2010-12	152.0	162.5	146.5
2011-13	151.6	159.8	144.4
2012-14	160.2	156.5	141.5
2013-15	163.5	153.9	138.8
2014-16	165.5	151.4	136.8
2015-17	153.2	148.5	134.6
2016-18	143.1	145.6	132.3
2017-19	138.2	142.4	129.2

Source: Public Health Profiles, Fingertips

11.2.2. Evidence of effective interventions in the community pharmacy setting

The community pharmacy is an ideal place for the public to obtain information on cancer. Pharmacy-based information, such as touch screen technology, appears to be effective in raising awareness of sun risks, and trained pharmacists are more likely to be proactive in counselling clients. However, the effect of this advice on the behaviour of clients is currently unknown. This could be rolled out to include awareness campaigns about skin and bowel cancer and screening. Feedback from health improvement campaigns shows the community pharmacy is an acceptable location for cancer prevention campaigns and discussions about prevention and early detection of cancer.

11.2.3. Local provision

There are a number of cancer campaigns at the moment from encouraging people to get checked earlier to demystifying cancer. These campaigns combine social marketing to encourage people with symptoms to seek medical advice. Pharmacies should be included in this. At this time pharmacies do not offer cancer detection or screening however it is considered likely that pharmacies will be part of supporting patients with detection or screening into the future.

Conclusion

Public health campaigns will support the early detection of cancers.

11.3. Mental health

11.3.1. Level of need

Mental health is a significant challenge in St Helens; a North West Mental Wellbeing Survey 2012/13 shows that the mean wellbeing (WEMWBS) score for St Helens was 26.4, which was significantly lower than the average for the North West (27.7). Many of our wider

viii Northwest Mental Wellbeing Survey 2012/13, Jones et al, 2013. https://unionsafety.eu/ELibrary/media/elibrarymedia/NWMentalHealthSurvey2013.pdf

determinants of health such as deprivation and unemployment are significantly worse than the England rate and these factors impact on the capacity for good mental wellbeing.

The most recent GP patient survey reveals that 14.7% of St Helens GP patients reported a long term mental health problem, and this is statistically significantly higher than the England rate of 11.0%.

St Helens has high levels of deprivation, and it is estimated that 64,000 people live in one of the 20% most deprived areas in the country. Financial related issues are a significant risk factor for people with poor mental wellbeing and are a common risk factor for those who complete suicide. Alongside deprivation, unemployment is an indicator of financial capacity. In St Helens, 3.9 per 1,000 of the working age population (2019/20) were long term unemployed i.e. more than a year; this is compared to 3.2 per 1,000 nationally; being out of work for significant periods of time has an impact both financially and with that person's self-worth.

People who are carers have a significant burden in relation to their caring responsibilities and their financial resources; the borough has a high number of carers dedicating more than 50 hours to look after someone else. Some may have had to give up work or there have been other significant changes to the household finances, the physical, financial and loss of social activity can put a significant health strain on carers.

Research tells us that people with long term health problems are more likely to suffer from poor mental health. For St Helens GP patients, 25.4% of people report having a long term musculoskeletal problem (significantly higher than the national rate of 17.0%).

The North West Mental Wellbeing Survey 2012/13 showed that in St Helens, low educational attainment was associated with a poorer wellbeing score. With lower than average educational attainment for adults, this is likely to increase the proportion of people with lower mental wellbeing. In the Census 2011, 3.7% of the St Helens population had lower educational attainment levels compared with 2.8% regionally and 2.4% nationally.

11.3.1.1. Common mental illnesses

The most common mental health conditions include mild to moderate depression, anxiety, phobias and panic disorders. Common mental health problems can also be severe and enduring, and the impact that they have on individuals and their families can be substantial.

The prevalence of common mental health problems has been estimated by the Mental Health Dementia and Neurology Intelligence Network. The data in Table 12 estimates the size of the problem in St Helens and will help when planning service configuration. The percentage of people aged 16+ in St Helens estimated to have a common mental health disorder is statistically significantly higher than the England average.

Table 12. Estimated number of people with common mental health disorder in the 16+ age group, 2017

Area	Number	Percentage
NHS St Helens CCG	27,000	18.4%
England	7,609,582	16.9%

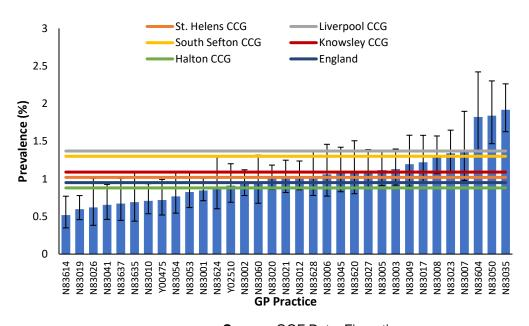
Source: Mental Health Dementia and Neurology PHOF, Fingertips

QOF (Quality and Outcomes Framework) data for 2020/21 reveals that there are 2,032 patients on the QOF mental health register, and this gives a prevalence of 1.02%, higher than the national prevalence of 0.95%. Within St Helens, the prevalence ranges from 1.92% in The

Spinney Medical Centre to 0.52% in Eccleston Medical Practice, as illustrated in Figure 69. Based on these statistics, St Helens has the third highest level of schizophrenia, bipolar affective disorder and other psychoses amongst its neighbours.

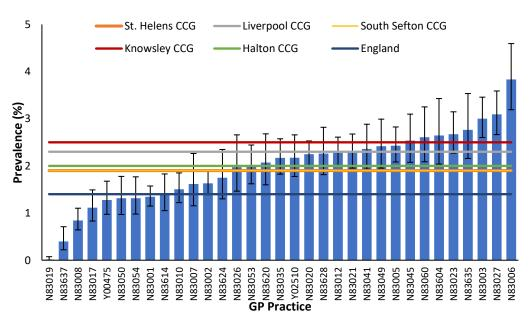
Furthermore, Figure 70 shows the high levels of newly diagnosed depression amongst 18+ year olds in general practice in St Helens. The 2020/21 QOF register reveals there were 3,095 patients newly diagnosed with depression in St Helens, a prevalence of 1.9% which is statistically significantly higher than the England prevalence of 1.4%. Within St Helens, the prevalence ranges from 3.8% in Phoenix Medical Centre to 0% in Billinge.

Figure 69. Percentage of GP patients with schizophrenia, bipolar affective disorder and other psychoses, QOF 2020/21, all ages



Source: QOF Data, Fingertips

Figure 70. Percentage of GP patients 18+ with depression, QOF 2020/21



Source: QOF data, Fingertips

11.3.2. Evidence of effective interventions in the community pharmacy setting

No relevant studies on the early detection of depression were found in the literature review undertaken in 2018. A report by the Department of Health on the public health role of pharmacists, acknowledges this lack of an evidence base, suggesting that it is not beyond the scope of community pharmacists to have a role in mild to moderate mental ill health. For example, customers purchasing products to reduce stress and anxiety, such as sleeping products, could be offered support and advice from appropriately training pharmacists such as signposting or referral to local services.^[117] This role in detecting the early signs and symptoms of mental health problems, and providing information on how to deal with them, is supported by a joint pharmacy report in which they conclude that there is a potential role for pharmacy staff to offer support and advice in relation to mental health issues.^[118] Studies have also shown that the community pharmacist can make valuable contributions to community mental health teams (CMHTs).^{[119][120][121]}

The stigma of mental illness can be a barrier to effective medication management in the community pharmacy setting. Self-stigma impeded consumers' community pharmacy engagement. Positive relationships with knowledgeable staff are fundamental to reducing stigma. Stigmatising views can also be held by health professionals resulting in the giving of biased/inaccurate advice and behaviours. Awareness raising training for pharmacy staff can improve communications and reduce negative experiences. [122] This is not surprising given that mental health literacy - 'knowledge and beliefs about mental disorders which aid in their recognition, management or prevention' - is poor, especially compared to physical health issues such as long term conditions. Healthcare professionals, including community pharmacists, view education campaigns as important in addressing this. [123] The focus on products and business required of community pharmacies can inhibit a more patient-centred pharmacy culture, despite undergraduate training programmes espousing this. [124] Research is scarce on medication support interventions for people with mental health problems, but broader medicines management for long term conditions can inform the development of mental health focused medication support services. [125]

11.3.3. Local provision

There are no specific services commissioned by community pharmacy which fall within the remit of mental health; however, under the core contract, pharmacies are required to deliver six public health campaigns per year. These are coordinated nationally.

It is noted that the Fuller Report (May 2022) encourages the adoption of a 'neighbourhood based' approach to supporting community mental health. This should be explored as part of the development of the said neighbourhood based approach to review the inclusion of community pharmacists into the future.

Conclusion

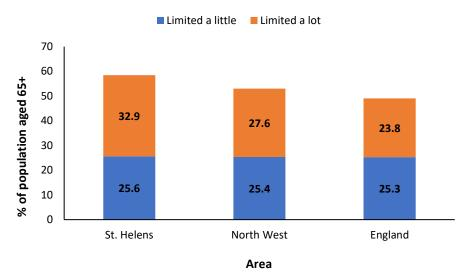
Public health campaigns will support improved mental health for residents.

11.4. Specific services for older people

11.4.1. Level of need

St Helens has an ageing population (as described in section 5.2.2), with the number of 65-84 year olds forecast to increase significantly over the next 20 years. Currently, the proportion of the population in St Helens over the age of 65 with a limiting long term illness (LLTI) is higher than the England rate, illustrating high levels of need for older people.

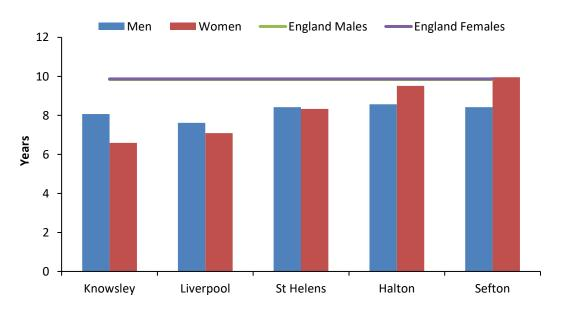
Figure 71. People aged 65 and over with a limiting long term illness (2020)



Source: POPPI 2022

St Helens has a lower disability-free life expectancy (DFLE) at age 65 than England for both males and females (Figure 72). Males in St Helens have 8.42 years of disability free life expectancy at age 65 and females in St Helens have 8.33 years of disability free life expectancy at age 65.

Figure 72. Disability-free life expectancy (DFLE) at age 65, 2018-2020



Source: ONS, 2022

11.4.1.1. Falls

Falls are the largest cause of emergency hospital admissions for older people. The rate of emergency hospital admissions for falls in St Helens is significantly higher than both the England and North West averages.

3900.0 3700.0 3500.0 3100.0 2900.0 2500.0 2100.0 1900.0

Figure 73. Emergency admissions due to falls (directly standardised rate per 100,000 population aged 65+)

Source: Fingertips

2015/16

2016/17

2019/20

2020/21

2014/15

2013/14

2012/13

11.4.1.2. Excess winter mortality

2010/11

Excess winter mortality compares the number of deaths that occurred in winter (December to March) with the average number of deaths occurring in the preceding August to November and the following April to July. In 2019/20, 120 additional deaths occurred in St Helens in the winter months than would be expected if the mortality rate was the same as in non-winter months. This means there were almost a fifth more (19.8%) deaths in winter compared to non-winter. The corresponding national excess winter mortality index (EWMI) score was 17.4%. In 2019/20, St Helens therefore performed slightly worse than the national average.

In 2019/20 there were 120 excess winter deaths in St Helens, compared with 100 in 2018/19 (a 20% increase).

Figure 74 shows EWMI scores for St Helens wards for the 5-year period 2011/12– 2015/16. Excess winter mortality index scores were highest in Rainhill (41.9) and Blackbrook (31.7) wards, where over a third more winter deaths occurred than the non-winter mortality rate. Furthermore, these two wards accounted for almost a quarter (23.7%) of excess winter deaths in St Helens over the period but contain only 12% of the borough's population.

Excess winter mortality was also above the St Helens average in Billinge (28.8), Moss Bank (25.2), Eccleston (24.9), Rainford (23.4) and West Park (20.1). By contrast, the excess winter mortality rate was lowest in Bold (-0.8) and also particularly low in Thatto Heath, Parr and Town Centre.

The three wards with the smallest number of excess winter deaths – Bold, Thatto Heath and Parr – accounted for only 7.2% of all excess winter deaths in St Helens but contain 20% of the borough's population.

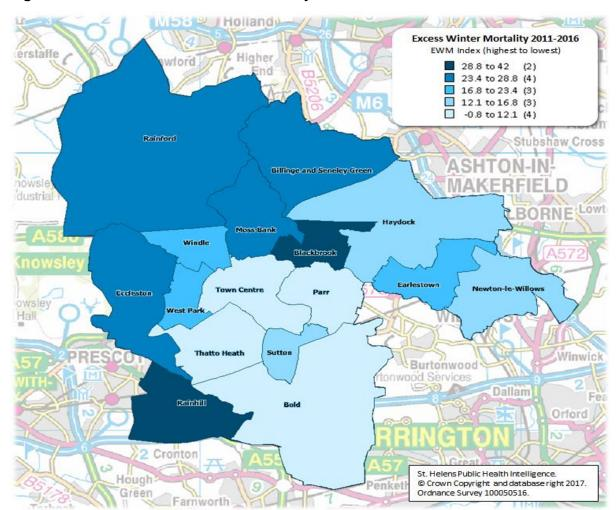


Figure 74. Excess Winter Deaths Index by St Helens wards 2010/11 – 2015/16

Source: St Helens Public Health Intelligence Team derived from HSCIC Mortality Data

It is estimated that if all older people were immunised against flu, almost 5,000 additional lives might be saved each year in England. Studies show flu immunisation amongst older people is cost-effective. Older people, as a vulnerable group, are eligible for NHS flu immunisation, and are included in groups that may be offered the flu vaccine. The national targets are based on World Health Organisation (WHO) targets. For this year, the WHO target for flu for those aged 65 years and over is 75%. Everyone aged 65 and over should be actively contacted and offered the flu vaccine. 126

A qualitative study by Evans et al 2007¹²⁷ shows that many older people do not feel vulnerable to flu and this affects their likelihood of taking up the immunisation. Both refusers and defaulters overstated adverse effects from the flu vaccine, so this is a potential target for an intervention. Individual prompts, particularly from GPs, seemed to be the most significant motivators to attend for immunisation. However, whilst influential, other research suggests that the messages healthcare workers give need to be sensitive to the reasons for non-uptake and people's views about their health.¹²⁸ ¹²⁹

Given the rise in fuel poverty, we will need to continue to focus on keeping people well and warm over the winter months. One initiative that was tried in St Helens was sending out a winter well pack to nearly 5000 clinically vulnerable residents, which included access to a vitamin D voucher. Work is being undertaken to continue this support during Winter 2022/23.

11.4.2. Evidence of effective interventions in the community pharmacy setting

Qualitative research shows older people value continuity of personalised pharmaceutical care which enables them to build a trusting relationship over time. There can be a lack of awareness of services already available from community pharmacies. Good communication from the community pharmacy helped to improve the experience. Dexterity problems can affect a sizeable proportion of older people. Whilst this is a manufacturing issue, community pharmacy staff are on hand and should check if this is an issue when dispensing. Assisting patients with dementia (and their carers) in respect of medications is a particular problem. As prevalence of this condition rises, ways of addressing this will become more pressing.

Community pharmacy-based services assessing older women's risk of osteoporosis were well received and were able to identify women at different levels of risk.^[133] Those that followed up women post intervention found they had made lifestyle changes such as increased calcium in the diet, increased physical activity and relevant medication.^{[134][135][136]}.

NICE guidance on medicines management in care homes was published in March 2014. [137] It states that helping residents to help look after and take their medicines themselves is important in enabling residents to retain their independence. Care home staff should assume residents are able to look after and manage their own medicines when they move into a care home, unless indicated otherwise. An individual risk assessment should be undertaken to determine the level of support a resident needs to manage their own medicines.

The guideline considers all aspects of managing medicines in care homes and recommends that all care home providers have a care home medicines policy. The policy should ensure that processes are in place for safe and effective use of medicines in the care home. Sections of the guideline provide recommendations for different aspects of managing medicines covered by the care home medicines policy.

11.4.3. Local provision

Locally the annual seasonal flu vaccination programme is primarily managed through GP practices and is commissioned through NHS England. The uptake of flu vaccination in older people is generally good and exceeds national targets. However, more needs to be done to target the younger 'at risk groups'.

Conclusion

Flu vaccinations for people who are 'at risk' will be given aligned to the "national flu letter".

There are opportunities to work with community pharmacies on assessing the risk of osteoporosis in women. This has/is part of the St Helens 'Falls Strategy', support of which should be continued as part of the development of pharmacy services into the future.

11.5. Dementia

11.5.1. Level of need

In 2020, St Helens was accredited as a Dementia Friendly Community by the Alzheimer's Society, recognising the ongoing work towards promoting dementia awareness. St Helens is experiencing increasing numbers of people diagnosed with dementia. The increasing ageing population means that the burden of dementia locally is set to rise. Early detection of dementia can help to improve the outcomes for the individuals and their carers.

The recorded prevalence of dementia by GP practice population in St Helens is higher than the England average.

Table 13. Prevalence of patients diagnosed with dementia, 2009-10 to 2020-21

Period	St Helens	North West	England
2009-10	0.4%	0.5%	0.5%
2010-11	0.4%	0.5%	0.5%
2011-12	0.6%	0.6%	0.5%
2012-13	0.7%	0.6%	0.6%
2013-14	0.7%	0.7%	0.6%
2014-15	0.8%	0.8%	0.7%
2015-16	1.0%	0.8%	0.8%
2016-17	1.0%	0.8%	0.8%
2017-18	0.9%	0.8%	0.8%
2018-19	1.0%	0.8%	0.8%
2019-20	1.0%	0.8%	0.8%
2020-21	0.8%	0.7%	0.7%

Source: QOF data from Mental Health Dementia and Neurology Profiles, Fingertips

In 2020/21 the prevalence in St Helens is 0.8% (n=1667), which compares with an England prevalence of 0.7%. When considering these figures, it is important to also bear in mind that there is potentially an unmet need, since not all people with dementia have a diagnosis.

NHS Digital data relating to April 2022 reveals that in St Helens, there are 1,682 patients aged 65+ with a diagnosis of dementia but estimates that there are 2,494 patients aged 65+ with dementia, thus meaning that St Helens has a 67.4% diagnosis rate among patients over 65 years. This is a higher diagnosis rate compared to England (61.8%).

St Helens has a Dementia Friendly Community Group to address the issues concerning dementia including falls reduction.

11.5.2. Evidence of effective interventions in the community pharmacy setting

Dementia screening on a population basis is not recommended by NICE. However, vascular dementia awareness is part of the NHS Health Check Programme. There is very little international evidence on the use of community pharmacy for dementia screening; however a study in the United States did show that screening people 'at risk' in community pharmacy was easily incorporated into the system. ¹³⁸ In England, there is little published evidence on the commissioning of community pharmacies to deliver dementia screening; however South Manchester Clinical Commissioning Group is undertaking a pilot of dementia screening that is due to be published this year.

11.5.3. Local service

Dementia screening is undertaken by general practitioners. A project to increase screening in general practice has seen an increase in the number of people diagnosed in St Helens and as a result, the local prevalence is higher than in neighbouring boroughs. Patients diagnosed will be seen by the Later Life Memory Service provided by Mersey Care.

Conclusion

Further research needs to be undertaken to ascertain the effectiveness of dementia screening.

Community pharmacies can take an active role in dementia by encouraging Dementia Friends and signing up to support the Dementia Friendly Community Group.

11.6. Obesity

11.6.1. Level of need

Two in three men and one in two women in St Helens are overweight or very overweight (obese). There is a particular problem in St Helens; much higher levels of young adults are overweight than in other Merseyside areas and nationally. Twice as many children in Year 6 are obese than in reception year. Young adults, children and families are a particular priority for action. Small imbalances can have a large impact over time; for example, a weight gain in adults of only 2lbs per year leads to an increase in weight of nearly 3 stone over a 20 year period.

Being very overweight dramatically increases the risk of diabetes, heart disease, mental health problems and joint problems. There are 10,000 people with diabetes in St Helens and 33,000 with high blood pressure. This is likely to increase in the coming years.

Unhealthy weight costs the NHS in St Helens £14 million annually and the St Helens economy an additional £45 million annually through lost productivity. Being overweight reduces life by an average of 3 years and being very overweight reduces life by an average of 8 years.¹³⁹

11.6.2. Evidence of effective interventions in the community pharmacy setting

There is little systematic evidence on the use of community pharmacies in the management of obesity. However, there are some examples of weight management services in community pharmacies which show promising results, showing weight loss equivalent to those in other primary care settings.¹⁴⁰ ¹⁴¹ ¹⁴² ¹⁴³

11.6.3. Local service

Currently there are no weight management services within community pharmacies in St Helens. Results from the pharmacy survey revealed that 82% identified that they would be willing and able to provide weight management services if commissioned. The services to support weight management fall into three main categories described below:

Self-care: Many people can achieve their energy balance without the aid of formal services although they may access information from a range of sources. They may make use of food products that are identified as being "lighter", "healthy living" or lower in fat or calories. They may also access a range of leisure, sports or fitness services and opportunities in their local community.

Informal weight management services: Slimming World and Weight Watchers are popular in St Helens as elsewhere in the UK. They provide group support and motivation and focus on reducing calorie intake through a healthy diet. Generally, they do not provide physical activity programmes. An estimated 5,000 people self-fund through these groups in St Helens per year. These programmes can be evidence based and form part of an overall offer as recommended by the National Institute for Clinical Excellence. However, we do not have evidence on outcomes and anecdotal feedback suggests that some participants may not achieve long term change and experience weight gain when they stop attending.

Formal weight management programmes: Commissioned by St Helens Borough Council and delivered by St Helens Wellbeing Service. They are evidence based and demonstrate improvements for those who complete the programmes.

Conclusion

At this time, there are no plans to commission weight management services from community pharmacies due to the lack of evidence for effectiveness.

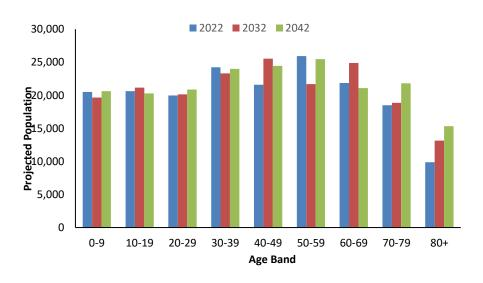
12. Future needs

12.1. Resident population forecasts

The population of St Helens is projected to reach 193,555 by 2042. This will mean a greater demand on services, particularly for the elderly.

The estimated projected population by different age groups in St Helens is plotted in Figure 75, along with forecasts of the population for 2032 and 2042. The proportion of older residents increases in 2032 and again in 2042 as the population ages. In 2022, the largest 10 year cohort in the borough are those aged 50-59 years. As this group ages (and as there is not expected to be sizeable migration in and out of the borough), this means that the largest 10 year group in 2032 is predicted to be those aged 60-69 years.

Figure 75. Population projections for St Helens by age group, for 2022, 2032 and 2042



Source: ONS Population Projections 2021

By 2042, the number of people aged 60 years and over is projected to increase from 50,248 to 58,211 (an increase of 16%). The number of people aged 80 years and over is projected to increase from 9,855 to 15,321 (an increase of 55%). This suggests there will be a greater need for older people's services over the next 20 years. However, over the lifecycle of this Pharmaceutical Needs Assessment, the population is not expected to change significantly, with the overall population increasing from 183,099 in 2022 to 184,977 in 2025 (an increase of 1,878).

12.2. Housing

12.2.1. Future development

St Helens Borough Council is preparing a new Local Plan for the borough that will allocate land for development up to 2033 and safeguard land to meet development needs post-2033. The Local Plan Preferred Options (LPPO) was published for consultation in December 2016.

This plan aims to provide housing land in or adjacent to every key settlement in the borough: St Helens Core Area; Blackbrook and Haydock; Newton-le-Willows and Earlestown; Rainford; Billinge; Garswood; and Rainhill. This will be achieved through the development of suitable and available brownfield and greenfield sites in the urban area and as there is not enough of these sites to meet needs, greenfield sites on the edge of the urban area will be removed from the green belt through the process of adopting the new Local Plan. The Local Plan Preferred Options draft policies map which illustrates proposed local plan green belt allocations is available to view on the St Helens Borough Council website.

The majority of new housing for the new Local Plan from 2018 to 2033 will still come from brownfield sites (approximately 59%). The plan is to create 10,830 additional dwellings up to 2033.

The new Local Plan still needs to be finalised, taking account of the consultation comments received at the Preferred Options consultation stage and any relevant new evidence. The plan is unlikely to be finalised and adopted until late 2018 / 2019.

13. Conclusions

As part of the production of the PNA document, a review of community pharmacy services was undertaken in relation to population needs, services offered and local/national requirement(s).

This allowed a series of conclusions to be made with recommendations as required for each of the services. The below table indicates what these services are and what conclusions have been made from the completion of this review.

Criteria	Conclusion			
Pharmacy services	The current pharmacy services across the borough are adequate to meet the needs of the residents.			
Stop smoking services	Stop smoking services are adequate and can be accessed via community pharmacy and specialist smoking cessation services across the borough.			
Emergency Hormonal Contraception (EHC)	EHC is accessible throughout the borough, however there is still a need to promote good sexual health advice and EHC as part of working within a multi-agency teenage pregnancy task group. It is considered that this service provision is adequate.			
Needle and Syringe Programme (NSP) and Supervised Consumption	 NSP – Currently there is an adequate number and distribution of services providing NSP based on local need. Supervised Consumption – There is an adequate provision of this service in St Helens based on our knowledge of the local need, which can be accessed via community pharmacy and specialist services across the borough. 			
Alcohol consumption	We will continue to work with pharmacies and review the evidence and feasibility of establishing support in pharmacies to reduce alcohol consumption.			
Services that (positively) impact on long term conditions and hospital admissions	 Care at the Chemist – Most patient facing pharmacies provide a minor ailment scheme. Monitored Dosage System (MDS) – All of the pharmacies who responded to the survey stated that they provide MDS, 41 free of charge and four with a charge applied. NHS DMS is an essential service provided by all pharmacists. Access to flu vaccinations (nationally commissioned service) is adequate – it is noted that it is not the responsibility of the Local Authority (St Helens) to commission flu vaccinations, it is up to the individual pharmacists. As part of the development of pharmacy contracts, we will continue to encourage that all pharmacists offer flu vaccinations. There is a good provision of service from pharmacists across the borough. 			
On-demand availability of palliative care	There is generally adequate provision of palliative care services throughout the borough.			

Criteria	Conclusion
Antimicrobial resistance (AMR)	Pharmacies have a role in increasing public awareness of AMR and providing information on how the public can help reduce antibiotic use.
Minor eye conditions	It is considered that this service is adequate.
Key health areas not currently provided	The efficacy of offering additional health checks (such as assessing for type 2 diabetes) should be investigated (as a commissioned service). The effectiveness and costs of these checks should be investigated as part of the development of pharmacy contracts into the future.
Early long-term detection of cancers.	Public health campaigns will support the early detection of cancers.
Mental health	Public health campaigns will support improved mental health for residents.
Services for older people	 Flu vaccinations for people who are 'at risk' will be dispensed aligned to the 'national flu letter'. There are opportunities to work with community pharmacies on assessing the risk of osteoporosis in women. This has/is part of the St Helens 'Falls Strategy', support of which should be continued as part of the development of pharmacy services into the future.
Obesity	At this time, there are no plans to commission weight management services from pharmacies due to the lack of evidence for effectiveness.
Dementia	Further research needs to be undertaken to ascertain the effectiveness of dementia screening. Community pharmacists can take an active role in dementia by encouraging 'Dementia Friends' and by signing up to the Dementia Friendly Community Group.

This document has been provided to allow the residents of St Helens, partners, stakeholders and interested parties to read, comment and suggest recommendations for pharmacy provision across St Helens as a borough.

An initial consultation was undertaken between 1st July and 31st August 2022. Due to further information becoming available it was decided to update the PNA document (this document) and extend the consultation from 14th November to 12th December 2022, allowing partners, residents and other interested stakeholders to make comment(s) on this document.

This second consultation has now been completed. The comments from this can be seen in Appendix 5.

The responses to the comments were broken down into:

- · Comment noted
- Comment noted and document updated with comment information
- Comment noted and if required a response given
- Comment noted and explanation given for not being accepted

The comments included:

- The document was too technical and difficult to read/follow
- Some of the pharmacy services provided information that was incorrect, so this has been updated in the document
- A small amount of the technical terminology used was incorrect, this has been corrected in the document
- The CCG is no longer in existence this has been removed from the document

As noted above, we received several comments in relation to the technical nature of the document. We have taken the decision to create an "easier to read" version of the document, which should allow residents to better understand what services are available from our community pharmacists.

14. Appendix 1: Policy context 'A Vision for Pharmacy in the New NHS'

In the last five years, the pace of change for NHS community pharmaceutical services has probably been more rapid than at any other time in the last 60 years. In that same period, community pharmacy has featured more prominently in how to improve services, how its potential can be more widely recognised by the NHS and by other health professionals, and how its ability to respond innovatively and creatively can be better utilised. That is what was intended when the Department of Health launched *A Vision for Pharmacy in the New NHS* in July 2003, that identified and aligned the ambitions for pharmacy alongside the wider ambitions for the NHS as a whole.

The current policy context shaping the direction of pharmacy services has its roots in the publication of 'Choosing Health' published by the Government in 2004. This programme of action aimed to provide more of the opportunities, support and information people want to enable them to improve their health.

'Choosing Health Through Pharmacy'

As part of the *Choosing Health* programme, the Government made a commitment to publish a strategy for pharmaceutical public health which expanded the contribution that pharmacists, their staff and the premises in which they work can make to improving health and reducing health inequalities.

This strategy recognised that pharmacists work at the heart of the communities they serve and they enjoy the confidence of the public. Every day, they support self-care and provide health messages, advice and services in areas such as diet, physical activity, stop smoking and sexual health.

A New Contractual Framework

As part of the *Vision for Pharmacy* a new community pharmacy contractual framework was put in place in April 2005. It comprises three tiers of services – essential, advanced and local enhanced services:

- Essential services are those which every pharmacy must provide, including dispensing.
- Advanced services are those which, subject to accreditation requirements, a pharmacy contractor can choose to provide.
- Local enhanced services, such as health and lifestyle advice or help for substance misusers, are commissioned locally direct with contractors.

Community pharmacies are remunerated through this national contractual framework, the majority of the income to community pharmacy is made through fees, allowances and retained purchasing profit which is controlled at a national level to provide an agreed return on investment to pharmacy contractors. In return pharmacy contractors must provide certain specified services at agreed times. Around 85% of community pharmacy income nationally comes from NHS services. A growing source of income to community pharmacies comes from providing enhanced services commissioned by PCTs. Pharmacies provide both NHS funded care and services that are paid for directly by the patient. Some community pharmacies provide these non-NHS services to our population. These include:

- Over the counter medication, including supply of Emergency Hormonal Contraception and smoking cessation
- Measurements like blood pressure, weight and height
- Diagnostic tests like cholesterol and blood glucose

The community pharmacy contract has been updated to reflect evidence-based reviews for the best practice, feedback from residents/users and national approaches. The contract will be updated as and when required to ensure it is providing the most effective care for patients, based on the holistic needs from both a national and local view.

'Our health, our care, our say'

This White Paper in January 2006 set out a new strategic direction for improving the health and wellbeing of the population. It focused on a strategic shift to locate more services in local communities closer to people's homes. This recognised the vital role that community pharmacies have in providing services which support patients with long term conditions and make treatment for minor illnesses accessible and convenient.

'NHS Next Stage Review'

The final report set out a vision of an NHS that gives patients and the public more information and choice, works in partnership and has quality of care at its heart – quality defined as clinically effective, personal and safe. The changes that are now being taken forward, locally and nationally, will see the NHS deliver high quality care for all users of services in all aspects, not just some. It will see services delivered closer to home, a much greater focus on helping people stay healthy and a stronger emphasis on the NHS working with local partners. Pharmacy has a key role to play in delivering this vision, particularly as a provider of services which prevent ill-health, promote better health for all and improve access to services within communities.

'Pharmacy in England - Building on strengths delivering the future'

In April 2008 the Government set out its plans in the Pharmacy White Paper and subsequently a consultation was undertaken on the proposed changes to the regulations for pharmacy.

This White Paper sets out a vision for improved quality and effectiveness of pharmaceutical services, and a wider contribution to public health. Whilst acknowledging good overall provision and much good practice amongst providers, it revealed several areas of real concern about medicines usage across the country which it seeks to address through a work programme which will challenge and engage PCTs, pharmacists and the NHS.

It identifies practical, achievable ways in which pharmacists and their teams can improve patient care in the coming years. It sets out a reinvigorated vision of pharmacy's potential to contribute further to a fair, personalised, safe and effective NHS. This vision demonstrates how pharmacy can continue, and expand further, its role in an NHS that focuses as much on prevention as it does on treating sick people, helping to reduce health inequalities, supporting healthy choices, improving quality and promoting wellbeing for patients and public alike.

This White Paper has put forward a broad range of proposals to build on progress over the last three years which has succeeded in embedding community pharmacy's role in improving health and wellbeing and reducing health inequalities. An overview is set out below in Figure 76. This includes proposals for nationally commissioned additions to the contract in future years for how pharmacies will, over time:

- offer NHS funded treatment for many minor ailments (e.g. coughs, colds, stomach problems) for people who do not need to go to their local GP;
- provide specific support for people who are starting out on a new course of treatment for long term conditions such as high blood pressure or high cholesterol; and
- be commissioned based on the range and quality of services they deliver.

Figure 76. Pharmacy White Paper – Summary

Building on strengths - delivering the future

The Aims of the White Paper, Pharmacy in England

Supporting healthy living and better care

Community pharmacies will become 'healthy living' centres providing a primary source of information for healthy living and health improvement.

Pharmacy will be integrated into public health initiatives such as stop smoking, sexual health services and weight management, or offer screening for those at risk of vascular disease – an area where there are significant variations in access to services and life expectancy around the country.

Better, safe use of medicines

Safe medication practices should be embedded in patient care by identifying, introducing and evaluating systems designed to reduce unintended hospital admissions related to medicines use.

Identifying specific patient groups for MURs, using MURs and repeat dispensing to identify and reduce the amount of unused medicines and including pharmacists in care pathways for long term conditions are all examples of this.

Access and choice

Community pharmacies improve access and choice through more help with medicines. This will be realised by developing MURs, repeat dispensing, access to urgent medicines, emergency supply and working with hospitals on medicine reconciliation.

Integration and interfaces

Community based pharmaceutical care will be developed which will involve creating new alliances between hospital and community pharmacists as well as primary care pharmacists and pharmacy technicians.

Quality

Underpinning all of this in the White Paper and the other policy drivers mentioned earlier is continual improvement in quality. This is a recurring theme throughout all the policy drivers currently influencing the development of community pharmacy. This refers to staff, premises and services alike. PCTs have a responsibility to ensure continuous quality by monitoring the community pharmacy services against the strategic tests.

'Healthy lives, healthy people'

The public health strategy for England (2010) says:

"Community pharmacies are a valuable and trusted public health resource. With millions of contacts with the public each day, there is real potential to use community pharmacy teams more effectively to improve health and wellbeing and to reduce health inequalities."

This will be relevant to local authorities as they take on responsibility for public health in their communities.

In addition, community pharmacy is an important investor in local communities through employment, supporting neighbourhood and high street economies, as a health asset and long term partner.

Equity and excellence: Liberating the NHS (2010)

"Information, combined with the right support, is the key to better care, better outcomes and reduced costs. Patients need and should have far more information and data on all aspects of healthcare, to enable them to share in decisions made about their care and find out much more easily about services that are available. Our aim is to give people access to comprehensive, trustworthy and easy to understand information from a range of sources on conditions, treatments, lifestyle choices and how to look after their own and their family's health".

Community pharmacy is at the forefront of self-care, health promotion and is ably qualified to assist people to manage long term conditions, the vast majority of which are managed via the use of medication. Advanced services under the contract should be maximised to ensure patients get access to the support they need.

October 2011 - Market entry by means of pharmaceutical needs assessments and quality and performance (market exit)

The NHS Act 2006 required the Secretary of State for Health to make regulations concerning the provision of NHS pharmaceutical services in England. The Health Act 2009 amended these provisions by providing that PCTs must develop and publish PNAs; and PCTs would then use their PNAs as the basis for determining entry to the NHS pharmaceutical services market.

The Health Act 2009 also introduced new provisions which allow the Secretary of State to make regulations about what remedial actions PCTs can take against pharmacy and dispensing appliance contractors who breach their terms of service or whose performance is poor or below standard.

The first set of regulations dealing with the development and publication of PNAs, the NHS (Pharmaceutical Services and Local Pharmaceutical Services) (Amendment) Regulations 2010 (S.I. 2010/914) were laid on 26th March 2010 and came into force on 24th May 2010.

Later the National Health Service (Pharmaceutical Services) Regulations 2012 ("the 2012 Regulations") and draft guidance came into force concerning the remaining provision under the Health Act 2009.

Section 128A of NHS Act 2006, as amended by Health Act 2009 and Health and Social Care Act 2012

From 1st April 2013, every HWB in England will have a statutory responsibility to publish and keep up to date a statement of the needs for pharmaceutical services of the population in its area, referred to as a PNA. This is of particular relevance for local authorities and commissioning bodies. Guidance outlines the steps required to produce relevant, helpful and legally robust PNAs.

Consolidation applications

On 5th December 2016, amendments to the 2013 Regulations come into effect. NHS pharmacy businesses may apply to consolidate the services provided on two or more sites onto a single site. Applications to consolidate will be dealt with as "excepted applications"

under the 2013 Regulations, which means they will not be assessed against the PNA. Instead, consolidation applications will follow a simpler procedure, the key to which is whether or not a gap in pharmaceutical service provision would be created by the consolidation. Some provision is also made in respect of continuity of services so, if NHS England commissions enhanced services from the contract of the closing premises, then the applicant is required to give an undertaking to continue to provide those services following consolidation.

If NHS England is satisfied that the consolidation would create a gap in pharmaceutical services provision, it must refuse the application.

If NHS England grants the application, it must then refuse any further "unforeseen benefits applications" seeking inclusion in the pharmaceutical list, if the applicant is seeking to rely on the consolidation as a reason for saying there is now a gap in provision, at least until the next revision of the PNA.

July 2019 - The Community Pharmacy Contractual Framework for 2019/20 to 2023/24: supporting delivery for the NHS Long Term Plan

This builds upon the reforms started in 2015 with the introduction of the QPS to move pharmacies towards a much more clinically focused service whilst confirming community pharmacy's future as an integral part of the NHS, delivering clinical services as a full partner in local Primary Care Networks.

15. Appendix 2: Community pharmacy addresses and opening hours

Table 14. Community pharmacy addresses and opening hours

			Comr	nunity Pharma	cy Addresses a	and Opening Hou	rs			
Pharmacy Name	Address	Ward	Postcode	Monday	Tuesday	Wednesday	Thursday	Friday	Saturday	Sunday
ASDA Pharmacy	Kirkland Street	Town Centre	WA10 2EF	08:00-23:00	07:00-23:00	07:00-23:00	07:00-23:00	07:00-23:00	07:00-22:00	10:30-16:30
Heath Pharmacy	18-20 Elephant Lane	Thatto Heath	WA9 5QW	07:00-23:00	07:00-23:00	07:00-23:00	07:00-23:00	07:00-23:00	08:00-22:00	10:00-16:00
Millennium Centre Pharmacy	Corporation Street	Town Centre	WA10 1HJ	07:30-22:00	07:30-22:00	07:30-22:00	07:30-22:00	07:30-22:00	07:30-22:00	09:00-22:00
St Helens Pharmacy	130 Duke Street	Windle	WA10 2JL	07:00-22:30	07:00-22:30	07:00-22:30	07:00-22:30	07:00-22:30	07:00-22:30	Closed
Tesco Pharmacy	St Helens Linkway	Town Centre	WA9 3AL	08:00-22:30	06:30-22:30	06:30-22:30	06:30-22:30	06:30-22:30	06:30-22:00	11:00-17:00
Four Acre Chemist	1&2 Four Acre Lane	Bold	WA9 4BZ	06:00-23:59	06:00-23:59	06:00-22:40	06:00-22:40	06:00-22:40	06:00-20:00	Closed
Brian H Donlon Pharmacy	Woodside Healthcare Centre	Haydock	WA11 0NA	08:00-21:00	08:00-21:00	08:00-21:00	08:00-21:00	08:00-21:00	09:00-21:00	09:00-21:00
Boots Pharmacy	Unit 3, Ravenhead Retail Park	Town Centre	WA9 1JF	09:00-20:00	09:00-20:00	09:00-20:00	09:00-20:00	09:00-20:00	09:00-18:00	10:30-16:30
Taylor's Pharmacy	210 West End Road	Blackbrook	WA11 0AN	09:00-19:00	09:00-19:00	09:00-19:00	09:00-19:00	09:00-19:00	09:00-16:00	Closed
Well Pharmacy	Lowe House Health Centre	Town Centre	WA10 2DJ	08:00-18:30	08:00-18:30	08:00-18:30	08:00-18:30	08:00-18:30	Closed	Closed
Boots Pharmacy	8 Church Street	Town Centre	WA10 1BD	09:00-17:30	09:00-17:30	09:00-17:30	09:00-17:30	09:00-17:30	09:00-17:30	Closed
Boots Pharmacy	32 Market Street	Earlestown	WA12 9AN	09:00-17:30	09:00-17:30	09:00-17:30	09:00-17:30	09:00-17:30	09:00-17:00	Closed
Lloyds Pharmacy	60-62 Duke Street	Town Centre	WA10 2JG	08:00-18:00	08:00-18:00	08:00-18:00	08:00-18:00	08:00-18:00	Closed	Closed
Lloyds Pharmacy	Legh Street	Earlestown	WA12 9NF	08:30-18:30	08:30- 12:00,14:00- 18:30	08:30- 12:00,14:00-18:30	08:30- 12:00,14:00- 18:30	08:30- 12:00,14:00- 18:30	Closed	Closed
Well Pharmacy	Mill Street Medical Centre	Town Centre	WA10 2BD	08:30-18:30	08:30-18:30	08:30-18:30	08:30-18:30	08:30-18:30	Closed	Closed
Chain Lane Pharmacy	Unit 9, The Shopping Centre	Blackbrook	WA11 9HB	09:00-18:00	09:00-18:00	09:00-18:00	09:00-18:00	09:00-18:00	09:00-13:00	Closed
Fingerpost Pharmacy	80-82 Higher Parr Street	Town Centre	WA9 1AF	09:00-18:00	09:00-18:00	09:00-18:00	09:00-18:00	09:00-18:00	09:00-13:00	Closed
Lloyds Pharmacy	473 Warrington Road	Rainhill	L35 4LL	09:00-18:00	09:00-18:00	09:00-18:00	09:00-18:00	09:00-18:00	09:00-13:00	Closed
Well Pharmacy	11 Rainford Road	Billinge and Seneley Green	WN5 7PF	09:00-18:00	09:00-18:00	09:00-18:00	09:00-18:00	09:00-18:00	09:00-13:00	Closed

			Comn	nunity Phar <u>ma</u>	cy Address <u>es</u> :	and Opening Hou	rs			
Pharmacy Name	Address	Ward	Postcode	Monday	Tuesday	Wednesday	Thursday	Friday	Saturday	Sunday
Lloyds Pharmacy	11 Junction Lane	Sutton	WA9 3JN	09:00-18:00	09:00- 12:00,13:30- 18:00	09:00- 12:00,14:00-18:00	09:00- 12:00,13:30- 18:00	09:00- 12:00,13:30- 18:00	09:00-12:00	Closed
P A White Chemist	56-58 North Road	Town Centre	WA10 2TR	09:00-18:30	09:00-18:30	09:00-18:30	09:00-18:30	09:00-18:30	Closed	Closed
Peak Pharmacy	5-6 Concourse Way	Parr	WA9 3QW	08:45- 13:00,13:30- 18:00	08:45- 13:00,13:30- 18:00	08:45- 13:00,13:30-18:00	08:45- 13:00,13:30- 18:00	08:45- 13:00,13:30- 18:00	09:00-12:00	Closed
Well Pharmacy	18 Church Road	Rainford	WA11 8HE	09:00-17:30	09:00-17:30	09:00-17:30	09:00-17:30	09:00-17:30	09:00-13:00	Closed
Well Pharmacy	The Pharmacy	Billinge and Seneley Green	WN5 7LY	08:30-18:00	08:30-19:00	08:30-19:00	08:30-14:00	08:30-19:00	Closed	Closed
Rowlands Pharmacy	Four Acre Health Centre, Burnage Avenue	Bold	WA9 4QB	09:00-18:00	09:00-18:00	09:00-18:00	09:00-18:00	09:00-18:00	Closed	Closed
Well Pharmacy	60 Bickerstaffe Street	Town Centre	WA10 1DS	09:00-17:30	09:00-17:30	09:00-17:30	09:00-17:30	09:00-17:30	09:00-12:30	Closed
Atlas Pharmacy	Fingerpost Park Health Centre	Town Centre	WA9 1LN	09:00-18:00	09:00-18:00	09:00-18:00	09:00-18:00	09:00-18:00	Closed	Closed
Bradlegh Road Pharmacy	Newton Community Hospital	Newton	WA12 8RB	09:00-18:00	09:00-18:00	09:00-18:00	09:00-18:00	09:00-18:00	Closed	Closed
Farleys Chemist	59 Higher Parr Street	Town Centre	WA9 1AD	09:00-18:00	09:00-18:00	09:00-18:00	09:00-18:00	09:00-18:00	Closed	Closed
Garswood Pharmacy	Garswood Health Centre	Billinge and Seneley Green	WN4 0XD	09:00-18:00	09:00-18:00	09:00-18:00	09:00-18:00	09:00-18:00	Closed	Closed
Longsters Pharmacy	578 Warrington Road	Rainhill	L35 4LZ	09:00-18:00	09:00-18:00	09:00-18:00	09:00-18:00	09:00-18:00	Closed	Closed
Liverpool Road Pharmacy	79 Liverpool Road	Town Centre	WA10 1PQ	09:00-17:30	09:00-18:30	09:00-17:30	09:00-17:30	09:00-18:30	Closed	Closed
Heaton's Pharmacy	21 Bassenthwaite Avenue	Moss Bank	WA11 7AB	09:00- 13:00,14:00- 18:00	09:00- 13:00,14:00- 18:00	09:00- 13:00,14:00-18:00	09:00- 13:00,14:00- 18:00	09:00- 13:00,14:00- 18:00	09:00-13:00	Closed
Rowlands Pharmacy	1 Leslie Road	West Park	WA10 3EQ	09:00- 13:00,14:00- 18:00	09:00- 13:00,14:00- 18:00	09:00- 13:00,14:00-18:00	09:00- 13:00,14:00- 18:00	09:00- 13:00,14:00- 18:00	Closed	Closed
Millennium Pharmacy	29-31 Shaw Street	Town Centre	WA10 1DG	09:00- 13:00,14:00- 18:00	09:00- 13:00,14:00- 18:00	09:00- 13:00,14:00-18:00	09:00- 13:00,14:00- 18:00	09:00- 13:00,14:00- 18:00	09:00-12:30	Closed
Boggiano's Pharmacy	Millfields	Eccleston	WA10 5NS	09:00-18:00	09:00-18:00	09:00-18:00	09:00-18:00	09:00-18:00	09:00-13:00	Closed
Ashcroft Chemist	97 Greenfield Road	Windle	WA10 6SL	09:00- 13:00,14:00- 18:00	09:00- 13:00,14:00- 18:00	09:00- 13:00,14:00-18:00	09:00-13:00	09:00- 13:00,14:00- 18:00	09:00-13:00	Closed

			Comr	nunity Pharmad	y Addresses a	and Opening Hou	'S			
Pharmacy Name	Address	Ward	Postcode	Monday	Tuesday	Wednesday	Thursday	Friday	Saturday	Sunday
Rowlands Pharmacy	65 Market Street	Earlestown	WA12 9BS	09:00- 13:00,14:00- 18:00	09:00- 13:00,14:00- 18:00	09:00- 13:00,14:00-18:00	09:00- 13:00,14:00- 18:00	09:00- 13:00,14:00- 18:00	09:00-12:00	Closed
iPharm	Unit 18 Neills Road	Bold	WA9 4TU	09:00-17:30	09:00-17:30	09:00-17:30	09:00-17:30	09:00-17:30	Closed	Closed
Lloyds Pharmacy	Rainbow Medical Centre	Sutton	WA9 3PN	09:00-18:00	09:00-17:00	09:00-17:30	09:00-17:30	09:00-17:30	Closed	Closed
Well Pharmacy	36 Church Road	Rainford	WA11 8HD	08:45-18:15	08:45-18:15	08:45-18:15	08:45-18:15	08:45-18:15	Closed	Closed
Jackson's Chemist	181 Cambridge Road	West Park	WA10 4HA	09:00- 13:00,14:00- 17:30	09:00- 13:00,14:00- 17:30	09:00- 13:00,14:00-17:30	09:00-12:30	09:00- 13:00,14:00- 17:30	09:00- 13:00,14:00- 17:00	Closed
Rowlands Pharmacy	13 Ashtons Green Drive	Parr	WA9 2AP	09:00- 13:00,14:00- 17:30	09:00- 13:00,14:00- 17:30	09:00- 13:00,14:00-17:30	09:00- 13:00,14:00- 17:30	09:00- 13:00,14:00- 17:30	09:00-12:00	Closed
Clarks Pharmacy	196 Robins Lane	Sutton	WA9 3PB	09:00-17:00	09:00-17:00	09:00-17:00	09:00-17:00	09:00-17:00	Closed	Closed
Jolley's Chemist	77 High Street	Newton	WA12 9SL	09:00- 13:00,14:00- 18:00	09:00- 13:00,14:00- 18:00	09:00- 13:00,14:00-18:00	09:00- 13:00,14:00- 18:00	09:00- 13:00,14:00- 18:00	Closed	Closed
MedsTou	Unit 17 Lea Green Business Park	Bold	WA9 4TR	09:00- 13:00,14:00- 18:00	09:00- 13:00,14:00- 18:00	09:00- 13:00,14:00-18:00	09:00- 13:00,14:00- 18:00	09:00- 13:00,14:00- 18:00	Closed	Closed

16. Appendix 3: Community pharmacy public questionnaire

16.1. Findings from the public consultation

Autumn and Winter 2021

16.1.1. Background

The St Helens People's Board has a responsibility to assess the pharmaceutical needs of St Helens, in order to ascertain whether there are enough pharmaceutical services available to ensure that the needs of the population are being met.

16.1.2. Introduction

A formal public consultation was conducted in order to understand what the public require from pharmacies, whether they are satisfied with their pharmacy services and to determine what local people need from pharmaceutical services now and what may be required in the future.

A press release was created with a link to the survey and was published on the council website and shared on the council social media channels. It was also shared with a variety of partners for them to share through their communication channels including NHS Cheshire and Merseyside, Healthwatch, the Library Service, Halton and St Helens VCA etc.

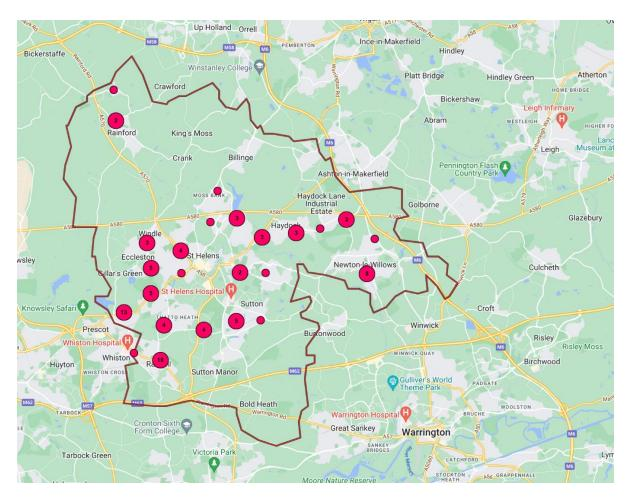
The consultation ran throughout Autumn and Winter 2021 and received 143 responses. St Helens residents were asked their opinion on various aspects of their pharmacy experience, including:

- Availability of medicines
- Opening hours
- Location
- Accessibility
- Private consultations

This report summarises the public responses from the consultation, percentages are calculated from the number of responses to that question in particular and are rounded to the nearest whole number. Additional comments feature in the supplementary feedback section.

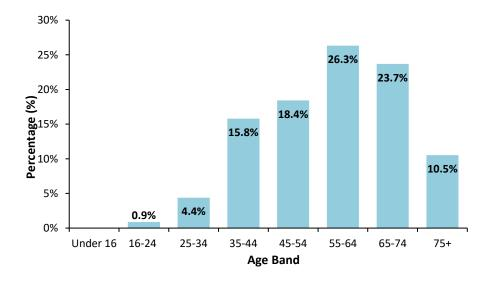
16.1.3. Demographics of respondents

Of the 134 people who responded to the survey, 97 provided valid postcodes. The map on the following page depicts the places of residence of the survey respondents in St Helens.



Although the survey aims to provide a condensed picture of the borough, the representation is not always accurate given that the majority of respondents were female (72%, n = 81). Over a quarter of respondents were in the age range of 55-64 years (26.3%), with 65-74 year olds the next largest cohort at 23.7%. The younger St Helens population (under 35 years) are not well represented. The age distribution of respondents is shown in Figure 77.

Figure 77. Percentage of survey respondents by age band



Of the 113 people who responded to the ethnicity question, 97% of people identified themselves as 'White'. One individual answered, 'Black British', and two individuals identified themselves as 'Asian'.

When asked about their religion, 31.2% (out of 109 respondents) stated they did not have any religious belief.

97% of people (95 respondents) with a religious belief classified themselves as Christian. When asked about sexual orientation, 94% of the respondents stated that they were heterosexual (101 of 108 that answered), two stated they were gay or lesbian, and five stated they would rather not say.

16.1.4. Health status

A total of 114 people responded to whether they had any disabilities. Of those 114, 24 (21%) reported to have a long term condition that affected their daily lives. Eleven respondents had a mental health illness, 11 had a long term illness, five had a hearing impairment, 12 a physical disability, and four stated other which included answers such as epilepsy and diabetes.

16.2. Pharmacy services

This section summarises public opinion on the pharmaceutical services available and their experiences when using these services.

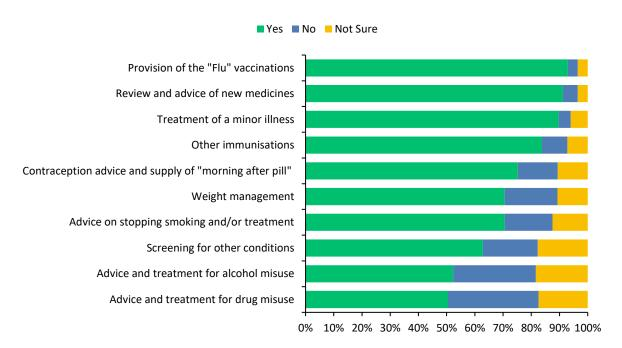
36% of respondents reported that they had used the pharmacy in the last week, with 29% using the pharmacy in the previous two weeks and 22% stating they had used the pharmacy in the previous month. Most people attended the pharmacy to collect a prescription for themselves (63%) with collecting a prescription for someone else the second most likely reason to visit a pharmacy (20%). 2% visited a pharmacy to get advice.

22% (26 of 117 respondents) had received a consultation with a pharmacist in the previous 12 months and when asked what advice they were given, 13 received medicine advice and 13 received advice about a minor ailment.

When asked about the location of the consultation with the pharmacist, 13 stated that they had the consultation at the counter, and 13 stated they had the consultation in a separate room. Three people rated the consultation as poor however the vast majority rated it as good, very good or excellent (n=25, 81%).

68% of those responding to the question (80 out of 118) stated they were satisfied with the services that the pharmacies provided, 28% responded that they wish the pharmacy could provide more services for them, and this is an increase from the previous PNA where 20% stated that they wished the pharmacy could provide more services. Figure 78 shows the proportion of responses to the question relating to the services which individuals think should be available locally through pharmacies.

Figure 78. 'Which services do you think should be available locally through pharmacies' 118 respondents



When participants were asked if there was anything in particular that they valued from the pharmacist, people responded with answers such as "expertise, always available, appointments not necessary"; "happy smiley faces". There were two respondents who mentioned that they prefer not to wait in a GP waiting room with people who are unwell. Other common themes were around knowledge, advice and accessibility.

16.2.1. Accessibility

When people were asked how they travelled to their local pharmacy on their previous visit, the following results were returned:

- 71% (*n*=95) travelled by car
- 26% (*n*=35) stated that they walked
- 2% (*n*=3) used public transport

When asked about what was most important about the location of their pharmacy, 76 (57%) people stated that their pharmacy being close to home was the most important, 66 (49%) stated it being close to their doctor's surgery was important to them, 57 (43%) stated that ease of parking nearby was important, and 31 (23%) reporting the pharmacy as being close to other shops they use as being important.

A total of 83 (96%) respondents reported that the pharmacy was very or quite easy to get to, with only five people (4%) stating that it was quite or very difficult for them to get to. Of those with a condition which affects their mobility, 42% stated that they were able to park close enough to their pharmacy.

In terms of medication deliveries, 39% stated that their pharmacy was able to deliver their medications if they were unable to collect it, with 52% having never used the delivery service.

Most people had not experienced problems finding a pharmacy to either get advice, buy medication or get a medicine dispensed, but 13% of people stated that they recently had problems. The most common problem was the availability of medication. There were also three comments which stated that their problem was due to opening hours.

Most people (84%, *n*=110) reported that they were satisfied with the opening hours of the pharmacy, and 16% (n=21) were dissatisfied. Of the 21 who were dissatisfied, 9 stated that they were not satisfied with the Saturday service/availability. This was also evident from results relating to the question of needing to use the local pharmacy recently when it was closed. There were 30 people who stated that they had needed to use the service when it was closed, and 13 of those stated it was on a Saturday. Opening hours outside of 9am-5pm working hours was also expressed as a reason for dissatisfaction from four people.

16.3. Satisfaction with services during the COVID-19 pandemic

When asked about satisfaction with services received from pharmacies during the pandemic, a total of 123 (92%) people out of 133 answered that they were satisfied. Of those who answered no, three people referred to having to queue outside and the waiting times due to being busy as reasons for their dissatisfaction.

16.4. Any other comments

"I don't like waiting around in packed doctors waiting rooms, especially during the current pandemic. Therefore, expanding the services provided in a private room would be preferential for me. This is why I had my flu vaccine at the pharmacy instead of going to our practice nurse"

"I wish they did vaccinations"

"Longer opening hours are helpful, compared to GPs"

"I have confidence I could ask for any advice about my medication if necessary"

"There is always someone who will help and try and answer any questions you have. They also have a private consultation room if you need privacy"

"The possibility for pharmacists to prescribe/dispense certain medications following a consultation. Similar to role of advanced nurse practitioners"

16.5. Conclusion of key findings from the public pharmacy survey

In the main, the majority of people who responded to the survey are satisfied with their pharmacy. The majority of respondents (68%) are satisfied with the services that the pharmacies provide, almost all respondents (96%) reported that the pharmacy was very or quite easy to get to, and most people (84%) are satisfied with the opening hours.

When asked which services should be available locally through pharmacies, out of the choices given, the top three services that people would like to be offered through pharmacies are:

- Provision of flu vaccinations
- Review and advice of new medicines
- Treatment of a minor illness

People were also asked if there are any additional services that they feel could be provided by local pharmacies; 37 people responded to this question and the services which were suggested by several people included:

- Blood tests
- Blood pressure checks
- Prescription of certain medications including antibiotics

For those people who said they were not satisfied with the opening hours of the pharmacy, the main reasons given were:

- Not open on a Saturday/at the weekend
- Closed at lunch time
- Not open outside of working hours

We would like to thank all those that took part in the survey and gave their views on their experience with local pharmacy services. The key findings will be reviewed and taken into consideration.

17. Appendix 4: Pharmacy premises and services questionnaire

17.1. Pharmacy questionnaire

17.1.1. Introduction

The online pharmacy questionnaire was sent to all the pharmacies in the borough (45). There was an 83% response rate (38 out of the 46 pharmacies). Ideally the questionnaires were to be completed by pharmacy managers, or in some cases other pharmacy staff providing information on their behalf. The pharmacy questionnaire was carried out during Autumn and Winter 2021.

17.1.2. Pharmacy Questionnaire

	Pharmacy questionnaire results						
	Question	Response					
	Advanced services	Of the 38 pharmacies					
	Which of these advanced services do you currently provide?						
	New Medicines Service	97% of pharmacies provide this service					
	Appliance Use Review	18% of pharmacies provide this service					
	Stoma Customisation	16% of pharmacies provide this service					
vices	Are you currently commissioned to provide any of these locally commissioned services?	Of the 38 pharmacies who responded					
Pharmacy services	Chlamydia Screening	No pharmacies are commissioned to provide chlamydia screening. 71% identified they were willing and able to provide if commissioned.					
Phar	Emergency Hormonal Contraception	50% are currently providing the Emergency Hormonal Contraception NHS funded service. 8% are providing a company led/private service. 32% are willing and able to provide if commissioned.					
	Minor Ailments e.g. Care at the Chemist	95% are commissioned to provide Care at the Chemist					
	Smoking Cessation	76% are commissioned to provide NRT					
	Needle and Syringe Programme	21% are commissioned to provide the Needle and Syringe Programme					
	Supervised Consumption	66% are commissioned to provide Supervised Consumption					

	Supply of Palliative Care Medicines	21% are commissioned to provide the Supply of Palliative Care Medicines Service		
	Anticoagulant Monitoring	No pharmacies are commissioned to supply anticoagulant monitoring. 74% identified they were willing and able to provide if commissioned.		
	Weight Management	No pharmacies are commissioned to provide a weight management service. 82% identified they were willing and able to provide if commissioned.		
	Domiciliary Medicine Administration Records (MAR)	29% are commissioned to provide the Domiciliary Medicine Administration Records (MAR)		
	NHS (Cardiovascular) Health Checks	No pharmacies are commissioned to provide this service. 82% identified they were willing and able to provide if commissioned.		
	NHS Seasonal Flu Vaccination Service	71% are commissioned to provide the NHS Seasonal Flu Vaccination Service.		
	Delivery service	All pharmacies provide the collection of prescriptions from surgeries		
	Does the pharmacy provide the o	delivery of dispensed medicines?		
	Free of charge on request	70% of pharmacies provide the delivery of dispensed medicines free of charge on request.		
	Chargeable	30% of pharmacies charge for the delivery of dispensed medicines.		
	Monitored Dosage Systems (MDS)	Of the 38 pharmacies that responded		
	Does the pharmacy provide Monitored Dosage Systems (MDS) to patients living in their home?	76% of pharmacies provide MDS to patients living in their home free of charge. 24% charge for the service.		
	Accessibility to pharmacy location	Of the 38 pharmacies that responded		
>	Is there a train/bus stop within 500m of the pharmacy?	100% of pharmacies who responded stated there was a bus stop within 500m of the pharmacy. 82% had one within 100m.		
Accessibility	Can customers park within 50 metres of the pharmacy?	89% of pharmacies said that customers could park within 50 metres of the pharmacy.		
Acc	Is the entrance to the pharmacy suitable for wheelchair access unaided?	92% of pharmacies stated the entrance to their pharmacy was suitable for unaided wheelchair access.		
	Are all areas of the pharmacy floor accessible by wheelchair?	89% of pharmacies stated that all areas of their pharmacy floor are accessible by wheelchair.		

	Facilities for the disabled	
	Automatic door assistance	26% stated they had automatic door assistance.
	Bell at front door	21% stated they had a bell at the front door.
	Disabled toilet facility	Of the 38 pharmacies who responded, 7 (18%) stated that they had a disabled toilet.
	Hearing loop	45% of pharmacies stated they had a hearing loop.
	Sign language	Of the 38 pharmacies, 2 pharmacies offered a sign language service (5%).
	Large print labels/leaflets	71% offered large print labels/leaflets.
	Wheelchair ramp access	32% provided wheelchair ramp access.
	Language support	
	Are you able to offer support for people whose first language is not English?	58% (<i>n</i> =22) stated that they provided support to people whose first language is not English.
	What support is offered for people whose first language is not English?	45% pharmacies stated that they use an interpreter/language line.
		11 pharmacies have staff who can speak foreign languages, including Polish, Russian, French, Spanish, Punjabi, Urdu and Hindi.
	Additional services	Of the 38 pharmacies that responded
S	Are you able to provide advice and support if a customer wishes to speak to a person of the same sex?	66% of pharmacies stated they are able to provide advice and support if a customer wishes to speak to a person of the same sex at all times.
aciliti		26% of pharmacies said they could do so by arrangement.
Itation (Consultation room	
Premises and consultation facilities	Is there a consultation area available?	84% of pharmacies stated that they had a consultation room including access for wheelchairs. 13% stated they had a consultation room, but it was not accessible by wheelchairs.
Prem	How many consultation rooms are available?	97% (<i>n</i> =37) stated there was one consultation room available. 3% (<i>n</i> =1) had 2 rooms.
	Is the consultation area a closed room?	97% had a consultation area that was a closed room.

18. Appendix 5: Formal consultation

The table below shows the comments from both formal consultations with a response to indicate if this comment has been:

- Noted;
- Answered;
- Integrated into the document; or
- If the comment has not been integrated into the document with reason why.

COMMENT	RESPONSE
Too complicated.	Thank you noted – we are in the process of creating an "easier to read" version which will be available Spring 2023.
A friendly face. I feel I'm interrupting their conversations.	Thank you noted - we will continue to encourage both pharmacists and residents to engage in supporting better health care into the future.
I've moved to online. GP impossible to see, Locum only choice. Not convinced Locum is qualified. Self-diagnose, look up symptoms, answer questions, medicine delivered.	Thank you noted – we will continue to encourage our residents to be confident in consulting pharmacists to ask for advice in managing their health.
I'm sure it is more than adequate.	Thank you for commenting that the PNA document reflects the current position of community pharmacies.
You don't know if it is available until you need it.	Thank you for commenting if the services offered by community pharmacies are available. The evidence from the completion of the PNA indicates that the current suite of services is adequate.
But it was such a long document to read through I can imagine that many people would either be overwhelmed by it or give up trying to filter through the useless information.	Thank you noted — we are in the process of creating an "easier to read" version which will be available Spring 2023.
You don't know what there isn't until you need it and have to travel further afield.	Thank you for commenting if there are any other services that are required which are not currently offered. The evidence from the completion of the PNA indicates that the current suite of services is adequate.
Some of it	Thank you for commenting if you agree with the conclusions from the PNA consultation. The evidence from the completion of the PNA indicates that the current suite of services is adequate.

	DESPANSE		
COMMENT	RESPONSE		
I think most people will take up appointment space			
in a doctors' (surgery) before they will seek any			
health advice and guidance from a pharmacy,			
especially the older generation. I don't know if it's			
because they don't have the same trust in them or	Thank you noted – we will continue to encourage		
because they don't feel as if it is private or they are	our residents to be confident in consulting		
reluctant to ask for a consultation or if they feel the	pharmacists to ask for advice in managing their		
assistants in the pharmacy are just a shop assistant	health.		
as anywhere else. Maybe they just see a	Trouis II		
pharmacist as a supplier of the medication written			
on a prescription rather than give them any credit			
for the knowledge and understanding they may			
have of the medication and its purpose.			
I am a 66 year old lady with many underlying health			
conditions. I am unsure as to how pharmacists and	Pharmacists (where possible) do have access to a		
co-workers can undertake all this extra work and	· · · · · · · · · · · · · · · · · · ·		
still operate a good pharmacy service. I am also	separate room for you to be able to speak to them confidentially.		
concerned about the privacy and confidentiality of	confidentially.		
consulting a pharmacist e.g. dignity and trust.			
We do think that pharmacies in the Sutton and Bold			
area will NOT be able to cope with the increased			
demand resulting from the very substantial building			
programme in our area. It is to be welcomed that			
some consideration is being given to providing			
mental health support in pharmacies, but it is	Thank you noted. We believe that the current		
essential that this is properly resourced. My role as	Thank you noted. We believe that the current arrangements will be able to support the local		
a volunteer with a mental health charity in St			
Helens has made me aware of the very limited	population. We will however ensure that a		
nature of the support available. We also welcome	watching brief is maintained on this.		
the consideration being given to greater usage of			
"Language Line" for non-English speakers. One of			
us has worked for some years with Poles and			
Slovaks in St Helens, and provision of extra			
linguistic help would be very welcome.			
Access to EHC is limited and depends on the			
pharmacist, some are too busy to dispense it.	Thank you. A review of sexual health services is		
Sexual health advice in pharmacies is limited.	being undertaken at this time, the outcomes from		
Access to free condoms and testing should also be	these will be taken forward as required.		
available.			
Page 15, second box down under Care at the			
Chemist - this should read 'most patient facing			
pharmacies provide a minor ailment scheme' not 'all	Thonk you noted The main decompatible has		
pharmacies' as this is not correct. Also, where it	Thank you noted. The main document has been		
says palliative care services should this read 'on	updated to reflect these.		
demand availability of palliative care medicines'? as			
that is what Place commissions.			
Page 53, first bullet point - Minor Ailment Service			
not management; second bullet point reads 'on	Thank you noted. The main document has been		
demand palliative care services' - this should read	updated to reflect this.		
'On demand availability of palliative care medicines.			

COMMENT	RESPONSE
Page 53, third bullet point – MECS - it says this	Thank you noted. The main decument has been
service is new, but it isn't it has been running for	Thank you noted. The main document has been updated to reflect this.
many years - it is new in Halton - please amend	apaated to renect triis.
Page 54 local commissioned services, 6.6.3,	Thank you noted. The main document has been
change to on demand availability of palliative care	updated to reflect this.
medicines.	apaated to reflect triis.
Page 95 - Care at the Chemist - again amend the	
line that starts 'all pharmacies in St Helens provide	
Care at the Chemist' as this is incorrect and change	Thank you noted. The main document has been
to 'most patient facing pharmacies in St Helens'	updated to reflect these.
please also amend the blue box on page 99 to read	
the same.	
Page 123 - again the box - section Care at the	Thank you noted. The main document has been
Chemist reads all pharmacies - please change to	updated to reflect this.
most patient facing pharmacies.	apatica to reflect this.
Page 13 - paragraph that starts 'it should be noted	Thank you noted. The main document has been
that on 1st July' - needs to say 1st July 2022 NHS	updated to reflect this.
St Helens CCG ceased to exist.	apacito to remote time.
Page 15 - mental health box - the narrative doesn't	
read well, when a patient attends a pharmacist - I	Thank you. This text has been removed and noted
think there are some words missing here about the	that Public Health campaigns will support
pharmacist asking the patient about how they are	residents to improve their mental health.
feeling and if the medicines are working.	
Page 17, last paragraph, it should be noted that on	Thank you noted. The text has now been
1st July - needs to say 1st July 2022 NHS St	removed.
Helens CCG ceased to exist.	
Page 52, 6.3.1 - antiviral stock holding mentions	Thank you noted. The main document has been
CCG - this should now read Place or ICS.	updated to reflect this. Declined - retain focused as this is more
2.2 – Typo should be focussed.	
	commonly used in the UK.
2.2 – Typo should be 58% of St Helens	Thank you noted. The main document has been
pharmacies.	updated to reflect this.
2.2 - All pharmacies have access to language line.	Thank you noted. The main document has been
	updated to reflect this.
2.2 – Is the extension date correct	This date has been updated.
2.4 – Services that impact on long term conditions	-
and hospital admissions – Should this read services	Thank you noted. The main document has been
that positively impact on long term conditions and	updated to reflect this.
hospital admissions?	
	Document amended to read "Access to flu
	vaccinations (nationally commissioned service) is
2.4 - Services that impact on long term conditions	adequate – it is noted that it is not the
and hospital admissions - The flu service is a	responsibility of the Local Authority (St Helens) to
nationally NHS commissioned service	commission flu vaccinations, it is up to the
	individual pharmacists. As part of the
	development of pharmacy contracts, we will

COMMENT	RESPONSE
	continue to encourage that all pharmacists offer flu vaccinations".
2.4 – Should MDS be listed here in terms of impact on hospital admissions – is there any evidence to suggest provision of MDS reduces hospital admissions	After further discussions with the LPC about the applicability of MDS, this has been updated to "of the pharmacists who responded to the survey 41 offered the service free of charge, with 4 applying a charge".
2.4 - Early long-term detection of cancers - The annual public health campaigns are determined nationally as part of our national contract	Thank you noted. The document has been changed to Public Health will support the early detection of cancers.
2.4 Mental health - Can I please check which contracts you are referring to	Public health campaigns will support improved mental health for residents.
2.4 Services for older people – Flu - This is a nationally commissioned service	Document amended to read "Access to flu vaccinations (nationally commissioned service) is adequate – it is noted that it is not the responsibility of the Local Authority (St Helens) to commission flu vaccinations, it is up to the individual pharmacists. As part of the development of pharmacy contracts, we will continue to encourage that all pharmacists offer flu vaccinations".
2.4 Obesity - Do you mean pharmacies, not community services	Thank you noted. The main document has been updated to pharmacies.
3 – CCG cease date - Tense - the 1st of July has already passed and the CCG has ceased	Thank you noted. The main document has been updated to reflect this.
3.1.3 & 3.1.5 State "Members of the public commented that it is not always easy to access pharmacy services in the evening, i.e. after 6pm, and weekends. Added to this there is a continuation of the extension of GP opening hours and 7-day week services as the norm. Access to community pharmacy provision needs to be assessed in line with these developments. We will continue to work with our existing contractors to ensure that this provision continues to match the needs of our population and that any inequalities in activity which arise are addressed" What proportion of the public said this and how significant is it? An earlier statement says that there are a range of extended hours or 100-hour contract pharmacies available to access across the borough which goes on to say that the provision is adequate	After reviewing this information further, it was noted that this comment ('Members of the public commented that it is not always easy to access pharmacy services in the evening, i.e. after 6pm, and weekends.') was incorrectly applied within the document, this comment has been removed from the document.
6.2 This statement "There are 42 out of 45 pharmacies providing advanced services within the NHS community pharmacy contract"; needs to be clearer	The document has been changed to "There are a variety of advanced services offered by pharmacists across the borough. Appendix 4 details what advanced services are offered. It also

COMMENT	RESPONSE
	indicates what advanced services could be made available if commissioned by the Local Authority".
10.5.4.2 – bullet point 1 – this needs to be reviewed. Would it be easy to review this section and state that community pharmacy will vaccinate in line with the national flu letter which is subject to change each year	Thank you noted. The main document has been updated to reflect this.
10.5.6.1 and 10.5.6.9.2 – can this data be checked please. Has the numbering gone wrong in this section?	Numbering has been corrected.
Page 99 Conclusion: Should the PNA be listing MDS? Is this a commissioned service that requires listing?	After further discussions with the LPC about the applicability of MDS, this has been updated to "of the pharmacists who responded to the survey 41 offered the service free of charge, with 4 applying a charge".
Page 99 conclusion - what is meant by this statement – "As part of the development of pharmacy contracts in the future, we will continue to work to encourage that all pharmacists offer flu vaccinations". Can this statement be removed as the HWB on this as it's part of the national contract.	Updated and removed.
Section 11 - This section includes information on blood pressure – the information about blood pressure should sit within the advanced services section of the PNA not within section 11	Blood pressure from section 11 has been removed. Information pertaining to blood pressure is in section 6 – advanced services.
11.1.3 "Most of the services to support the management of long term conditions are already commissioned through the New Medicines Service (NMS)" – What is meant by the statement – NMS is one service to support patients newly prescribed a medicine for a short period of time	Statement removed and document updated.
Section 11 conclusion – should not include BP	Thank you noted. The main document has been updated to reflect this.
11.2.3 – conclusion – campaigns are determined nationally	Thank you noted. The main document has been updated to reflect this.
11.4.3 – conclusion - flu is a nationally commissioned advanced service – please provide detail of the planned review – the conclusion should be clear that there is adequate coverage	Thank you noted. The document has been updated to reflect that flu is a nationally commissioned advanced service. Reference to a planned review has been removed.
Section 13 conclusions: Care at the Chemist (CATC) – conclusion not aligned with info earlier in the PNA Key health areas not currently provided – this should not reference blood pressure checks Early long-term detection of cancers – Campaigns are determined nationally, they cannot be determined locally	 CATC conclusion now aligned and document updated. Blood pressure reference removed. National campaigns noted and document updated.

	COMMENT	RESPONSE
•	Mental health – Assist training – which contracts are you referring to	After further discussions the document has been updated to state Public Health campaigns will support residents towards better mental health.
•	Services for older people – flu – What review is being planned? Pharmacies vaccinate in line with the national flu letter	Document updated. National flu letter reference added and document updated.

19. Appendix 6: References

Public Health England (2021) Excess mortality in England, week ending 26 February 2021, 2021. Available: https://fingertips.phe.org.uk/static-reports/mortality-surveillance/excess-mortality-in-england-week-ending-26-Feb-2021.html

² Home Office (2022) Asylum and resettlement datasets. Sourced on 28/04/2022 at: https://www.gov.uk/government/statistical-data-sets/asylum-and-resettlement-datasets

³ Department of Health 2013, A Framework for Sexual Health Improvement in England. https://www.gov.uk/government/publications/a-framework-for-sexual-health-improvement-in-england.

⁴ Promoting the health and wellbeing of gay, bisexual and other men who have sex with men, Public Health England (2014). https://www.gov.uk/government/publications/promoting-the-health-and-wellbeing-of-gay-bisexual-and-other-men-who-have-sex-with-men

5. Weitzel KW, Goode JVR (2000). Implementation of a pharmacy based immunisation programme in a supermarket chain. *Journal of the American Pharmaceutical Association* 40: 252–26

- 6. Davidse W, Perenboom RJ (1995). Increase of degree of vaccination against influenza in at-risk patients by directed primary care invitation. *Ned. TijdschrGeneeskd*139: 2149–52.
- 7. Hind C, Peterkin G, Downie G, Michie C, Chisholm E. (2004) Successful provision of influenza vaccine from a community pharmacy in Aberdeen. *Pharm J.* 273; 194-6.
- 8. Machado M., Bajcar J., Guzzo G.C., Einarson T.R. (2007) Sensitivity of patient outcomes to pharmacist interventions. Part II: Systematic review and meta-analysis in hypertension management. *Annals of Pharmacotherapy* 41(11); 1770-81.
- 9. Fikri-Benbrahim N., Faus M.J., Martinez-Martinez F., Alsina D.G., Sabater-Hernandez D. (2012) Effect of a pharmacist intervention in Spanish community pharmacies on blood pressure control in hypertensive patients. *American Journal of Health-System Pharmacy*, 69(15); 1311-8
- 10. Amariles P., Sabater-Hernandez D., Garcia-Jimenez E., Rodriguez-Chamorro M.A., Prats-Mas R., Marin-Magan F., Galan-Ceballos J.A., Jimenez-Martin J., Faus M.J. (2012) Effectiveness of Dader Method for pharmaceutical care on control of blood pressure and total cholesterol in outpatients with cardiovascular disease or cardiovascular risk: EMDADER-CV randomized controlled trial. *Journal of Managed Care Pharmacy* 18(4); 311-23
- 11. Mangum, Stacy A; Kraenow, Kim R; Narducci, Warren A (2003) Identifying at-risk patients through community pharmacy-based hypertension and stroke prevention screening projects. *Journal of the American Pharmaceutical Association*: 43 (1): p. 50-55
- 12. Pongwecharak, Juraporn; Treeranurat, Tarakamon (2010) Screening for pre-hypertension and elevated cardiovascular risk factors in a Thai community pharmacy. *Pharmacy world & science : PWS*; Jun 2010; 32(3); p. 329-333
- 13. Bajorek B; Lemay KS; Magin P; Roberts C; Krass I et al. Bajorek B; Lemay KS; Magin P; Roberts C; Krass I; Armour CL (2016) Implementation and evaluation of a pharmacist-led hypertension management service in primary care: outcomes and methodological challenges. *Pharmacy practice*; 14 (2); p. 723
- 14. Bex SD; Boldt AS; Needham SB; Bolf SM; Walston CM; Ramsey DC; Schmelz AN; Zillich AJ (2011) Effectiveness of a hypertension care management program provided by clinical pharmacists for veterans. *Pharmacotherapy*; 31 (1); p. 31-38
- 15. Cheema E; Sutcliffe P; Singer DR (2014) The impact of interventions by pharmacists in community pharmacies on control of hypertension: a systematic review and meta-analysis of randomized controlled trials. *British Journal of Clinical Pharmacology*; 78 (6); p. 1238-1247
- 16. Fikri-Benbrahim N; Faus MJ; Martínez-Martínez F; Sabater-Hernández D (2013) Impact of a community pharmacists' hypertension-care service on medication adherence. The AFenPA study. *Research in social & administrative pharmacy : RSAP*; 2013; 9 (6); p. 797-805
- 17. Houle SK; Chuck AW; McAlister FA; Tsuyuki RT (2012) Effect of a pharmacist-managed hypertension program on health system costs: an evaluation of the Study of Cardiovascular Risk Intervention by Pharmacists-Hypertension (SCRIP-HTN). *Pharmacotherapy*; 32 (6); p. 527-537
- 18. Parker CP; Cunningham CL; Carter BL; Vander Weg MW; Richardson KK; Rosenthal GE (2014) A mixed-method approach to evaluate a pharmacist intervention for veterans with hypertension. *Journal of clinical hypertension*; 16 (2); p. 133-140

¹ St Helens Borough Local Plan: https://www.sthelens.gov.uk/localplan

- 19. Skowron A; Polak S; Brandys J (2011) The impact of pharmaceutical care on patients with hypertension and their pharmacists. *Pharmacy practice*; 9 (2); p. 110-115
- 20. Kulchaitanaroaj P; Brooks JM; Chaiyakunapruk N; Goedken AM; Chrischilles EA et al. Kulchaitanaroaj P; Brooks JM; Chaiyakunapruk N; Goedken AM; Chrischilles EA; Carter BL (2017) Cost-utility analysis of physician-pharmacist collaborative intervention for treating hypertension compared with usual care. *Journal of hypertension*; 35 (1); p. 178-187
- 21. Smith SM; Carris NW; Dietrich E; Gums JG; Uribe L; Coffey CS; Gums TH; Carter BL (2016) Physician-pharmacist collaboration versus usual care for treatment-resistant hypertension. *Journal of the American Society of Hypertension : JASH*: 10 (4); p. 307-317
- 22. West R; Isom M (2014) Management of patients with hypertension: general practice and community pharmacy working together. The British journal of general practice: the journal of the Royal College of General Practitioners: 64 (626): p. 477-478
- 23. Smith SM; Carris NW; Dietrich E; Gums JG; Uribe L; Coffey CS; Gums TH; Carter BL (2016) Physician-pharmacist collaboration versus usual care for treatment-resistant hypertension. *Journal of the American Society of Hypertension : JASH*; 10 (4); p. 307-317
- 24. McLean DL; McAlister FA; Johnson JA; King KM; Makowsky MJ; Jones CA; Tsuyuki RT (2008) A randomized trial of the effect of community pharmacist and nurse care on improving blood pressure management in patients with diabetes mellitus: study of cardiovascular risk intervention by pharmacists-hypertension (SCRIP-HTN). *Archives of internal medicine*; 168 (21); p. 2355-2361
- 25. Kulchaitanaroaj P; Brooks JM; Chaiyakunapruk N; Goedken AM; Chrischilles EA et al. Kulchaitanaroaj P; Brooks JM; Chaiyakunapruk N; Goedken AM; Chrischilles EA; Carter BL (2017) Cost-utility analysis of physician-pharmacist collaborative intervention for treating hypertension compared with usual care. *Journal of hypertension*; 35 (1); p. 178-187
- 26. Bajorek, Beata V; LeMay, Kate S; Magin, Parker J; Roberts, Christopher; Krass, Ines; Armour, Carol L (2016) Management of hypertension in an Australian community pharmacy setting patients' beliefs and perspectives. *The International journal of pharmacy practice*; Sep 2016 doi:10.1111/jpp.12301
- 27. Noble K; Brown K; Medina M; Alvarez F; Young J; Leadley S; Kim Y; DiCarlo L (2016) Medication adherence and activity patterns underlying uncontrolled hypertension: Assessment and recommendations by practicing pharmacists using digital health care. *Journal of the American Pharmacists Association : JAPhA*; 56 (3); p. 310-315
- 28. Parker CP; Cunningham CL; Carter BL; Vander Weg MW; Richardson KK; Rosenthal GE (2016) A mixed-method approach to evaluate a pharmacist intervention for veterans with hypertension. *Journal of clinical hypertension (Greenwich, Conn.)*; 16 (2); p. 133-140
- 29. Bajorek B; Lemay KS; Magin P; Roberts C; Krass I; Armour CL (2016) Implementation and evaluation of a pharmacist-led hypertension management service in primary care: outcomes and methodological challenges. *Pharmacy practice*; 14 (2); p. 723
- 30. Earl GL; Henstenburg JA (2012) Dietary approaches to hypertension: a call to pharmacists to promote lifestyle changes. *Journal of the American Pharmacists Association : JAPhA*; 52 (5); p. 637-645 31. Department of Health (2008) *High Quality Care For All NHS Next Stage Review Final Report*
- ³²Department of Work and Pensions. 2022. Personal Independence Payments. https://www.gov.uk/government/statistics/personal-independence-payment-statistics-to-january-2022/personal-independence-payment-official-statistics-to-january-2022
 - 33 https://www.who.int/news-room/fact-sheets/detail/tobacco
- 34 Overview | Tobacco: preventing uptake, promoting quitting and treating dependence | Guidance | NICE
 - 35 https://psnc.org.uk/services-commissioning/advanced-services/smoking-cessation-service/
- 36 Halapy H., MacCallum L. (2006) Perspectives in practice. A pharmacist-run smoking cessation program. Canadian Journal of Diabetes 30(4); 406-410.
- 37 Patwardhan P.D., Chewning B.A. (2012) Effectiveness of intervention to implement tobacco cessation counseling in community chain pharmacies. *Journal of the American Pharmacists Association: JAPhA*, 52(4); 507-14
- 38 Carson K.; King C.; Smith B.; To-A-Nan R.; Robertson M. (2015) Community pharmacy personnel interventions for smoking cessation: A cochrane systematic review and meta-analysis *Respirology*; Mar 2015; vol. 20; p. 16
- vol. 20 ; p. 16

 ³⁹ Condinho M.; Figueiredo I.V.; Fernandez-Llimos F.; Sinogas C. (2015) Cesacion tabaquica en farmacia comunitaria: Resultados preliminares de un programa de atencion farmaceutica Smoking cessation in a community pharmacy: Preliminary results of a pharmaceutical care programme Vitae; Aug 2015; vol. 22 (no. 1); p. 42-46
- 40 Armstrong M. (2007) Towards a Smoke-free England: Brief interventions for stopping smoking by pharmacists and their staff London: PharmacyHealthLink & Department of Health

- 41. Saba M.; Diep J.; Saini B.; Dhippayom T. (2014) Meta-analysis of the effectiveness of smoking cessation interventions in community pharmacy *Journal of Clinical Pharmacy and Therapeutics*; Jun 2014; vol. 39 (no. 3); p. 240-247
- 42 Anderson C, Blenkinsopp A. and Armstrong A. (2009) The contribution of community pharmacy to improving the public's health: Summary report of the literature review 1990–2007 London: PharmacyHalthLink
- 43. Saba M.; Diep J.; Saini B.; Dhippayom T. (2014) Meta-analysis of the effectiveness of smoking cessation interventions in community pharmacy *Journal of Clinical Pharmacy and Therapeutics*; Jun 2014; vol. 39 (no. 3); p. 240-247
- 44. Mortensen K.; Kinnear M.; Muir A (2013) What factors may influence success of Community Pharmacy Stop Smoking Services? *International Journal of Clinical Pharmacy*; Dec 2013; vol. 35 (no. 6); p. 1280-1281
- 45. Bauld L., Boyd K.A., Briggs A.H., Chesterman J., Ferguson J., Judge K., Hiscock R. (2011) Oneyear outcomes and a cost-effectiveness analysis for smokers accessing group-based and pharmacy-led cessation services. *Nicotine & Tobacco Research*, 13(2); 135-45
- 46. Csikar JI; Douglas GV; Pavitt S; Hulme C (2016) The cost-effectiveness of smoking cessation services provided by general dental practice, general medical practice, pharmacy and NHS Stop Smoking Services in the North of England. *Community dentistry and oral epidemiology*; Apr 2016; vol. 44 (no. 2); p. 119-127
- 47. Costello M.J., Sproule B., Victor J.C., Leatherdale S.T., Zawertailo L., Selby P. (2011) Effectiveness of pharmacist counseling combined with nicotine replacement therapy: a pragmatic randomized trial with 6,987 smokers. *Cancer Causes & Control*, 22(2); 167-80
- 48. Brown D., PortlockJ., PortlockJ., Rutter P. (2012) Review of services provided by pharmacies that promote healthy living. *International Journal of Clinical Pharmacy*, 34(3); 399-409
- 49. Brown TJ; Todd A; O'Malley C; Moore HJ; Husband AK et al. Brown TJ; Todd A; O'Malley C; Moore HJ; Husband AK; Bambra C; Kasim A; Sniehotta FF; Steed L; Smith S; Nield L; Summerbell CD (2016)

Community pharmacy-delivered interventions for public health priorities: a systematic review of interventions for alcohol reduction, smoking cessation and weight management, including meta-analysis for smoking cessation. *BMJ open*; Feb 2016; vol. 6 (no. 2); p. e009828

- 50. Rakestraw K.; Lovett A. (2013) A systematic review of community pharmacy-based interventions for smoking cessation *Journal of the American Pharmacists Association*; 2013; vol. 53 (no. 2)
- 51. NICE (2014) Contraceptive services with a focus on young people up to the age of 25. https://www.nice.org.uk/guidance/ph51/resources/contraceptive-services-for-under-25s-pdf-1996413367237
- 52. Anderson C, Blenkinsopp A. and Armstrong A. (2009) The contribution of community pharmacy to improving the public's health: Summary report of the literature review 1990–2007 London: Pharmacy HealthLink
- 53. Michie L, Cameron ST, Glasier A, Greed E (2014) Contraceptive use among women presenting to pharmacies for emergency contraception: an opportunity for intervention Journal of Family Planning and Reproductive Health Care; 40 (3); p. 190-195
- 54. Michie, L; Cameron, S T; Glasier, A; Chen, Z E; Milne, D; Wilson, S (2016) Provision of contraception after emergency contraception from the pharmacy: evaluating the acceptability of pharmacy for providing sexual and reproductive health services Public Health; 135; p. 97-103
- 55. Heller R, Cameron ST (2016) Evaluating the attractiveness of the availability of injectable progestogen contraceptives at the community pharmacy setting in the United Kingdom The International journal of pharmacy practice; 24 (4); p. 247-252
- 56. Gudka S, Afuwape FE, Wong B, Yow XL, Anderson C, Clifford RM (2013) Chlamydia screening interventions from community pharmacies: a systematic review Sexual Health; 10 (3); p. 229-239
- 57. Gudka S, Bourdin A, Watkins K, Eshghabadi A, Everett A, Clifford RM (2014) Self-reported risk factors for chlamydia: a survey of pharmacy-based emergency contraception consumers International Journal of Pharmacy Practice; 22 (1); p. 13-19
- ⁵⁸ Source: St Helens and Knowsley Teaching Hospitals NHS Trust
- ⁵⁹ Public Health England, Unlinked Anonymous Monitoring (UAM) Survey of HIV and viral hepatitis among PWID: 2021 report
- ⁶⁰. NICE (2014) Needle and syringe programmes: providing people who inject drugs with injecting equipment: Overview | Needle and syringe programmes | Guidance | NICE
- ⁶¹. Anderson C, Blenkinsopp A. and Armstrong A. (2009) *The contribution of community pharmacy to improving the public's health: Summary report of the literature review 1990–2007* London: Pharmacy HealthLink
- 62. NICE (2007) Methadone and buprenorphine for the management of opioid dependence London: NICE Overview | Methadone and buprenorphine for the management of opioid dependence | Guidance | NICE

- ⁶³ Nottingham University School of Pharmacy, Department of Health Policy Research Programme project (2014) Understanding and Appraising the New Medicines Service in the NHS in England (029/0124). Nottingham University
- 64. Weitzel KW, Goode JVR (2000). Implementation of a pharmacy based immunisation programme in a supermarket chain. Journal of the American Pharmaceutical Association 40: 252–26
- 65. Davidse W, Perenboom RJ (1995). Increase of degree of vaccination against influenza in at-risk patients by directed primary care invitation. Ned. TijdschrGeneeskd139: 2149–52.
- 66. Hind C, Peterkin G, Downie G, Michie C, Chisholm E. (2004) Successful provision of influenza vaccine from a community pharmacy in Aberdeen. Pharm J. 273; 194-6.
 - 67 https://www.nice.org.uk/guidance/ng142
- 68 Higginson, I. J., Astin, P., & Dolan, S. (1998) Where do cancer patients die? Ten-year trends in the place of death of cancer patients in England Palliative Medicine 12(5): 353-363
- 69 Gomes, B. & Higginson, I. J. (2004) Home or hospital? Choices at the end of life Journal of the Royal Society of Medicine 97(9); 413-414.
- 70 Higginson, I. J., Jarman, B., Astin, P., & Dolan, S. (1999) Do social factors affect where patients die: an analysis of 10 years of cancer deaths in England Journal of Public Health Medicine 21(1); 22-28.
- 71 Gomes, B. & Higginson, I. J. 2006, "Factors influencing death at home in terminally ill patients with cancer: systematic review", British Medical Journal 332(7540); 515-521.
- 72. NICE (2004) *Improving Supportive and Palliative Care for Adults with Cancer:* https://psnc.org.uk/services-commissioning/locally-commissioned-services/cancer/
- 73. Hill R.R. (2007) Clinical pharmacy services in a home-based palliative care program. *American Journal of Health System Pharmacy* 64(8); 806-810.
- 74. Tait PA; Gray J; Hakendorf P; Morris B; Currow DC Rowett DS (2013) Community pharmacists: a forgotten resource for palliative care. *BMJ supportive & palliative care*; 3 (4); p. 436-443
- 75. Savage, I., Blenkinsopp, A., Closs, S. J. and Bennett, M. I. (2013), 'Like doing a jigsaw with half the parts missing': community pharmacists and the management of cancer pain in the community. *International Journal of Pharmacy Practice*, 21: 151–160
- 76. O'Connor M; Hewitt LY; Tuffin PH (2013) Community pharmacists' attitudes toward palliative care: an Australian nationwide survey. *Journal of palliative medicine*; 16 (12); p. 1575-1581
- ⁷⁷ Department of Health. 2019. UK Five Year Antimicrobial Resistance Strategy 2019 to 2024. https://www.gov.uk/government/publications/uk-5-year-action-plan-for-antimicrobial-resistance-2019-to-2024
- ⁷⁸ Department of Health. 2015. Make your pledge. Found at https://www.gov.uk/government/news/make-your-pledge-today-and-join-over-17000-antibiotic-guardians
- 79. Department of Health and Department for Environment, Food and Rural Affairs (Defra) (2013) *UK Five Year Antimicrobial Resistance Strategy 2013 to 2018* London: Department of Health.
- Found here: https://www.gov.uk/government/publications/uk-5-year-antimicrobial-resistance-strategy-2013-to-2018
 - 80. Champs (2014) Cheshire and Merseyside Antimicrobial Resistance Strategy and Action Plan
- 81. Goff DA; Kullar R; Goldstein EJ; Gilchrist M; Nathwani D; Cheng AC; Cairns KA; Escandón-Vargas K; Villegas MV; Brink A; van den Bergh D; Mendelson M (2017) A global call from five countries to collaborate in antibiotic stewardship: united we succeed, divided we might fail *The Lancet. Infectious diseases*; 17 (2); p. e56-e63
- 82. Roque F; Teixeira-Rodrigues A; Breitenfeld L; Piñeiro-Lamas M; Figueiras A; Herdeiro MT (2016) Decreasing antibiotic use through a joint intervention targeting physicians and pharmacists *Future microbiology*; Jul 2016; vol. 11; p. 877-88
- 83. Abu Taha A; Abu-Zaydeh AH; Ardah RA; Al-Jabi SW; Sweileh WM; Awang R; Zyoud SH (2016) Public Knowledge and Attitudes Regarding the Use of Antibiotics and Resistance: Findings from a Cross-Sectional Study Among Palestinian Adults *Zoonoses and public health*; 63 (6); p. 449-457
- 84. Res R; Hoti K; Charrois TL (2016) Pharmacists' Perceptions Regarding Optimization of Antibiotic Prescribing in the Community *Journal of pharmacy practice*; Jan 2016
- 85. Moienzadeh A; Massoud T; Black E (2017) Evaluation of the general public's knowledge, views and practices relating to appropriate antibiotic use in Qatar *The International journal of pharmacy practice*; 25 (2); p. 133-139
- 86. Fredericks I; Hollingworth S; Pudmenzky A; Rossato L; Syed S; Kairuz T (2015) Consumer knowledge and perceptions about antibiotics and upper respiratory tract infections in a community pharmacy *International journal of clinical pharmacy*; 37 (6); p. 1213-1221

- 87. McNulty CA; Francis NA (2010) Optimizing antibiotic prescribing in primary care settings in the UK: findings of a BSAC multi-disciplinary workshop 2009. *The Journal of antimicrobial chemotherapy*; 65 (11); p. 2278-2284
- 88. Black E; Cartwright A; Bakharaiba S; Al-Mekaty E; Alsahan D (2014) A qualitative study of pharmacists' perceptions of, and recommendations for improvement of antibiotic use in Qatar *International journal of clinical pharmacy*; 36 (4); p. 787-794
- 89. Fernandes M; Leite A; Basto M; Nobre MA; Vieira N; Fernandes R; Nogueira P; Nicola PJ; Jorge P (2014) Non-adherence to antibiotic therapy in patients visiting community pharmacies *International journal of clinical pharmacy*; 36 (1); p. 86-91
- 90. Black E; Cartwright A; Bakharaiba S; Al-Mekaty E; Alsahan D (2014) A qualitative study of pharmacists' perceptions of, and recommendations for improvement of antibiotic use in Qatar *International journal of clinical pharmacy*; 36 (4); p. 787-794
- 91. Ghiga I; Stålsby Lundborg C (2016) 'Struggling to be a defender of health' -a qualitative study on the pharmacists' perceptions of their role in antibiotic consumption and antibiotic resistance in Romania *Journal of pharmaceutical policy and practice*; 2016; vol. 9 : p. 10
- 92. Yamada C., Johnson J.A., Robertson P., Pearson G., Tsuyuki R.T. (2005) Long term impact of a community pharmacist intervention on cholesterol levels in patients at high risk for cardiovascular events: extended follow-up of the second study of cardiovascular risk intervention by pharmacists (SCRIP-plus). *Pharmacotherapy* 25(1); 110-5.
- 93. Armour C.L., Smith L., Krass I. (2008) Community pharmacy, disease state management, and adherence to medication: a review. *Disease Management & Health Outcomes* 16(4); 245-254.
- 94. Community Pharmacy Medicines Management Project Evaluation Team (2007) The MEDMAN study: a randomized controlled trial of community pharmacy-led medicines management for patients with coronary heart disease. *Family Practice* 24(2) 189-200.
- 95. Scott A., Tinelli M., Bond C., Community Pharmacy Medicines Management Evaluation Team. (2007) Costs of a community pharmacist-led medicines management service for patients with coronary heart disease in England: healthcare system and patient perspectives. *Pharmacoeconomics*25(5); 397-411.
- 96. National Institute for Health & Clinical Excellence (2008) Reducing the rate of premature deaths from cardiovascular disease and other smoking-related diseases: finding and supporting those most at risk and improving access to services'. London: NICE. https://www.nice.org.uk/guidance/ph15
- 97. McNaughton R.J., Oswald N.T., Shucksmith J.S., Heywood P.J., Watson P.S. (2011) Making a success of providing NHS Health Checks in community pharmacies across the Tees Valley: a qualitative study. *BMC Health Services Research*, 11(222); 1472-6963
- 98. Kassam R., Meneilly G.S. (2007) Role of the pharmacist on a multidisciplinary diabetes team. *Canadian Journal of Diabetes* 31(3); 215-222.
- 99. Brooks A., Rihani R.S., Derus C.L. (2007) Pharmacist membership in a medical group's diabetes health management program [corrected]. American *Journal of Health-System Pharmacy* 64(6); 617-621. [published erratum appears in AM J HEALTH SYST PHARM 2007;64(8):803]
- 100. Anaya J.P., Rivera J.O., Lawson K., Garcia J., Luna J. Jr., Ortiz M. (2008) Evaluation of pharmacist-managed diabetes mellitus under a collaborative drug therapy agreement. *American Journal of Health-System Pharmacy* 65(19); 1841-1845.
- 101. Krass I., Taylor S.J., McInman A.D., Armour C.L. (2006) The pharmacist's role in continuity of care in type 2 diabetes: an evaluation of a model. *Journal of Pharmacy Technology* 22(1); 3-8.
- 102. Scott D.M., Boyd S.T., Stephan M., Augustine S.C., Reardon T.P. (2006) Outcomes of pharmacist-managed diabetes care services in a community health center. *American Journal of Health-System*; 63(21); 2116-2122.
- 103. Paulós C.P., Nygren C.E.A., Celedón C., Cárcamo C.A. (2005) Impact of a pharmaceutical care program in a community pharmacy on patients with dyslipidemia. *Annals of Pharmacotherapy* 39(5); 939-943.
- 104. Planas L.G., Crosby K.M., Farmer K.C., Harrison D.L. (2012) Evaluation of a diabetes management program using selected HEDIS measures. *Journal of the American Pharmacists Association: JAPhA*52(6); 130-8
- 105. Choe H.M., Mitrovich S., Dubay D., Hayward R.A., Krein S.L., Vijan S. (2005) Proactive case management of high-risk patients with type 2 diabetes mellitus by a clinical pharmacist: a randomized controlled trial. *American Journal of Managed Care* 11(4); 253-260.
- 106. Mehuys E., Van Bortel L., De Bolle L., Van Tongelen I., Annemans L., Remon J.P., Giri M. (2011) Effectiveness of a community pharmacist intervention in diabetes care: a randomized controlled trial. *Journal of Clinical Pharmacy & Therapeutics* 36(5); 602-13

- 107. Mitchell B., Armour C., Lee M., Song Y.J., Stewart K., Peterson G., Hughes J., Smith L., Krass I. (2011) Diabetes Medication Assistance Service: the pharmacist's role in supporting patient self-management of type 2 diabetes (T2DM) in Australia. *Patient Education & Counseling*, 83(3); 288-94
- 108. Ali M., Schifano F., Robinson P., Phillips G., Doherty L., Melnick P., Laming L., Sinclair A., Dhillon S. (2012) Impact of community pharmacy diabetes monitoring and education programme on diabetes management: a randomized controlled study. *Diabetic Medicine*, 29(9); 326-33
- 109. Dobesh P.P. (2006) Managing hypertension in patients with type 2 diabetes mellitus. *American Journal of Health-System Pharmacy* 63(12); 1140-1149.
- 110. Hersberger K.E., Botomino A., Mancini M., Bruppacher R. (2006) Sequential screening for diabetes Evaluation of a campaign in Swiss community pharmacies *Pharmacy World and Science*: 28(3); 171-179.
- 111. Krass I., Taylor S.J., McInman A.D., Armour C.L. (2006) The pharmacist's role in continuity of care in type 2 diabetes: an evaluation of a model. *Journal of Pharmacy Technology*, 22(1); 3-8.
- 112. Veg A., Rosenqvist U., Sarkadi A. (2006) Self-management profiles and metabolic outcomes in type 2 Diabetes. *Journal of Advanced Nursing* 56(1); 44-54.
- 113. Kaczorowski J, Chambers LW, Karwalajtys T, Dolovich L, Farrell B, McDonough B, Sebaldt R, Levitt C, Hogg W, Thabane L, Tu K, Goeree R, Paterson JM, Shubair M, Gierman T, Sullivan S, Carter M. (2008) Cardiovascular Health Awareness Program (CHAP): a community cluster-randomised trial among elderly Canadians. *Preventative Medicine* 46(6); 537-44.
- 114. Anderson C, Blenkinsopp A, Armstrong M. (2004) Evidence relating to community pharmacy involvement in health development: A critical review of the literature 1990-2001.RPSGB /PHLink.
- 115. Pearce S, Evans A, Phelps C, Matthews M, Hughes G, Lewis I (2016) The case for targeting community pharmacy-led health improvement: Findings from a skin cancer campaign in Wales *International Journal of Pharmacy Practice*; 24 (5); p. 333-340
- 116. Newman J., Pandya A. and Wood N. (2010) Promoting Cancer Awareness and Early Detection Within Community Pharmacies Essex Cancer Network and Essex LPC
- 117. Department of Health (2005) Choosing Health through pharmacy a programme for pharmaceutical public health 2005–2015.
- https://webarchive.nationalarchives.gov.uk/ukgwa/20130107105354/http://www.dh.gov.uk/prod_consum_dh/groups/dh_digitalassets/@dh/@en/documents/digitalasset/dh_4107496.pdf
- 118. Pharmaceutical Services Negotiating Committee, National Pharmaceutical Association, Royal Pharmaceutical Society of Great Britain and Pharmacy HealthLink (2005) *Public Health: a practical guide for community pharmacists.*
- https://psnc.org.uk/wp-content/uploads/2013/08/Public_Health_guide.pdf
- 119. Engova (2000).Community pharmacists as contributors to care of people with mental health problems *Pharmacy Journal* 265(supplemental): R7.
- 120. Harris (2001). Compliance, concordance and the revolving door of care: caring for elderly peoplewith mental health problems. *International Journal of Pharmacy Practice* 9(supplemental): R67.
- 121. Ewan (2001). Evaluation of mental health care interventions made by 3 community pharmacists. *International Journal of Pharmacy Practice* 9; 225.
- 122. Knox K, Fejzic J, Mey A, L Fowler JL, Kelly F, McConnell D, Hattingh L, Wheeler AJ (2013) Mental health consumer and caregiver perceptions of stigma in Australian community pharmacies *International Journal of Social Psychiatry*; 60(6), p. 533 543
- 123 Pawluk SA and Zolezzi M (2017) Healthcare professionals' perspectives on a mental health educational campaign for the public *Health Education Journal* Online First 24 March 2017. https://www.researchgate.net/publication/315629630_Healthcare_professionals'_perspectives_on_a_mental_health_educational_campaign_for_the_public
- 124. Murphy A, Szumilas M, Rowe D, Landry K, Martin-Misener R, Kutcher S, Gardner D (2014) Pharmacy students' experiences in provision of community pharmacy mental health services *Canadian Pharmacists Journal / Revue des Pharmaciens du Canada*: 147(1): p. 55-65
- 125. Scahill S, Fowler JL, Hattingh HL, Kelly F, Wheeler AJ (2015) Mapping the terrain: A conceptual schema for a mental health medication support service in community pharmacy_SAGE Open Medicine, vol. 3, First Published September 30, 2015.
- 126 Department of Health 2001, National Service Framework for Older People. https://www.gov.uk/government/publications/quality-standards-for-care-services-for-older-people
- 127 Evans M.R. et al (2007) A qualitative study of lay beliefs about influenza immunisation in older people British Journal of General Practice 57; 352–358.
- 128 Telford R. & Rogers A. (2003) What influences elderly peoples' decisions about whether to accept the influenza vaccination? A qualitative study Health Education Research 18(6); 743-753
- 129 Mangtani P. et al (2006) Cross-sectional survey of older peoples views related to influenza vaccine uptake BMC Public Health 6; 249.
- 130. Wood, K., Gibson, F., Radley, A. and Williams, B. (2015), Pharmaceutical care of older people: what do older people want from community pharmacy?. *International Journal of Pharmacy Practice*; 23: 121–130

- 131. Philbert, D., Notenboom, K., Bouvy, M. L. and van Geffen, E. C.G. (2014), Problems experienced by older people when opening medicine packaging. International Journal of Pharmacy Practice, 22: 200-204
- 132. Smith, F., Grijseels, M. S., Ryan, P. and Tobiansky, R. (2015), Assisting people with dementia with their medicines: experiences of family carers. International Journal of Pharmacy Practice, 23: 44-51
- 133. MacLaughlin EJ, MacLaughlin AA, Snella KA, Winston TS, Fike DS, Raehl CR. (2005) Osteoporosis Screening and Education in Community Pharmacies Using a Team Approach. Pharmacotherapy 25(3); 379-3
- 134. MacLaughlin EJ, MacLaughlin AA, Snella KA, Winston TS, Fike DS, Raehl CR. (2005) Osteoporosis Screening and Education in Community Pharmacies Using a Team Approach. Pharmacotherapy 25(3): 379-386.
- 135. Naunton M, Peterson GM, Jones G. (2006) Pharmacist-provided quantitative heel ultrasound screening for rural women at risk of osteoporosis. Annals of Pharmacotherarapy40(1):38-44
- 136. Summers KM, Brock TP. (2005) Impact of Pharmacist-Led Community Bone Mineral Density Screenings. Annals of Pharmacotherapy 39; 243-8.
- 137. NICE (2014) *Managing medicines in care homes https://www.nice.org.uk/Guidance/sc1*138 Rickles NM, Skelton JB, Davis J, Hopson J (2014) Cognitive memory screening and referral programme in community pharmacies in the United States. Int J Clin Pharm (2014) 36:360-367
 - ¹³⁹ Taken from internal document St Helens LA Healthy Balance Strategy (2014-2017).
- ¹⁴⁰ Development and assessment of a pharmacy-based obesity management service Final report. Coventry tPCT (2008).
- http://archive.psnc.org.uk/services_db/docs/73/Final_Report_V3.pdf
- ¹⁴¹ Morrison D, McLoone P*, Brosnahan N, McCombie L, Smith A, Gordon J (2013) A community pharmacy weight management programme: an evaluation of effectiveness BMC Public Health 2013, 13:282 ¹⁴² Bowhill J, Bowhill S, Evans D, Holden M, Nazar Z, Portlock J. An interim report on the outcomes from the
 - Portsmouth Health Living Pharmacy initiative. NHS Portsmouth (2010)
- ¹⁴³ Vohra S (2010) Evaluation of NHS central Lancashire's pilot pharmacy weight management service. University of Central Lancashire.
- https://www.yumpu.com/en/document/read/46815170/evaluation-of-nhs-central-lancashires-pilot-pharmacyweight-

St Helens People's Board

Members

St Helens Borough Council
NHS Cheshire and Merseyside
Halton and St Helens Voluntary and Community Action
Healthwatch St Helens
NHS England
Merseyside Police
Merseyside Fire and Rescue Service
National Probation Service

Torus

St Helens and Knowsley Teaching Hospitals NHS Trust Mersey Care NHS Foundation Trust Wirral Community Health and Care NHS Foundation Trust

St Helens Job Centre St Helens Chamber

Geoffrey Appleton: Chair of the St Helens Integrated Care Partnership (ICP) Board

Dr Hilary Flett: St Helens Place Partnership Board Helen Fitzgerald: Deafness Resource Centre

Justin Hill: Chief Executive YMCA St Helens; Chair of the Inequalities Commission

#STHELENSTOGETHER

